

CONSOLIDATED COMMISSION ON UTILITIES

Guam Power Authority | Guam Waterworks Authority P.O. Box 2977 Hagatna, Guam 96932 | (671) 648-3002 | guamccu.org

Regular Board Meeting CCU Conference Room, Gloria B. Nelson Public Service Building 5:30 p.m., January 28, 2020

AGENDA

1	CALL	TΩ	ORDER
Ι.	CALL	ıv	ONDEN

2. APPROVAL OF MINUTES

3. COMMUNICATIONS

- 3.1 Public Comments (2 min. per person)
- 4. GWA
 - 4.1 GM Report
 - 4.2 Financials
 - 4.3 Resolution 10-FY2020 Construction Contract for the Tank Repair and Bypass Project
 - 4.4 Resolution 11-FY2020 Construction Contract for the Pressure Zone Realignment Construction Phase I
 Project
 - 4.5 Resolution 12-FY2020 Change Order No. 1 for the Pressure Zone Realignment and Tank Repair/Replacement Design Project
 - 4.6 Resolution 13-FY2020 Re Modernization of the Guam Waterworks Authority Enterprise Resource Planning System
 - 4.7 Resolution 14-FY2020 Re Fund Increase to the Construction Management Contract for the Route 4
 Relief Sewerline Rehabilitation and Replacement Project
 - 4.8 Resolution 15-FY2020 Issuance and Sale of Guam Waterworks Authority Water and Wastewater System Revenue Bonds, Approving Forms of Related Documents, Agreements and Actions, and Authorizing the Execution and Delivery
- 5. GPA
 - 5.1 GM Report
 - 5.2 Financials
 - 5.3 Resolution 2020-01 NEM Policy Requiring Installation of ESS for New NEM Solar PV & Wind Turbine Customers
 - 5.4 Resolution 2020-02 Procurement of a Contractor for the Bulk Supply of Diesel Fuel Oil No.2 for Power Generating Plants
 - 5.5 Resolution 2020-03 Extension of the Existing Contract for the Mgmt., Operations and Maint. of the Fuel Bulk Storage Facility with IP&E
 - 5.6 Resolution 2020-04 Recognizing & Congratulating GPA's Recent Professional Engineers
- 6. OTHER DISCUSSION
 - 6.1 CCU Rules Committee Update
 - 6.2 Management Pay Issues
- 7. ANNOUNCEMENTS
 - 7.1 Next CCU Meetings: GWA WS Feb 18; GPA WS Feb 20; CCU Mtg Feb25
- 8. EXECUTIVE SESSION
 - 8.1 GWA Litigation Matters
 - 8.2 GPA Litigation Matter

9. ADJOURNMENT



CONSOLIDATED COMMISSION ON UTILITIES

Guam Power Authority | Guam Waterworks Authority P.O. Box 2977 Hagatna, Guam 96932 | (671) 648-3002 | guamccu.org

Regular Board Meeting GUAM WATERWORKS AUTHORITY CCU Conference Room, Gloria B. Nelson Public Service Building 5:30 p.m., August 27, 2019

MINUTES

1. CALL TO ORDER

The CCU Chairman called the CCU regular monthly meeting for Guam Waterworks Authority for August 27, 2019 to order at 5:38 p.m. He said all five (5) Commissioners were present for a quorum. Others in attendance include:

Commissioners:

Joseph T. Duenas CCU Chairman
Francis E. Santos CCU Vice Chairman
Michael T. Limtiaco CCU Secretary
Judith P. Guthertz CCU Treasurer
Simon A. Sanchez Commissioner

Executive Mgmt.:

Miguel Bordallo GM / GWA GM / GPA John Benavente Melinda Mafnas AGMO / GPA AGMET / GPA John Cruz Tricee Limtiaco AGMA / GPA Chris Budasi AGMA / GWA CFO / GPA John Kim Gilda Mafnas CFO (A) / GWA **Kelly Clark** Legal Counsel / GWA **Graham Botha** Legal Counsel / GPA

Management & Staff:

Karen Grape GWA

Vangie Lujan Compliance & Safety / GWA
Heidi Ballendorf Communications / GWA
Zina Pangelinan-Charfaurros Personnel Administrator / GWA

Jason Tudela GWA Dave Fletcher GWA

Ron Topasna O&M Mgr., Water Treatment / GWA
Joyce Sayama Mgmt. Analyst / GPA Ex.Office
Ann Borja-Gallarde Mgmt. Analyst / GWA Ex.Office

Lou Sablan Board Secretary / CCU

Guest:

Kurt Bilz B&C

Ann Marie Muna; AM Insurance

2. APPROVAL OF MINUTES

The Minutes of June 5, 2019 and July 23, 2019 were presented for approval.

Comm. Guthertz motioned to approve the Minutes subject to verification and written correction, second by Comm. Santos. There was no further discussion or objection and the motion passed.

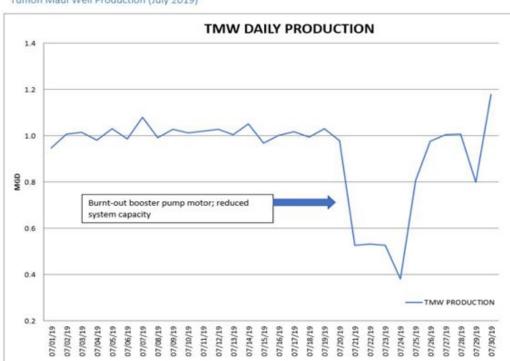
3. COMMUNICATIONS

3.1 <u>Public Comments</u> - None

4. GWA

- 4.1 New Business
- 4.1.1 GM Report

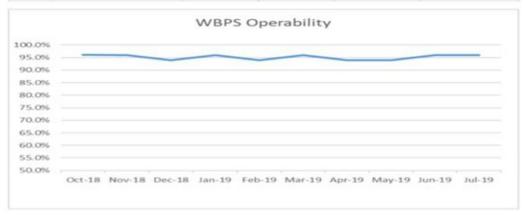
GM Miguel provided his usual General Manager's Report.



Tumon Maui Well Production (July 2019)

Distribution (July 2019)

Month	ly Distribution	n Summai	ry - July 2019	,
Water Booster Pump	Stations			
District	No. of Stations	Total Pumps	Pumps Operating	% Operational
Northern	11	20	18	90.0%
Central	7	15	15	100.0%
Southern	7	15	15	100.0%
	25	50	48	96.0%



Wastewater Collections (July 2019)

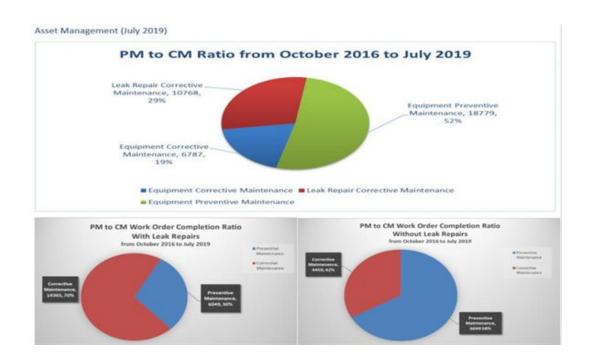




Wastewater Collections - Cleaning/Jetting (July 2019)







Operational Issues

Production & Distribution

- . Issues with Yigo production were resolved end of June and reservoir level improvements seen in early July. No major production issues.
- · Continuing with increased security monitoring after hours due to attempted wire thefts
- · Ugum WTP:
 - o Membrane changeouts on-going
 - o CIP in planning stages

Wastewater Collection & Treatment

- · Pump stations
 - o Route 1 pump stations and bypasses continue to be an on-going challenge
 - o Asan by-pass pumps were changed out in early July to larger pumps; GPA assisted with change to 3-phase service
 - o Piti pump station being operated manually to manage flows and in coordination with contractor's work in Asan
 - o WW Hills pump station required warranty repairs on two of three pumps; repairs completed.
- · Collection System:
 - o Piti Sewer / Storm Water Interconnection
 - o DPW, GEPA and GWA Working to resolve interconnection which has resulted in impacts to private property
 - o Wet-weather complicating efforts to maintain flows
 - Piti pump station manual operation and bypass pumping also make this issue challenging
- NDWWTP
 - o Oil & Grease discharged into plant from neighboring lot (CoreTech)
 - o Temporarily impacted treatment process at the plant
 - Investigation by GWA staff with cooperation from CoreTech identified their on-site lift station as source of oil & grease
- Hagatna WWTP
 - o Corrective maintenance on process equipment is on-going (mixers, aerators and gates for effluent pumps)
 - Working to get resolved before any major storm events
- · EPA Inspections: inspections were conducted at
 - o Several pump stations,
 - o Umatac-Merizo WWTP

OF TEST FACILITY PERSONNEL TESTING METERS:

TOTAL:

o Agat-Santa Rita WWTP: inspector commented that WWTP was best he has seen anywhere in U.S.

COMPLETED FIELD ACTIVITY JAN 2017 THRU JULY 2019 (POSTED IN CIS)	2017	2018	Jan-19	Feb-19	Mar-19	Apr-19	May-19	Jun-19	Jul-19	TOTAL:	ACTIVITIES (IN PROCESS TO BE POSTED IN CIS
GWA - Test Meter	5206	12191	1330	759	717	1317	664	703	326	23213	203
GWA - Meter Exchange	6487	13353	158	140	444	1583	1212	922	862	25161	5
TOTAL:	11693	25544	1488	899	1161	2900	1876	1625	1188	48374	208
F OF METERS TESTED AS PER METER TEST FACILITY REPORTS:	6079	12259	937	730	518	1231	1135	621	643	24153	
# OF FIELD CREW PERFORMING CHANGE OUTS:	19.4	16.1	1	1	10	8	7	7	7	1	
III OF ADMIN STAFF TO CREATE AND POST RELD ACTIVITIES IN CIS	30	6.3	0	0	4	9	6	6	7	1	
# OF SUPPLYSTAFF TO ISSUE MATERIALS AND PRODUMM NEW METERS:	2	2	0	0	2	2	2	2	1		

Stock #	Size	Meter Description	New Meters	Passed Field Meters	ммр	Meters Available	Meters at MTF	Total
60484	3/4"	METER, Badger AMR 5/8" X 3/4" RCDL Model M25 Disc Meter	37	0	0	37	18	55
74131	3/4*	METER, Badger AMR 5/8" x 3/4" * "WARRANTY" * RCDL Model M25	0	0		0	0	0
65293	3/4*	METER Badger 5/8"x3/4" NSF61-G RCDL M25LL Disc Meter Integral	52	2	0	54	0	54
74131	3/4*	METER, Badger AMR 5/8" x 3/4" RCDL Model M25 *** RM***	0			0	13	13
100000000000000000000000000000000000000								

Backbilling through July 31, 2019

Guam Waterworks Authority

Collections Report* on Accounts Backbilled thru July 31, 2019

For fiscal years 2015, 2016, 2017 and 2019 (Jul 31)

						Meter Cha	nge	out Perio	xd			Net.	
n	2016		n	/201	17	FY	2018		FY2019			TOTAL	
No. of Accounts	An	nount	No. of Accounts	,	Lmount	No. of Accounts	A	mount	No. of Accounts	A	nount	No. of Accounts	Amount
17	5	882	0	\$	58	0	\$		0	5		17	\$ 882
0	5		535	5	396,667	2	5	578	0	5		537	\$ 397,245
0	\$	*	1,335	\$	732,446	39	5	9,664	0	\$	40	1,374	5 742,109
0	5		492	5	226,547	3,663	51	721,944	3,183	57	47,367	7,338	\$2,695,857
17	5	882	2,362	51	,355,659	3,704	51	732,186	3,183	57	47,367	9,266	\$3,836,094

FY2016 FY2017 FY2018 FY2019 Total Billed

FY2015

						A	ccount State	15							
	1	otal Collected	17	Current - Not Yet Due			Total Adjusted			Total Uno	collected (Ac	tive)	Total U	Incollecter	5
	No. of Accounts	Amount	%	No. of Accounts	Amount	%	No. of Accounts	Amount	%	No. of Accounts	Amount	%	No. of Accounts	Amount	%
FY2015									Г						Г
FY2016	17	\$ 882	100%												ш
FY2017	486	310,431	78%	0			14	16,257	4%	16	50,244	13%	22	20,517	5%
FY2018	1,262	576,876	78%	0	*		41	50,543	7%	28	79,318	11%	43	35,373	5%
FY2019	6,346	1,380,171	51%	355	773,351	29%	69	61,273	2%	435	410,390	15%	134	70,745	3%
Total Collected	8,111	\$2,268,360		355	\$773,351		124	\$128,074		479	\$ 539,952		199	\$126,635	8.00

* Collections thry August 14, 2019

One Guam Update

- Santa Rosa Tank
 - No update on AAFB response to request for data substantiating operational improvements.
 - o GWA to proceed with Santa Rosa Tank project with intertie up to AF property no delay to the GWA project
- GAC Changeout
 - o Scheduled after completion of GIAA; should be completed in August
- Navy Water Billing
 - o Change in DoD funding: eliminated 'working capital fund' for FY20 to 'General Fund'
 - o No more annual stabilized commodity rates
 - o Funding must be received in advance of service; on quarterly basis for recurring products/services

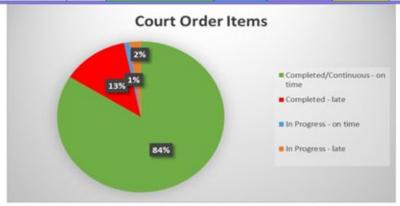
UTILITIES	FY19 Rate	FY20 WCF 1	FY20 GF ²	FY20 WCF to GF Delta
Electricity (\$/MWH)	\$203.53	\$317.61	\$397.52	\$79.91
Potable Water (\$/KGAL)	\$10.18	\$10.66	\$9.13	(\$1.53)
Steam (\$/MBTU)	\$82.40	\$117.37	\$158.51	\$41,14
Sewage NBG (\$/KGAL)	\$18.09	\$22.75	\$33.57	\$10.82
Sewage AAFB (\$/KGAL)	\$18.09	\$22.75	\$21.19	(\$1.56)
Demin/Pure Water (\$/GAL)	\$0.47		\$0.38	

\$3.01/kgal GWA lifeline cost \$10.73/kgal above 5k

- PUC Rate Case Intervention
 - o Navy Consultant engaged to review the matter
 - o GWA provided presentation on August 22nd
 - o Still waiting on Navy's decision

Court Order

	Items	On-time Items Completed/Continuous	Items Delayed	Completed Late	Items on Schedule	Performance %
Court order total	93	78	2	12	1	97.8%



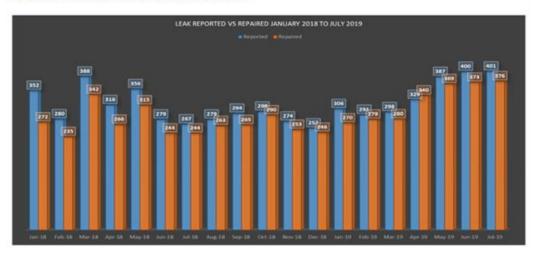
Status Information

- · 2 items delayed
 - Water Reservoir Repair. Replacement or Relocation program, CO II C 29(b)(6)(i) (10 additional tanks by 7th CO anniversary). (Affects final date of the Court Order.)
 - Umatac-Merizo Wastewater Treatment Plant July/August 2019
- Final Date to complete all Court Order items may be delayed past December 31, 2020. [CO 29(b) has been expanded by 31% beyond the
 original Court Order Requirements [General Coursel is reviewing filling requirements and content].]
- Overflow or Bypass events reported to USEPA:
 - o 08-03-2019, Umatac TP (Bypass) continues
 - o 08-04-2019 Vietnam Veterans Memorial Highway, Barrigada [manhole across from Wendy's] (rain)
 - o (Note: GWA has contracted security services that continue to prevent well-site break-ins.)

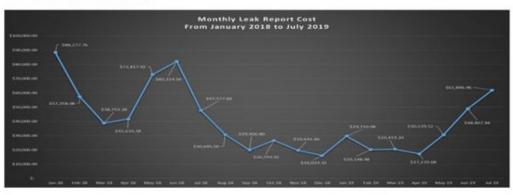
Land Acquisition Summary (as of July 2019)

GWA Facility	Location	Gov. or Private Property	Land Acquisition Status
Tanks	Astumbo	Gov't CLTC	GWA and DLM working together on Land Registration process. Pending Notification o surrounding lot owner information from DLM.
Tanks	Piti	Private	License Agreement for Piti Tank that fall on Dept. of Park Services property currently under DOI review 07/17/19.
Deep Wells	AG-12	Dept. of Agriculture/Manhita Farms	Right of Entry Agreement sent to Dept of AG for signature 05/24/18. 2 nd follow up sent on 09/12/18. 3rd follow up sent on 04/10/19. Retracement Survey Property Map with DLM for review 03/06/19. Retracement Survey Property Map with DLM for final approval 06/05/19.
Booster Pump Station	Agfayan	Private	Authorization Form to perform appraisal and investigative services for L28, B19, T3734, Inarajan signed by CLTC 10/29/2018.
Sewer Pump Stations	2 nd Adjacent Property to Southern Link	Private	Escrow & Title Land Purchase Accepted 06/03/19. Change Order 4 for Parceling Property Survey Map approved 06/26/19.
Asan Springs	Asan	Federal	License Agreement for Asan Springs facility that fall on Dept. of Park Services property currently under DOI review.

Comparison of Leaks Reported vs. Leaks Repaired (July 2019)



Monthly Leak Report Cost (July 2019)



Assumptions

Leak rate = 4 gpm
 Cost per kgal = \$4.00

There was discussion on purchase of Navy Water the CCU was surprised to learn that GWA has 20-30 Navy master meter connections around the island. It was mentioned that they purchase from GWA a total of \$6.4M annually

Relative to the rate case, it was mentioned that November is the current timeframe for Navy's input on the rate case and that this may hamper bond borrowing for this year due to tight timelines

ACTION: CCU wants list of all the Navy Master Meters around the island (Assignee(s): GM/Karen Grape; Due Date: 09/24/2019).

4.1.2 Financials

The Commission reviewed the finances during the work session last week. There was some discussion on collections for GovGuam - CCU told management to stay on top of this issue and collect aggressively.

Discussion on GIAA - AGMA explained status to date on the 193k; credit adjustment will be given \$25k with balance of \$30k; 3rd account 100k in arrears - still in discussion; DPHSS has been settled and a credit was applied. There was suspicion of theft of water but cannot be proven. There is a credit applied to this account and this account has been settled. All gov accounts have been contacted and management is working with then to resolve their arrears

Comm. Guthertz said perhaps the senators are not budgeting / allocating enough funds for the agencies.

4.1.3 Resolution No. 40-FY2019 Relative to Approval of the Contract with JMI-Edison for the Purchase of Splicing Gels and Submersible Cables for Islandwide Deepwell Water Production

If approved, this resolution will authorize the purchase splicing gels and submersible cables of various sizes utilized for pump and motor maintenance activities at the over 100 existing water wells at various locations island wide. The purchases under this authorization will be used to replenish stock levels of these gels and submersible cables at the warehouse to ensure adequate quantities are available at all times to repair production wells and insure consistent and stable water supply. The project is necessary and urgent to maintain critical inventory levels. The materials to be procured under this authorization will be utilized at GWA Deep-well Production Facilities Island-wide.

Ten (10) entities registered for the bid procurement and there was one (1) responsive and responsible bidder who qualified – JMI Edison. Their bid was for three (3) years at an estimated amount of \$754,371.00. The source of funding for this purchase is the FY2019/FY2020 GWA Water Production and Treatment Operations and Maintenance Budget.

Chairman Duenas said that this matter was discussed in depth at GWA's work session and if there were no other questions or discussion, he called for the question.

Comm. Sanchez motioned to approve Resolution 40-FY2019, second by Comm. Santos. There was no further discussion or objection and the motion passed unanimously.

4.1.4 Resolution No. 41-FY2019 Relative to Approval of the Construction Contract for the Santa Rosa, Santa Rita and Sinifa Reservoir Replacement with AIC International Inc.

The project is spread across three different water reservoir sites, including a new booster pump station and various control valve and line upgrades. The reservoirs are listed under the U.S. District Court Order. The following are project locations and general scope of work.

Santa Rosa Reservoir

Base Bid Items 1 to 6:

- A new Santa Rosa Reservoir (1.0 MG) will be constructed adjacent to the existing steel tank. Work will include the new reservoir, new booster pump station, off-site improvements and various site upgrades.
- The existing booster pump station will be demolished and replaced with a new building structure, piping, pump system, instrumentation, controls, and a SCADA system.
- Once the new reservoir has been constructed, the existing steel reservoir will be taken
 offline for inspection. After the API and structural inspection, the steel tank will be either
 repaired or demolished.
- Work will also occur at several off-site locations (6 locations). The work consists of line
 interconnections and installation of new valves. The work is in line with the Pressure Zone
 Realignment plan.

Additive Bid Items 7 and 8:

• The work includes the construction of the Department of Defense inter-tie on GWA and possibly DoD property. Work is separated into two bid items. Additive Bid Item 7 is for work within GWA property, while Additive Bid Item 8 is for work within DoD property.

Additive Bid Item 9:

• The work includes the construction of 4,042 L.F. of 12" waterline on Route No. 1.

Additive Bid Item 10 and 11:

- The work includes the demolition of the existing steel tank and disposal of the oiled sand foundation in accordance with applicable regulations.
- The inclusion of the additive work will be determined after the API and structural inspections have been conducted.

Eighteen (18) bid packets were picked up and three (3) proponents submitted bids. All bid proposals were reviewed and the engineering and construction management team determined that AIC International was the most responsive and responsible bidder and met all the bid requirements. The total cost for the construction is \$26,417,650 and GWA management is

seeking CCU approval to enter into a contract for this amount. He funding source for this project will be from bond, grant, SDC and internally funded CIP funds.

Comm. Sanchez motioned to approve Resolution 41-FY2019, second by Comm. Santos.

In discussion, Comm. Sanchez asked when the tanks will be completed; GM Miguel said they have to wait for the \$40M bond borrowing in order to complete the tank projects which would be determined by the rate case.

On motion the motion, the vote was unanimous and the resolution was approved.

5. ANNOUNCEMENTS

6.1 Next CCU Meetings:

The Chairman announced that the next meeting would be for GPA on August 29th at 5:30 p.m.

In addition, he called for a special meeting at 10 a.m. on Sept. 4th to discuss the request from the Attorney General's request for GWA to join the lawsuit on PFAS because we may have damages as well and GPA's budget review.

6. ADJOURNMENT

There being no other business to bring before the Commission,

Comm. Guthertz motioned to adjourn the meeting; second by comm. Santos. It was unanimous and the meeting adjourned at 6:43 p.m.

\\s\\ Bls	
Attested	
JOSEPH T. DUENAS. Chairman	MICHAEL T. LIMTIACO Secretary



CONSOLIDATED COMMISSION ON UTILITIES

Guam Power Authority | Guam Waterworks Authority P.O. Box 2977 Hagatna, Guam 96932 | (671) 648-3002 | guamccu.org

Special Board Meeting CCU Conference Room, Gloria B. Nelson Public Service Building 10:00 a.m., September 4, 2019

MINUTES

1. CALL TO ORDER

The CCU Chairman called the CCU SPECIAL MEETING to order at 10:07 a.m. He said four (4) Commissioners were present for a quorum. Comm. Guthertz was excused. Others in attendance include:

Commissioners:

Joseph T. Duenas CCU Chairman
Francis E. Santos CCU Vice Chairman
Michael T. Limtiaco CCU Secretary
Simon A. Sanchez Commissioner

Executive Mgmt.:

Miguel Bordallo GM / GWA GM / GPA John Benavente Melinda Mafnas AGMO / GPA John Cruz AGMET / GPA Tricee Limtiaco AGMA / GPA Cora Montellano CFO (A) / GPA **Kelly Clark** Legal Counsel / GWA **Graham Botha** Legal Counsel / GPA

Management & Staff:

Art Perez Communications / GPA

Lorraine Guerrero Budget / GPA
Monica Calvo Budget / GPA
Roman Cruz-Sablan Budget / GPA
Vien Wong IT / GPA

Joyce Sayama Mgmt. Analyst / GPA Ex.Office
Ann Borja-Gallarde Mgmt. Analyst / GWA Ex.Office

Lou Sablan Board Secretary / CCU

2. **COMMUNICATIONS**

2.1 <u>Public Comments</u> – None

The Chairman said he would like to modify the Agenda and begin the meeting with executive session discussion first and then the budget resolution matter. There was no objection and the meeting agenda was modified accordingly.

Comm. Santos motioned to move the meeting to Executive Session; second by Comm. Sanchez.

Executive session was called to order immediately; it was 10:15 a.m. After Executive Session, the meeting recessed for 10 minutes. It was 10:45 a.m.

The Chairman called the meeting back to order at 11:01 a.m., for discussions in regular session beginning with the GPA Budget.

3. GPA

3.1 Resolution 2019-12 Approval of FY2010 Budget

Section 6.11 of the GPA Bond Indenture Agreement requires the Authority to provide a copy of an approved budget to the Bond Trustee prior to the beginning of each fiscal year. The General Manager has carefully reviewed and proposes the budget for Fiscal Year 2020 totaling \$435,250,000 provision for bad debt of \$1,091,000. The GM has reviewed and proposes a Revenue Funded Capital Improvement Project budget totaling \$27,620,571. The Fiscal Year 2020 Budget is based on a Non-Fuel Revenue forecast of \$163,763,000 and miscellaneous revenues of \$2,160,000 and a Fuel Revenue forecast of \$270,418,000 and less \$1,091,000 provision for bad debt for *total revenues of \$435,250,000*. Total Operations and Maintenance budget includes Labor and Retiree's benefit costs of \$48,221,673; Non-Labor cost of \$35,250,324; less Capitalized O&M of \$6,484,303 for total O&M Budget of \$76,987,694; Bad Debt Expense of \$1,091,000, Independent Power Producers costs plus Aggreko of \$27,648,000; Debt Service of \$47,737,000; Production Fuel of \$270,418,000 and revenue Funded Capital Improvement Projects of \$27,620,571. Funds pledged for the Bond Reserves are not included in the overall budget amounts.

The General Manager of the Guam Power Authority has created and thoroughly reviewed the budget for <u>Fiscal Year 2020 totaling \$436,431,000</u>. The CCU Commissioners noted that the budget provides funding of Revenue Funded Capital Improvement Projects totaling \$27,620,571.

GPA CFO John Kim presented the Budget for FY2020.

Proposed 2020 Budget

Pro-Forma Statement of Operations (*000)		Adopted Budget	2019 Projected Budget		2020 Proposed Budget
Revenue					
Sale of Electricity					
Base Revenue	5	165,002	163,103	5	163,763
Fuel Revenue		272,011	243,783		270,418
Miscellaneous		2,020	3,020		2,160
Provision for Bad Debt		(1,098)	(1,098)		(1,091)
Total Revenue		437,935	408,808		435,250
Production Cost					
Production Fuel		272,011	243,783		270,418
IPP Cost	7.5	16,168	16,152		14,953
Total Production Cost		288,179	259,935		285,372
Operating Expenditures		76,865	69,374		76,988
Earnings Before Depreciation & Amortization		72,891	79,499		72,890
Depreciation & Amortization		42,016	37,749		42,518
Earnings from Operations		30,875	41,750		30,372
Non-Operating Revenues (Expense)					
Interest/Other Income (Expense		(22,872)	(24,984))	(24,110
Change in Net Position	5	8,003	5 16,766		6,262

Proposed 2020 Budget (continued)

Operating Expenses Budget - Highlight

High System Reliability

- · Reduce outage due to vegetation
 - · Vegetation Management- \$497k
 - · Village Management Program \$230k
- Provide wider coverage of security \$1.3 million
- Improve Business Risk
 - Fire Alarm/ Gas Suppression Maintenance \$250k
 - · USDA Snake Controls \$219k
- Improve Environmental Concerns
 - · EPA Emission Testing \$200k
 - Used Oil Disposal \$250k
 - Oxidation Catalyst \$200k
 - Batteries & Waste \$100k
- Monotube Refurbishment (T&D) \$100k
- New generation
 - LNG Feasibility Study \$250k

Proposed 2020 Budget (continued)

Operating Expenses Budget - Highlight

Commitment to Workforce

- Train new generation of employees 20 new apprentice \$1.2 million
- Move employees to 20th market percentile \$500k

Superior Customer Service

- Improve process efficiency
 - Process improvement
 - Update SOP and remove unnecessary steps and documents
- One utility GPWA
- Customer Bill Printing Services and newsletters \$375k
- DSM Program \$300k

Optimize the use of Technology

- Data Circuit Lines (PSCC) \$230k
- Robotics Process Automation (RPA) \$87k

Proposed 2020 Budget (continued)

Debt Service Interest & Principal Combined) '000	2018			2019	P	2020 Proposed
2010 Senior Lien	\$	2,000	\$		\$	
2012 Revenue Bond		17,086		31,467		35,232
2014 Revenue Bond		5,083		5,084		5,087
2017 Revenue Bond	_	5,915	_	7,607	_	7,418
	\$	30,084	\$	44,158	\$	47,737

Debt Service Coverage Ratio	2019	2020
	Projected	Proposed
Debt Service Coverage Ratio (Bond Method)	1.90	1.56
Debt Service Coverage Ratio (S&P Method)	1.57	1.37
(Bond DSCR - 1.3)		

Proposed 2020 Budget (continued)

Capital Projects		2018 Adopted	2019 Adopted	2020 Proposed
Carry Over	\$	3,500,000	\$ 6,176,661	\$ 7,686,882
General Plant		13,280,813	13,437,426	13,515,696
Line Extensions		4,270,187	4,451,434	3,840,293
Engineering Projects	_	4,179,000	2,407,924	 2,577,700
	\$	25,230,000	\$ 26,473,445	\$ 27,620,571

Proposed 2020 Budget (continued)

Capital Expenditures Budget - Highlight

High System Reliability

Improve generation reliability

- Cabras 1 & 2 \$5.2 million
 - · Replacement of Burner Front System
 - · Overhaul and Upgrades to Feedwater Heaters and Service Water Coolers
 - Boiler Tube Replacements, Parts, Fire Pumps, etc.
- · Gas CT \$1.2 million
 - · Overhauls and Upgrades at Macheche CT and Dededo CT
- · Diesel Plants \$1.7 million
 - · Continued Overhaul and upgrades
- T&D Substations \$1.1 million
 - · Upgrades of Circuit Breakers

Optimize the use of Technology

- Disaster recovery SCADA - \$1.4 million
- E1 Upgrade \$1.4 million

	Guam Power Authority		
-	FY 20 PROPOSED Revenue Requireme	nt (\$000)	
-	as of August 22,2019	_	
	oforma Income Statement	_	FY2020
2			
	isting Base Rate Revenues	\$	163,763
	el Revenues		270,418
_	iscellaneous Revenues		2,160
	tal Revenues	\$	436,341
7 Ba	d Debt Expense	\$	(1,091
8 Ne	et Operating Revenues	\$	435,250
9			
10 Pr	oduction Fuel		270,418
11 IP	P Costs		11,586
12 Ag	greko Lease Payment		3,368
13			
14 Pr	oduction Non-fuel		23,040
15 Tr	ansmission and Distribution		13,288
16 Ac	lministrative and General		34,727
17 Cu	stomer Accounting		5,933
18 To	tal O&M Expenses		76,988
19 De	epreciation		42,518
20			
21 To	tal Operating Expenses	\$	404,878
22			
23 Ea	rnings From Operations		30,372
24			
25 Ot	her Revenues (Expenses):		
26 In	vestment Income		2,004
27 In	terest expense (ST Debt)		(29)
	terest expense (2010 Senior Lien TE Bond)		-
29 In	terest Expense (Aggreko Lease Payment)		(531)
30 In	terest expense (2012 Revenue Bond)		(16,237
_	terest expense (2014 Revenue Bond)		(3,567
32 In	terest expense (2017 Refunding Bond)		(7,418
33 In	terest expense (IPP's)		-
	UDC		
35 Ot	her Expense/Income		
_	nortization of Issuance Costs		1,667
37			
	et Earnings(Loss) Before Capital Contribution		6,261
	pital Contributions		-,
40	Approximate modification of the control of the cont	_	
	crease (Decrease) in Net Assets	\$	6,261

	Guam Power Authority		
12.35	FY 20 PROPOSED Revenue Requiremen	t (\$000)	
42		1 68	
43	Debt Service Coverage Calculation		
44	Earnings From Operations	\$	30,372
45	Add Interest Income (Net of Const. Fund Interest)	146	1,415
46	Add: Depreciation		42,518
47	Balance Available for Debt Service		74,305
48	IPP Debt Service + Aggreko lease		8,929
49	Balance After IPP Debt Service		65,376
50	Debt Service		
51	Bond Interest Expense		27,222
52	Bond Principal		20,515
53	Total Debt Service		47,737
54			
55	Debt Service Coverage (Bond Method)		1.56
56	Debt Service Coverage (S&P Method)		1.37
57			
58	Internal Cashflow Statement		
59	Total Cash Generated	\$	47,113
60	CIP's-Internally Funded	1 2	(27,621)
61	Principal Payment (2010 Senior Lien TE Bond)	1 2	-
62	Principal Payment (Aggreko Lease Payment)		(8,399)
63	Principal Payment (2012 Revenue Bond)		(18,995)
64	Principal Payment (2014 Revenue Bond)		(1,520)
65	Principal Payment (2017 Refunding Bond)	2	-
66	MEC Recapitalization	9	(3,764)
67	Decrease (Increase) in WC Requirements:		-
68	Materials Inventory		(1,000)
69	Other WC Requirement		1,174
70	Construction Fund Interest Income		(589)
70	Cash carry over- surplus (deficit)		(113)
71	Surplus Fund Shortfall/(Excess)		13,714

There was discussion on CC&B. Comm, Santos said this project is going on 5 years since its inception. He asked about a timeline – when it will be completed. AGMA Limtiaco said that the processes are in place but what she is finding is that there is a lot of preliminary work that needs to get done before the program is fully operational. The AGMA said it requires a lot of cleanup and it affects human processes and it affects not only customer service but IT, finance etc. A lot of work is being done and she said she will detail this in her next report to update ongoing work and the work ahead. Comm. Duenas recommended that when making the report that she ask GWA AGMA Budasi to also be present and do a joint update.

The CCU encouraged GPA and GWA to meet and discuss this issue. GM Benavente said they would plan for an October work session.

ACTION: CC&B combined meeting GPA/GWA to update status of project (Assignee(s): John Benavente, John Kim; Due Date: Oct 2019)

Comm Sanchez asked about LEAC does this budget anticipate any recovery of the \$9-10M for LEAC or does the cash flow for this budget takes no position of whether the LEAC money is recovered. The CFO confirmed that the under-recovery is included in the \$27M proposed budget.

There was discussion on SCADA and the renovation of upper Tumon for remote operations. Comm. Santos was concerned that we continue to budget and spend money out side of our house and that GPA/GWA should be looking at investing in-house.

It was discussed to develop a periodic / ongoing progress report for projects like CC&B, Oracle, E One upgrade and SCADA so that everyone is on the same page and invite the Commission. GM Benavente said perhaps we can begin at the October work session to initiate this progress report and perhaps a schedule / timeline.

Comm. Limtiaco asked about the 20th market percentile matter – it was confirmed that this is being funded by base rates; there is no impact on rates. It was mentioned that the pay for performance is currently at 2-4% for those that are below the 20th market percentile.

Comm. Sanchez asked about the summary of the payroll budget – FY20 asks for \$48.2M how does this compare to the total actual payroll. CFO said that the projections for FY2019 is \$46.3M for 456 FTE's, not including apprentices. The projected overtime for FY19 is \$3.2M due to Saipan; with Saipan netted out the \$1.2-1.4M.

Comm Santos asked management to give the Commission a list of all transfers that was affected in FY2019 soon after the end of the fiscal year.

Comm. Sanchez asked confirmation if the Commission is being asked to approve the budget for FY2020 – everything on page 4, 5 and 6 of the FY20 Budget Presentation Booklet. The CFO confirmed yes.

I was mentioned that relative to transfer authority, the GM is authorized to transfer 10% of the non-labor budget.

Comm. Sanchez motion to approve Resolution 2019-12 relative to FY 2020 budget, second by Comm. Santos.

In discussion Comm. Sanchez said we will be approving the expenditures as detailed on Page 4-5-6 of the FY Budget Presentation Booklet.

Relative to bond reserves, Comm. Sanchez motioned to delete Subsection E, page 2, lines 46-48, second by Comm. Santos. There was no further discussion or objection and the motion passed.

Comm. Sanchez motioned to add verbiage "no more than 10% of" and delete the word "within", second by Comm. Santos. There was - no objection and the motion passed.

Comm. Sanchez motioned to approve increasing the GM's obligating authority to \$1M and add verbiage "which the GM shall advise the Commission of all expenditures authorized in excess of \$1M", second by Comm. Santos. There was no further discussion or objection and the motion passed.

The vote on the main motion with all the amendments; - 4ayes / 1 absent – the motion passed.

The chairman called for a 5-minute recess; it was 12:15

4. ANNOUNCEMENTS

4.1 Next CCU Meetings:

The Chairman announced that the next CCU meeting would be a work session for GWA on Sept. 17; a work session for GPA on Sept. 19 and the regular monthly CCU meeting on Sept. 24.

5. EXECUTIVE SESSION

- 5.1 GWA Litigation / Atty. Kelly Clark: Northern Wastewater Treatment Plant Litigation
- 5.2 GWA Litigation / Atty. Kelly Clark: Litigation Filed by GovGuam for PFAS Damages

After the 5-minute recess the Chairman called the meeting back to open session.

GWA Legal Counsel Clark presented a resolution relative to the GovGuam PFAS damages litigation.

Comm. Sanchez motioned to approve Resolution 42-FY2019 relative to joining the Government of Guam litigation against the manufacturers PFAS chemicals that have entered into the ground water of Guam, second by Comm. Limitaco. The vote was 4 yes / 1 absent.

In discussion Comm. Sanchez said he met with the Attorney General this morning in executive session and he briefed the commission on the perspective litigation being developed. There seems to be an advantage for GWA ratepayers to participate and agree with management that we should adopt this resolution.

6. ADJOURNMENT

There being no other business to bring before the Commission,

Comm. Santos motioned to adjourn the meeting; second by Comm. Sanchez. It was unanimous and the meeting adjourned at 1:43 p.m.

\\s\\ Bls	
Attested	
JOSEPH T. DUENAS, Chairman	MICHAEL T. LIMTIACO Secretary



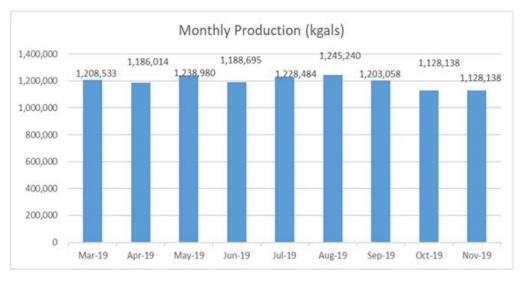
Management Report GWA Work Session, January 21, 2020



Operations Update

Production (November 2019)

Monthly Production	on Summary - Novemb	per 2019			
Deep Wells		36.2 MGD			
Active wells =	97 of 120				
Avg days in operation =	30 days				
Total Production =	1,086,758 Kgals		DW Status as of	11/30/2019	
Springs		0.41 MGD	Active	97	
Avg days in operation =	30 days		Grounded		
Total Production =	12303 Kgals		motor or Pump		
Ugum Surface Water Plant		2.2 MGD	Failure	4	A26-D03-F06-Y05
Avg days in operation =	30 days		Out of		
Total Production =	66,365 Kgals		commission	8	A02-A07-A28-D05-D13-M14-MJ01-MJ05
Tumon Maui Well		0.91 MGD	Temporarily		
Avg days in operation =	30 days		Secured	3	A23-A25-F10
Total Production =	27,315 Kgals		Standby	8	A10-A29-D20-D24-F05-F09-F16-M12
	1,192,741 Kgals	39.8 MGD	TOTAL	120	

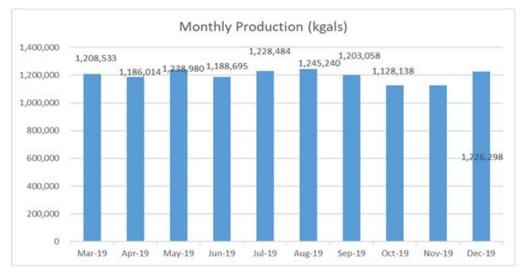


Operations Update

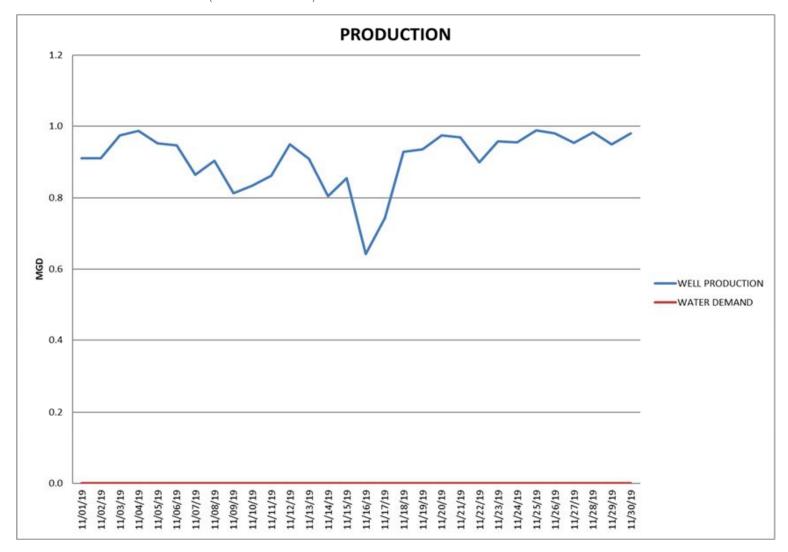
Production (December 2019)

Monthly Product	ion Summary	- Decemb	er 2019	
Deep Wells			35.7	MGD
Active wells =	99	of 120		
Avg days in operation =	31	days		
Total Production =	1,108,046	Kgals		
Springs			0.51	MGD
Avg days in operation =	31	days		
Total Production =	15,953	Kgals		
Ugum Surface Water Plant			2.3	MGD
Avg days in operation =	31	days		
Total Production =	72,019	Kgals		
Tumon Maui Well			0.98	MGD
Avg days in operation =	31	days		
Total Production =	30,280	Kgals		
	1,226,298	Kgals	39.6	MGD

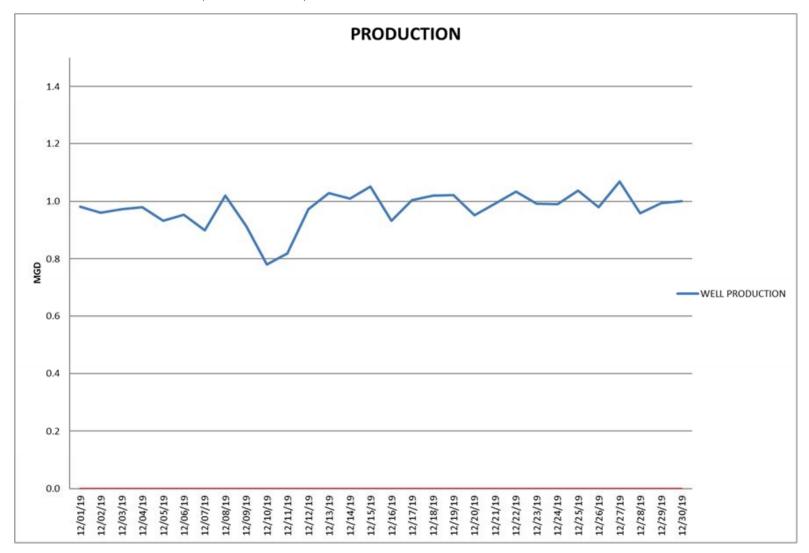
DW Status as of	12/31/2019	
Active	99	
Grounded		
motor or Pump		
Failure	6	A26-D03-D08-D20-F06-M17B
Out of		
commission	8	A02-A07-A28-D05-D13-M14-MJ01-MJ05
Temporarily		
Secured	3	A23-A25-F10
Standby	4	A10-A29-F16-M12
TOTAL	120	



Tumon Maui Well Production (November 2019)

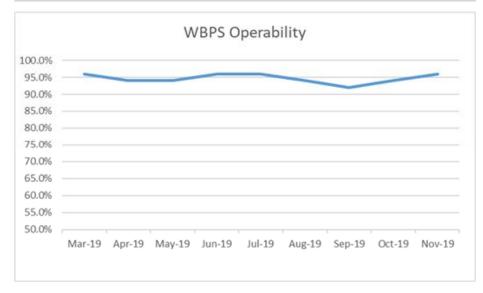


Tumon Maui Well Production (December 2019)



Distribution (November 2019)

	Monthly Distr	ibution Su	mmary - I	November 2	2019						
Water Booster Pump Stations											
	District	No. of	Total	Pumps	%						
	DISTRICT	Stations	Pumps	Operating	Operational						
	Northern	11	20	18	90.0%						
	Central	7	15	15	100.0%						
	Southern	7	15	15	100.0%						
		25	50	48	96.0%						

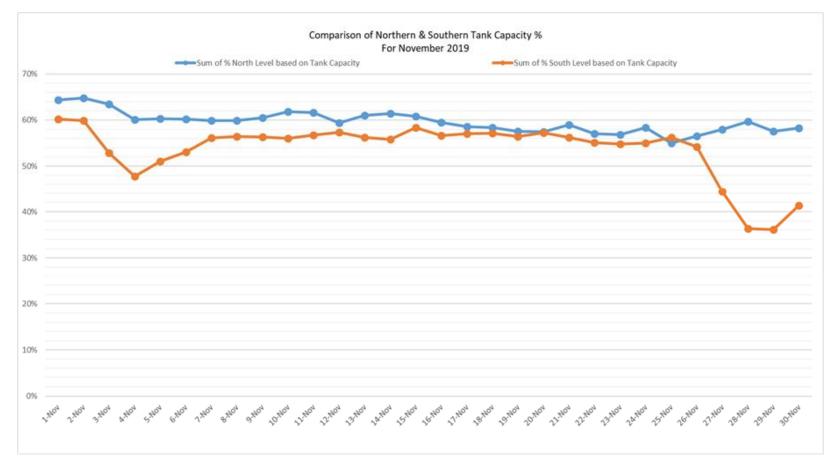


Distribution (December 2019)

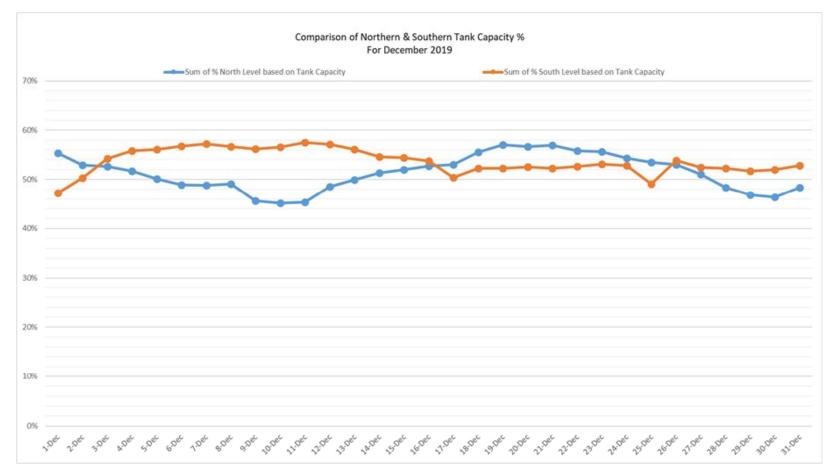
	Monthly Dist	ribution Su	ummary - I	December 2	019							
Wate	Water Booster Pump Stations											
	No. of Total Pumps %											
	District	Stations	ons Pumps Operat		Operational							
	Northern	13	26	25	96.2%							
	Central	7	15	15	100.0%							
	Southern	7	15	15	100.0%							
		27	56	55	98.2%							



Distribution – Tank Levels (November 2019)

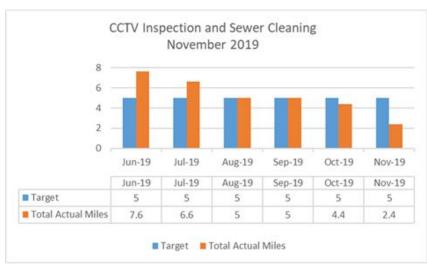


Distribution – Tank Levels (December 2019)



Wastewater Collections (November 2019)

ı	Monthly Co	llections S	Summary -	- November	· 201 9			W	WPS C	perabi	lity		
Wastewa	Wastewater Pump Stations					100.0%							
	District	No. of Stations	Total Pumps	Pumps Operating	% Operational	95.0% 90.0% 85.0% 80.0% 75.0%	-		_			_	
	Northern	22	52	41	78.8%								
	Central	29	63	53	84.1%	65.0%							
	Southern	27	58	44	75.9%	55.0% 50.0%							
		78	173	138	79.8%		May-19	Jun-19	Jul-19	Aug-19	Sep-19	Oct-19	Nov-19



Wastewater Collections (December 2019)

N	onthly Co	llections	2227720		ww	PS O	peral	bility	6					
Wastewa	ter Pump S	Stations				95.0%								
	District	No. of Stations	Total Pumps	Pumps Operating	% Operational	90.0% 85.0% 80.0% 75.0%					_	_		
	Northern	22	52	41	78.8%	65.0%								
	Central	29	63	53	84.1%	60.0% ——— 55.0% ———								
	Southern	27	58	49	84.5%	50.0%	.9	.9	49	.9	49	,9	.9	.9
		78	173	143	82.7%	ADIT	May	Jun 19	Jul-19	JIB'L	SERIE	OCT.	MONT	Decra



Wastewater Collections – Cleaning/Jetting (November 2019)

Anigua



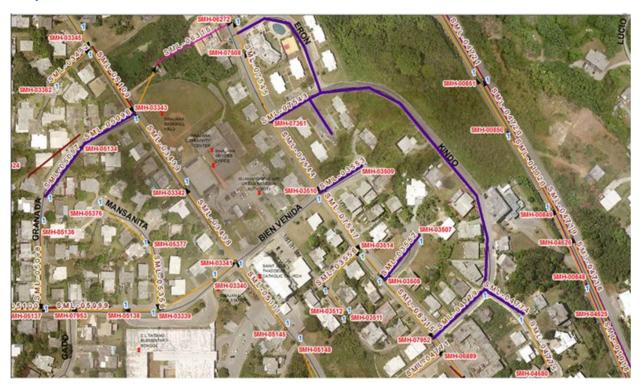
Wastewater Collections –Cleaning/Jetting (November 2019)

Mongmong-Toto-Maite



Wastewater Collections – Cleaning/Jetting (November 2019)

Sinajana



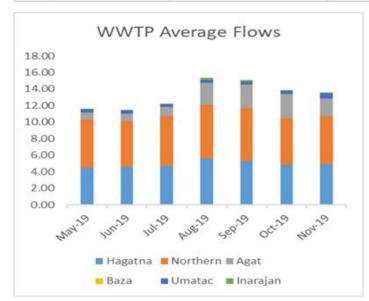
Wastewater Collections – Cleaning/Jetting (December 2019)

Anigua / Agana - Cleaned Line Areas



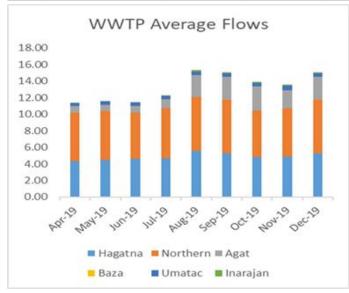
Wastewater Treatment (November 2019)

Monthly Wastewater	Monthly Wastewater Treatment Summary - November 2019										
WW Treatment Plants - Flows											
Facility	Avg. Daily Flows	Sludge (lbs)	Sludge Disp. (\$)								
Hagatna	4.88	471,840	\$ 42,466								
Northern	5.86	803,500	\$ 72,315								
Agat	2.13	112,440	\$ 10,120								
Baza	0										
Umatac	0.59										
Inarajan	0.13										
	13.59	1,387,780	\$ 124,901								



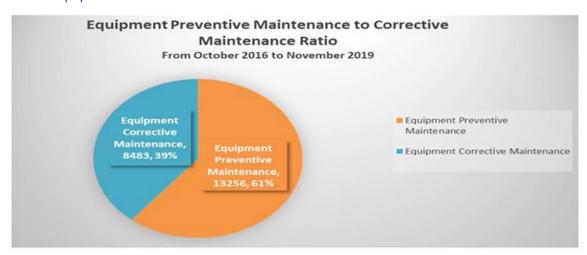
Wastewater Treatment (December 2019)

N	Monthly Wastewater Treatment Summary - December 2019										
WW T	WW Treatment Plants - Flows										
	Facility	Avg. Daily Flows	Sludge (lbs)	Sludge Disp. (\$)							
	Hagatna	5.30	501,020	\$ 45,092							
	Northern	6.41	911,480	\$ 82,033							
	Agat	2.8	86,360	\$ 7,772							
	Baza	0									
	Umatac	0.39									
	Inarajan	0.15									
		15.05	1,498,860	\$ 134,897							



Asset Management (November 2019)

I. Equipment Preventive Maintenance to Corrective Maintenance *Ratio*



II. Equipment Preventive Maintenance to Corrective Maintenance Work Order Completion



Asset Management (November 2019)

III. Corrective Maintenance Work Order *Ratio* for Leak Repairs vs. Equipment Repair

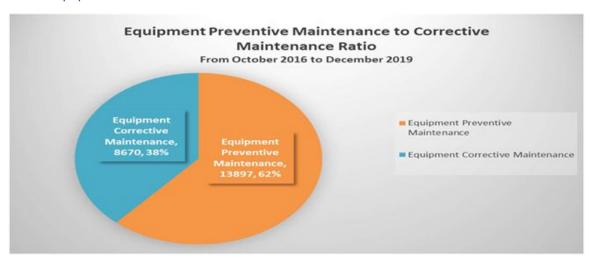


IV. Corrective Maintenance Work Order *Completion* for Leak Repairs vs. Equipment Repair



Asset Management (December 2019)

I. Equipment Preventive Maintenance to Corrective Maintenance *Ratio*



II. Equipment Preventive Maintenance to Corrective Maintenance Work Order Completion



Asset Management (December 2019)

III. Corrective Maintenance Work Order *Ratio* for Leak Repairs vs. Equipment Repair



IV. Corrective Maintenance Work Order *Completion* for Leak Repairs vs. Equipment Repair



Operational Issues

Production & Distribution

- Managed major break in Yigo near Simon Sanchez H.S. on an undocumented main line across school grounds; five (5) wells secured to control flows for repairs; reservoirs were maintained despite problem isolating this unknown line.
- Tropical Storm Kammuri:
 - Ugum was secured during heavy rains;
 - o Power outages affected several pump stations and deep wells; rovers responded throughout the storm to address re-sets.
 - Santa Rosa BPS had generator issues, no water in that area for a short period (5-6 hrs)
- Problems with line breaks on older ACP lines in
 - o Casimiru (Nov)
 - o Tai, Mangilao (Dec)
 - o Pago Bay 2x (Dec)

Wastewater Collection & Treatment

- Tropical Storm Kammuri:
 - o Baza Gardens pump station had power issues during storm, EQ tank filled
 - o Southern ejector stations (no permanent generators) were affected by power outages; no issues reported
 - o FEMA PS had electrical issues; trucks used to control flows
 - o Barrigada SMH SSO (Wendy's) due to heavy rains
- Collection System:
 - o Route 2 project final lateral connections being made
 - Route 1 and Route 4 projects still in progress; traffic impacts are on-going
 - o Route 3 and Route 9 interceptor work is about 56% complete
- Hagatna WWTP
 - o Two clarifiers awaiting parts for repairs; plant operating satisfactorily on one clarifier
- Umatac-Merizo
 - o Project completed, pending minor scope items delayed due to presence of Moorehen
 - Ribbon cutting being held in January
- NDWWTP
 - Major excavation work for clarifiers and ditches on-going
 - o Water supply issues continue until lines in the area are upgraded

Meters from January 2017 through December 2019

COMPLETED FIELD ACTIVITY JAN 2017 THRU DEC 2019 (POSTED IN CIS)	2017	2018	Jan-19	Feb-19	Mar-19	Apr-19	May-19	Jun-19	Jul-19	Aug-19	Sep-19	Oct-19	Nov-19	Dec-19		COMPLETED FIELD ACTIVITIES (IN PROCESS) TO BE POSTED IN CIS
GWA - Meter Exchange	6487	13353	158	140	444	1583	1212	922	862	455	1516	682	1794	1082	30690	242
											,					
# OF METERS TESTED AS PER METER TEST FACILITY REPORTS:	6079	12259	937	730	518	1231	1135	621	643	470	731	1158	619	485	27616	
#OF FIELD CREW PERFORMING CHANGE OUTS (MON THRU FRI):	19.4	16.1	1	1	10	8	7	7	7	7	9	7	7	8		
# OF ADMIN STAFF TO CREATE AND POST FIELD ACTIVITIES IN CI	10	6.3	0	0	4	9	6	6	7	6	6	6	5	5		
TOTAL:	29	22	1	1	14	17	13	13	14	13	15	13	12	13		

REMAINING ACTIVE BADGER LP MODELS TO BE REPLACED AS OF Dec 31 2019:

2716

3/4" BADGER METERS IN STOCK AS OF JAN 13 2020:

Size	Meter Description	New Meters Passed	New Meters Untested	Passed Field Meters	ММР	Meters Available
3/4"	METER, Badger AMR 5/8" X 3/4" RCDL Model M25 Disc Meter	1122	570	76	0	1768
3/4"	METER, Badger AMR 5/8" x 3/4" **WARRANTY** RCDL Model M25	0	0	0	0	0
3/4"	METER,Badger 5/8"x3/4" NSF61-G RCDL M25LL Disc Meter Integral	293	0	7	0	300
3/4"	METER, Badger AMR 5/8" x 3/4" RCDL Model M25 ***RMI***	0	0	0	0	0
3/4"	METER, Badger E-SERIES 5/8"X3/4" ULTRASONIC	975	0	0	0	975

Backbilling through November 2019

Guam Waterworks Authority

Collections Report¹ on Accounts Backbilled thru November 30, 2019

For fiscal years 2015, 2016, 2017, 2018, 2019 and 2020

											Collectio	on Status					
Ad	ccounts Bille	ed		Amounts Collected ¹ Amounts Adjuste				Adjusted		Total U	ncollected (Act	ive)	Total Uncollected (Inactive)				
FY Billed	No. of Accounts		Amount	No. of Accounts	A	mount	%	No. of Accounts	Aı	mount	%	No. of Accounts	Amount	%	No. of Accounts	Amount	%
FY2015																	
FY2016	17	\$	882	17	\$	882	100%	0	\$	-		0	\$ -		0	\$ -	
FY2017	537	\$	397,450	472		322,762	81%	14		20,967	5%	24	29,833	8%	27	23,887	6%
FY2018	1,374	\$	742,109	1,220		574,467	77%	45		59,378	8%	62	68,495	9%	47	39,768	5%
FY2019	8,327	\$	3,064,384	7,430		1,704,218	56%	106		94,740	3%	614	1,170,346	38%	177	95,080	3%
FY2020	176	\$	33,368	40		6,097	18%	0		-	0%	136	27,271	82%			0%
Total	10,431	\$	4,238,194	9,179	\$	2,608,427	62%	165	\$	175,085	4%	836	\$ 1,295,946	31%	251	\$ 158,735	4%

¹ Collections thru December 13, 2019

Backbilling through December 2019

Guam Waterworks Authority

Collections Report¹ on Accounts Backbilled thru December 31, 2019

For fiscal years 2015, 2016, 2017, 2018, 2019 and 2020

								Collecti	on Status					
Ac	counts Bille	Ar	Amounts Collected ¹			Amounts Adjusted			Total Uncollected (Active)			Total Uncollected (Inactive)		
FY Billed	No. of Accounts	Amount	No. of Accounts	Amount	%	No. of Accounts	Amount	%	No. of Accounts	Amount	%	No. of Accounts	Amount	%
FY2015														
FY2016	17	\$ 8	2 17	\$ 882	100%	0	\$ -		0	\$ -		0	\$ -	
FY2017	537	\$ 397,4	60 472	322,762	81%	14	20,967	5%	24	29,833	8%	27	23,887	6%
FY2018	1,374	\$ 742,1	9 1,220	574,467	77%	45	59,378	8%	62	68,495	9%	47	39,768	5%
FY2019	8,327	\$ 3,064,3	7,535	2,416,858	79%	107	95,121	3%	509	385,794	13%	176	166,611	5%
FY2020	575	\$ 159,0	9 212	25,530	16%	6	1,631	1%	350	129,921	82%	7	1,957	0%
Total	10,830	\$ 4,363,8	9,456	\$ 3,340,500	77%	172	\$ 177,098	4%	945	\$ 614,043	14%	257	\$ 232,223	5%

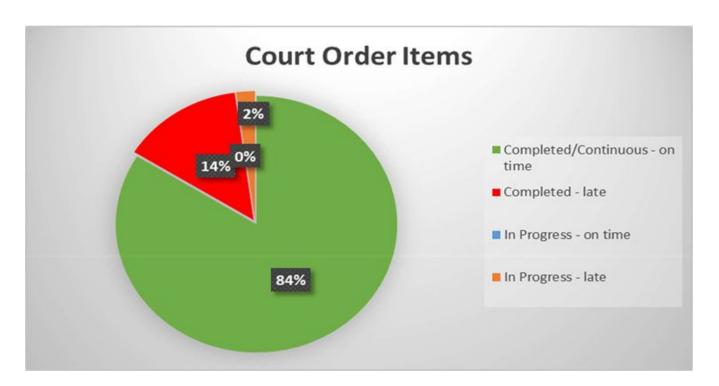
¹ Collections thru January 10, 2020

One Guam Update

- Santa Rosa Tank
 - o No update on AAFB response to request for data substantiating operational improvements.
- OEA Projects
 - o Coordination on-going for remaining Rt 3 / RT 9 Interceptor work, access to South Finegayan areas
 - o Close to resolving issues with two new monitoring wells sites being affected by MILCON projects;
 - Yigo well Issues resolved with regard to access.
 - Marbo well adjustment of well location does not affect clearances for site; Navy assisting with possible protective measure for nearby traffic
- Property Transfers:
 - o BPM-1 Monitoring Well: Property was transferred twice; waiting on Navy determination on course of action
 - o Cabras waterline: pending completion of Navy CIP replacement
 - o Murray Road Sewer Infrastructure: with installation for approval prior to D.C. approval
 - o ACEORP water tunnel: Inspections conducted; process for transfer is underway
 - Marine Cantonment
 - o MOU for Tumon-Maui reserved 210 GPM for Camp Blaz
 - o Navy/Marine Corps considering additional supply; will advise GWA if needed

Court Order

	Items	On-time Items Completed/Continuous	Items Delayed	Completed Late	Items on Schedule	Performance %
Court order total	93	78	2	13	0	97.8%



Court Order

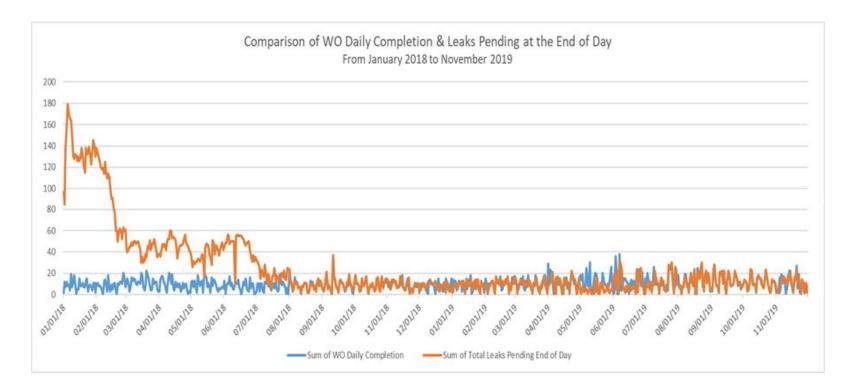
Status Information (for November and December 2019)

- 2 items delayed
 - Water Reservoir Repair. Replacement or Relocation program, CO II C 29(b)(6)(ii)—(all remaining tanks). (Affects final date of the Court Order.)
 - o Umatac-Merizo Wastewater Treatment Plant completed in December; ribbon cutting held in January.
- Final Date to complete all Court Order items may be delayed past December 31, 2020. [CO 29(b) has been expanded by 31% beyond the original Court Order Requirements (General Counsel is reviewing filing requirements and content).]
- Overflow or Bypass events reported to USEPA:
 - 11-07-2019 Mangilao Mayor's office MH overflow; SSO (FOG)
 - 11-21-2019 Tai Mangilao PS Wet Well overflow. (airlocked pump)
 - o 11-25-2019 Pas Street, Tamuning; MH overflow. (FOG)
 - o 11-27-2019 Vietnam Veterans Memorial, (Rt. 10) Barrigada; SSO (Rain)
 - o 11-27-2019 Serenu Ave, Tamuning; SSO (Rain)
 - o 11-27-2019 New Chaot pipeline, Sinajana; SSO. (Rain)
 - 11-27-2019 station-13 Umatac-Merizo Influent Pumps; SSO. (Warranty Issue control malfunction)
 - o 11-27-2019, RR Cruz St. Santa Rita WO# 19-11-1394 Hyundai (Tropical Storm Kammuri)
 - o 11-27-2019, #199 Aga St. Hyundai (Tropical Storm Kammuri.)
 - o 11-27-2019, Chalan Canton Tasi Station PS #17 WO# 19-11-1398 (Tropical Storm Kammuri)
 - 11-27-2019, Chalan Canton Tasi Station by Merizo Church (Tropical Storm Kammuri)
 - o 11-27-2019, Baza Garden Pump Station EQ Tank (Tropical Storm Kammuri) (Warranty Issue).
 - o 11-29-2019, Jesus Lujan St# 19-11-1397 (Tropical Storm Kammuri)
 - 12-02-2019 Pas Street Tamuning MH overflow
 - o 12-14-2019 124 Tun Jesus Crisostomo St, Tamuning SSO FOG
 - o 12-14-2019, Station 12 Force Main Break WO# 19-12-0556 Aged infrastructure

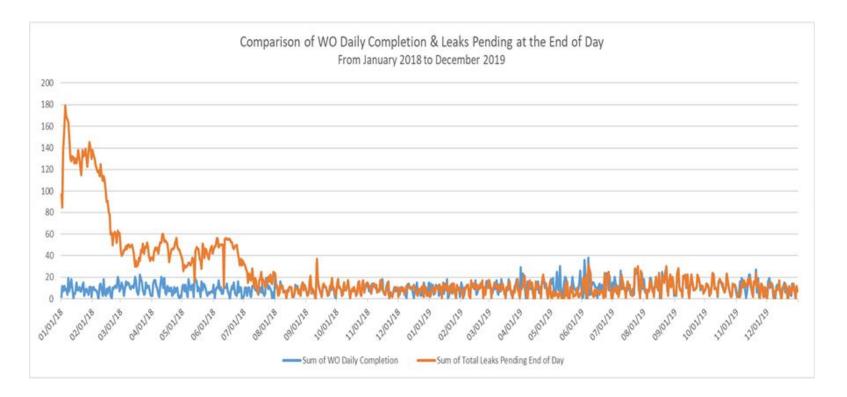
Land Acquisition Summary (as of November/December2019)

GWA Facility	Location	Gov. or Private Property	Land Acquisition Status					
Tanks	Astumbo	Gov't CLTC	Petition of Land Registration package forwarded to Attorney General by DLM 11/04/19.					
	Piti	Private	Pending comments from Federal and GovGuam agencies on Section 106 documents 11/07/19.					
Deep Wells	AG-12	Dept. of Agriculture/Manhita Farms	Right of Entry Agreement sent to Dept of AG for signature 05/24/18. 2 nd follow up sent on 09/12/18. 3rd follow up sent on 04/10/19. Retracement Survey Property Map filed and recorded at DLM 7/10/19.					
Booster Pump Station	Agfayan	Private	TGE working on structural design for pump station area for L28, B19, T3734, Inarajan 11/07/19.					
Asan Springs	Asan	Federal	Pending comments from Federal and GovGuam agencies on Section 106 documents 11/07/19.					

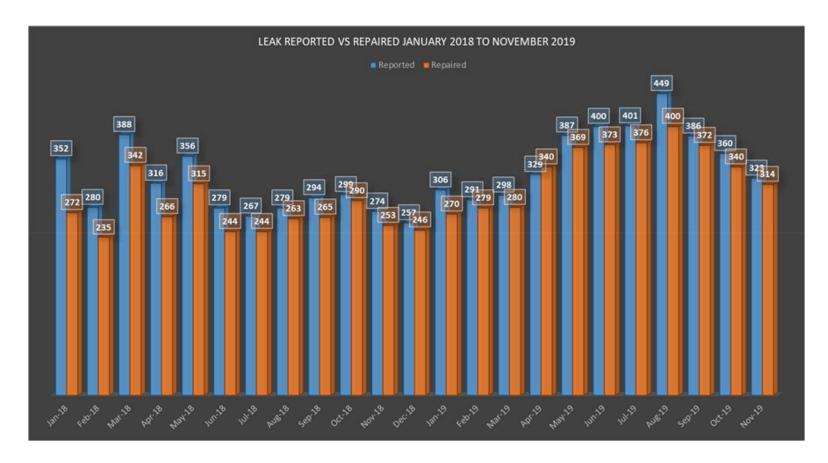
Leak Repair Summary (November 2019)



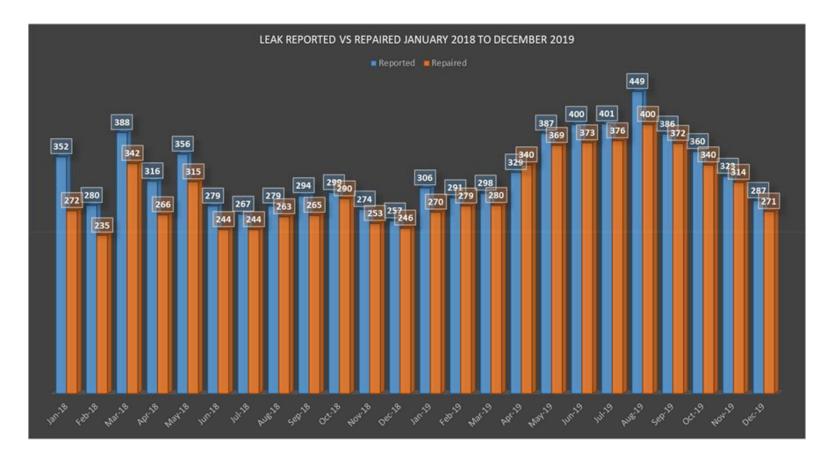
Leak Repair Summary (December 2019)



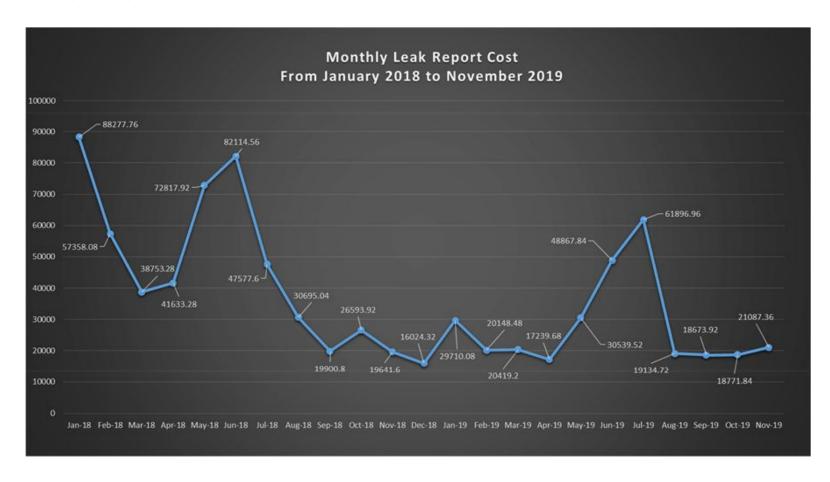
Comparison of Leaks Reported vs. Leaks Repaired (November 2019)



Comparison of Leaks Reported vs. Leaks Repaired (December 2019)



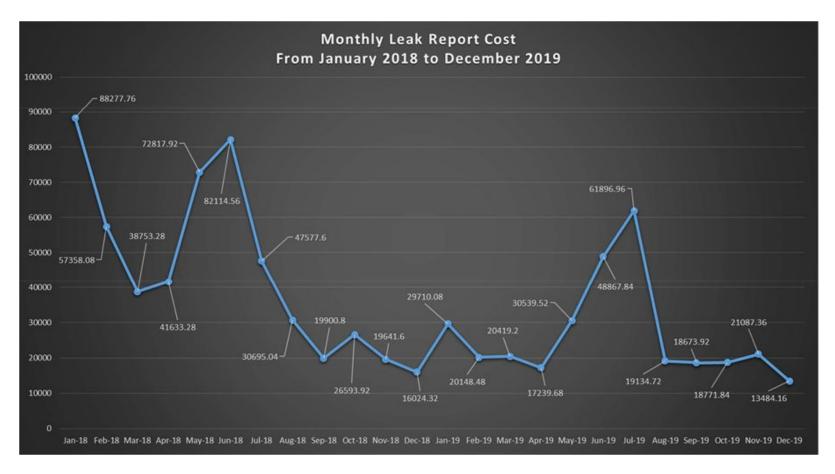
Monthly Leak Report Cost (November 2019)



Assumptions:

- 1. Leak rate = 4 gpm
- 2. Cost per kgal = \$4.00

Monthly Leak Report Cost (December 2019)



Assumptions:

- 1. Leak rate = 4 gpm
- 2. Cost per kgal = \$4.00

GUAM WATERWORKS AUTHORITY DECEMBER 31, 2019 FINANCIAL AND RELATED REPORTS TABLE OF CONTENTS

	SCHEDULES	PAGE
BALANCE SHEET	Α	2
INCOME STATEMENT MTD ACTUALS VS MTD BUDGET	В	3
INCOME STATEMENT MTD ACTUALS FY20 VS FY19	С	4
INCOME STATEMENT YTD ACTUALS VS YTD BUDGET	D	5
INCOME STATEMENT YTD ACTUALS FY20 VS FY19	E	6
SCHEDULE of CASH RESTRICTED/UNRESTRICTED	F	7
AGING REPORT - GOVERNMENT RECEIVABLES	G	8
AGING REPORT - RECEIVABLES BY RATE CLASS	н	9
AGING REPORT - ACCOUNTS PAYABLE	1	10
SYSTEM DEVELOPMENT CHARGES PROJECT STATUS	J	11
WATER DEMAND BY DATE OF ASS EVANAS. EVANAD	V	40

GUAM WATERWORKS AUTHORITY

Balance Sheet December 31, 2019 SCHEDULE A

	Unaudited	Unaudited	Increase
ASSETS AND DEFERRED OUTFLOWS OF RESOURCES	December 31, 2019	September 30, 2019	(Decrease)
Current Assets Cash			
Unrestricted (Schedule F)	5,883,096	4,962,036	921,060
Restricted Funds (Schedule F)	84,481,034	86,491,728	(2,010,694)
Accounts Receivable Trade, Net of Allowance for Doubtful Receivables of \$8,349,313 at Dec 31, 2019 and \$7,789,943 at Sep 30, 2019	15,190,419	14,346,247	844,172
Federal Receivable	1,708,904	3,711,435	(2,002,531)
Other Receivable	1,722,695	1,794,082	(71,386)
Materials & Supplies Inventory, Net of Allowance for Obsolescence	4,000,523	3,897,352	103,171
of \$64,131 at Dec 31, 2019 and \$64,131 at Sep 30, 2019 Total Current Assets	112,986,671	115,202,881	(2,216,208)
Total Current Assets	112,900,071	113,202,001	(2,210,200)
Property, Plant and Equipment			
Utility plant in service			
Water system	382,299,274	381,484,623	814,651
Wastewater system Non-utility property	429,925,836 23,261,242	429,896,579 23,200,625	29,256 60,617
Total property	835,486,352	834,581,827	904,525
Less: Accumulated Depreciation	(327,553,857)	(321,561,403)	(5,992,454)
Land	3,914,815	3,914,815	-
Construction Work in Progress Property, Plant and Equipment, net	114,239,082 626,086,392	100,162,613 617,097,852	14,076,469 8,988,540
r roperty, r lant and Equipment, net	020,000,392	017,037,032	0,900,040
Other noncurrent assets			
Restricted cash (Schedule F)	99,728,298	109,937,511	(10,209,213)
Investments (Schedule F) Other Prepaid Expenses	52,505,823 2,385,711	43,808,664 1,667,816	8,697,159 717,895
Total other noncurrent assets	154,619,832	155,413,991	(794,160)
		, -,	(- , ,
Total Assets	893,692,895	887,714,724	5,978,172
Deferred outflows of resources			
Debt defeasance due to bond refunding	11,769,453	11,976,380	(206,927)
Deferred outflows from pension	4,233,025	4,233,025	-
Deferred outflows from OPEB	9,070,814	9,070,814	
Total Assets and Deferred Outflows of Resources	918,766,187	912,994,943	5,771,245
LIABILITIES, DEFERRED INFLOWS OF RESOURCES AND NET ASSETS			
Current Liabilities			
Current maturities of long-term debt			
Series 2010 Revenue Bond	1,895,000	1,895,000	-
Series 2013 Revenue Bond Series 2014 Refunding Bond	2,695,000 3,760,000	2,695,000 3,760,000	-
Series 2016 Revenue Bond	420,000	420,000	-
Notes Payable	1,490,810	2,319,108	(828,298)
Accounts Payable -Trade	3,131,985	4,121,364	(989,378)
Accrued and Other Liabilities Interest Payable	1,046,123 12,702,594	1,374,650 6,359,303	(328,528) 6,343,291
Accrued Payroll and Employee Benefits	1,161,357	1,685,235	(523,877)
Accrued Annual Leave	1,054,545	1,054,545	- '
Current portion of employee annual leave	584,204	584,204	(5.330.000)
Contractors' Payable	16,316,597	22,094,820	(5,778,223) (125,832)
Customer and Other Deposits Total Current Liabilities	2,223,658 48,481,873	2,349,490 50,712,718	(2,230,845)
		, , -	
Long Term Debt, less current maturities	100 005 000	400 005 000	
Series 2013 Revenue Bond Series 2014 Refunding Bond	169,935,000 65,140,000	169,935,000 65,140,000	-
Series 2016 Revenue Bond	142,890,000	142,890,000	-
Series 2017 Refunding Bond	107,365,000	107,365,000	-
Unamortized Bond Premium/Discount	31,503,681	31,863,590	(359,909)
Net pension liability	45,451,352	45,451,352	-
Net OPEB obligation Employee Annual Leave, Less Current Portion	88,950,661 838,545	88,950,661 838,545	-
Employee Aimail Leave, Less Guitener Graon	000,040	000,040	
Total Liabilities	700,556,112	703,146,866	(2,590,754)
Deferred inflows of resources:			
Deferred inflows from pension	1,870,115	1,870,115	-
Deferred inflows from OPEB	8,741,900	8,741,900	-
Total Liabilities and Deferred Inflows of Resources	711,168,126	713,758,880	(2,590,754)
Net Assets	207,598,061	199,236,062	8,361,999
Total Liabilities, Deferred Inflows of Resources and Net Assets	918,766,187	912,994,943	5,771,244
Total Elabilities, Deletted Illilows of Nesoulles dilu Net Assets	910,700,107	312,334,343	9,771,244 Page 2 of 12

GUAM WATERWORKS AUTHORITY Statement of Operations and Retained Earnings Comparative Budget vs. Actual for the period ending December 31, 2019

SCHEDULE B

	Month to		Variance		
	Budget December-19	Actual (Unaudited) December-19	Favorable / (Unfavorable)		
OPERATING REVENUES					
Water Revenues Wastewater Revenues	5,887,215 3,401,093	5,461,985 3,497,682	(425,230) 96,590		
Legislative Surcharge	304,243	291,329	(12,914)		
Other Revenues	38,254	24,508	(13,746)		
System Development Charge	97,773	41,203	(56,569)		
Total Operating Revenues OPERATING AND MAINTENANCE EXPENSES	9,728,578	9,316,708	(411,870)		
Water Purchases	537,577	531,933	5,644		
Power Purchases	1,381,315	1,432,471	(51,156)		
Total Utility Costs	1,918,892	1,964,404	(45,512)		
Salaries and Wages	1,782,365	1,626,563	155,802		
Pension and Benefits	562,238	529,411	32,827		
Total Salaries and Benefits	2,344,603	2,155,974	188,629		
Capitalized Labor and Benefits	(308,333)	(287,231)	(21,103)		
Net Salaries and Benefits	2,036,269	1,868,743	167,527		
Administrative and General Expenses Sludge removal	440.774	440.005	707		
Chemicals	118,771 210,801	118,005 210,324	767 478		
Materials & Supplies	150,606	149,718	888		
Transportation	48,648	47,127	1,521		
Communications	13,054	10,186	2,868		
Claims Insurance	9,417 79,461	9,052 77,860	365 1,601		
Training & Travel	30,417	26,215	4,202		
Advertising	12,500	3,080	9,420		
Miscellaneous	92,632	85,883	6,749		
Regulatory Expense Bad Debts Provision	64,029 185,148	63,587 184,910	442 238		
Total Administrative and General Expense	1,015,483	985,946	29.537		
Depreciation Expense	1,759,065	2,002,032	(242,967)		
Contractual Expense					
Audit & Computer Maintenance	28,783	28,657	127		
Building rental Equipment rental	38,361 52,980	34,819 52,122	3,542 857		
Legal	512	-	512		
Laboratory	15,862	15,680	182		
Other	248,458	248,122	336		
Total Contractual Expense Retiree Supp. Annuities and health care costs	384,956 249,871	379,399 189,075	5,556 60,796		
Contribution to Government of Guam	51,975	50,334	1,641		
Total Retiree Benefits	301,846	239,409	62,437		
Total Operating Expenses	7,416,512	7,439,933	(23,422)		
Earnings (Loss) from Operations Interest Income - 2010/13/14/16/17 Series Bond	2,312,066 84,943	1,876,774 155,726	(435,292) 70,783		
Interest Income - Other Funds	13,856	40,926	27,070		
Interest Income - SDC	2,072	12,001	9,930		
Interest Expense - 2010/13/14/16/17 Series Bond	(2,387,785)	(2,117,099)	270,686		
Interest Expense - ST BOG Loss on Asset Disposal	(19,762)	(7,123) (42,267)	12,639 (42,267)		
AFUDC	1,157,306	(42,207)	(1,157,306)		
Amortization of Discount, Premium and Issuance Costs	(17,798)	119,970	137,768		
Defeasance due to bond refunding	(16,201)	(68,976)	(52,775)		
Prior Year Adjustment Total non-operating revenues (expenses)	(1,183,369)	(1,906,842)	(723,473)		
Net Income (Loss) before capital contributions	1,128,697	(30,067)	(1,158,764)		
Capital Contributions	.,,	(00,000)	(1,100,101)		
Grants from US Government	5,533,205	6,090,821	557,616		
Grants from GovGuam & Others			-		
Total Capital Contributions Change in Net Assets	5,533,205 6,661,902	6,090,821 6,060,754	557,616 (601,148)		
Onange in Net Assets	0,001,302	0,000,704	(001,140)		
Debt Service Calculation					
Earnings From Operations	2,312,066	1,876,774			
System Development Charge	(97,773)	(41,203)			
Retiree COLA Interest/Investment Income	51,975 13,856	50,334 40,926			
Depreciation	1,759,065	2,002,032			
Balance Available for Debt Service per Section 6.12	4,039,190	3,928,863			
Working Capital Reserve Available for Debt Service	934,811	967,350			
Transfer to Working Capital - Debt Service Reserve	-	-			
Transfer to Working Capital - O&M Reserve Balance Available for Debt Service inclusive of reserves	4,974,001	4,896,212			
Debt Service	.,0.,,001	.,			
Principal	730,833	730,833			
Interest	2,117,099	2,117,099			
Total	2,847,932	2,847,932			
Debt Service Coverage (1.25X) - per Section 6.12 (Indenture)	1.42	1.38			
Debt Service Coverage (1.75X) inclusive of reserves (PUC)	1.75	1.72	Page		

GUAM WATERWORKS AUTHORITY Statement of Operations and Retained Earnings Comparative for the period ending December 31, 2019 and 2018

SCHEDULE C

	mber 31, 2019 and 2018	Dete	Veste
	Month to Actual (Unaudited)	Date Actual (Unaudited)	Variance Increase /
ODEDATING DEVENUES	December-19	December-18	(Decrease)
OPERATING REVENUES Water Revenues	5,461,985	5,665,230	(203,245)
Wastewater Revenues	3,497,682	3,303,889	193,793
Legislative Surcharge	291,329	296,919	(5,590)
Other Revenues	24,508	56,585	(32,078)
System Development Charge Total Operating Revenues	9,316,708	73,793 9,396,417	(32,589) (79,709)
OPERATING AND MAINTENANCE EXPENSES	3,310,700	3,330,417	(13,103)
Water Purchases	531,933	523,155	8,778
Power Purchases	1,432,471	1,345,898	86,573
Total Utility Costs	1,964,404	1,869,054	95,350
Salaries and Wages	1,626,563	1,611,401	15,162
Pension and Benefits	529,411	511,965	17,446
Total Salaries and Benefits	2,155,974	2,123,366	32,607
Capitalized Labor and Benefits Net Salaries and Benefits	(287,231) 1,868,743	(278,501) 1,844,866	(8,730) 23.877
Administrative and General Expenses	1,000,140	1,044,000	20,011
Sludge removal	118,005	111,157	6,847
Chemicals	210,324	204,317	6,007
Materials & Supplies Transportation	149,718 47,127	186,769 65,297	(37,051) (18,170)
Communications	10,186	13,486	(3,301)
Claims	9,052	16,361	(7,309)
Insurance	77,860	76,373	1,488
Training & Travel	26,215	27,631	(1,416)
Advertising Miscellaneous	3,080 85.883	10,336 86,247	(7,256) (364)
Regulatory Expense	63,587	22,383	41,204
Bad Debts Provision	184,910	184,760	150
Total Administrative and General Expense	985,946	1,005,117	(19,171)
Depreciation Expense Contractual Expense	2,002,032	1,764,518	237,513
Audit & Computer Maintenance	28,657	77,990	(49,334)
Building rental	34,819	35,302	(483)
Equipment rental	52,122	117,716	(65,594)
Legal	-	996	(996)
Laboratory Other	15,680 248,122	14,158 249,294	1,522 (1,172)
Total Contractual Expense	379,399	495,457	(116,057)
Retiree Supp. Annuities and health care costs	189,075	238,096	(49,021)
Contribution to Government of Guam	50,334	50,000	334
Total Retiree Benefits Total Operating Expenses	239,409 7,439,933	288,096 7,267,108	(48,687) 172,826
Earnings (Loss) from Operations	1,876,774	2,129,309	(252,535)
Interest Income - 2010/13/14/16/17 Series Bond	155,726	328,695	(172,969)
Interest Income - Other Funds	40,926	69,158	(28,232)
Interest Income - SDC Interest Expense - 2010/13/14/16/17 Series Bond	12,001 (2,117,099)	14,941 (2,132,613)	(2,940) 15,514
Interest Expense - 2010/13/14/10/17 Series Bond	(7,123)	(16,981)	9,858
Loss on Asset Disposal	(42,267)	(224,838)	182,570
AFUDC		942,266	(942,266)
Amortization of Discount, Premium and Issuance Costs	119,970	119,752	217 558
Defeasance due to bond refunding Prior Year Adjustment	(68,976)	(69,534) (60,182)	60,182
Total non-operating revenues (expenses)	(1,906,842)	(1,029,336)	(877,505)
Net Income (Loss) before capital contributions	(30,067)	1,099,973	(1,130,040)
Capital Contributions	0.000.004	4 000 050	4 000 074
Grants from US Government Grants from GovGuam & Others	6,090,821	1,800,850 15,937	4,289,971 (15,937)
Total Capital Contributions	6,090,821	1,816,787	4,274,035
Change in Net Assets	6,060,754	2,916,759	3,143,995
Debt Service Calculation Earnings From Operations	4 070 774	2 420 200	
System Development Charge	1,876,774 (41,203)	2,129,309 (73,793)	
Retiree COLA	50,334	50,000	
Interest/Investment Income	40,926	69,158	
Depreciation	2,002,032	1,764,518	
Balance Available for Debt Service per Section 6.12	3,928,863	3,939,193 963,645	
Working Capital Reserve Available for Debt Service Transfer to Working Capital - Debt Service Reserve	967,350 -	303,043 -	
Transfer to Working Capital - O&M Reserve		<u> </u>	
Balance Available for Debt Service inclusive of reserves	4,896,212	4,902,837	
Debt Service	700.000	470.050	
Principal Interest	730,833 2,117,099	476,250 2,137,785	
Total	2,847,932	2,614,035	
Debt Service Coverage (1.25X) - per Section 6.12 (Indenture)	1.38	1.51	
Debt Service Coverage (1.75X) inclusive of reserves (PUC)	1.72	1.88	

GUAM WATERWORKS AUTHORITY Statement of Operations and Retained Earnings Comparative Budget vs. Actual for the period ending December 31, 2019

SCHEDULE D

	Year to	Variance		
	Budget December-19	Actual (Unaudited) December-19	Favorable / (Unfavorable)	
OPERATING REVENUES				
Water Revenues Wastewater Revenues	17,661,646	17,042,245 10,037,605	(619,400)	
Legislative Surcharge	10,203,278 912,730	886,978	(165,673) (25,752)	
Other Revenues	114,762	95,115	(19,647)	
System Development Charge	293,318	131,141	(162,176)	
Total Operating Revenues OPERATING AND MAINTENANCE EXPENSES	29,185,733	28,193,084	(992,648)	
Water Purchases	1,712,732	1,709,769	2,963	
Power Purchases	4,043,945	4,045,875	(1,929)	
Total Utility Costs	5,756,677	5,755,643	1,033	
Onlarian and Manage	F 0.47 00F	4.074.400	470.000	
Salaries and Wages Pension and Benefits	5,347,095 1,686,713	4,874,196 1,580,806	472,899 105,907	
Total Salaries and Benefits	7,033,808	6,455,002	578,806	
Capitalized Labor and Benefits	(925,000)	(838,663)	(86,337)	
Net Salaries and Benefits	6,108,808	5,616,339	492,469	
Administrative and General Expenses	070.044	050.470	47.44	
Sludge removal Chemicals	376,314 557,404	359,173 545,200	17,141 12,205	
Materials & Supplies	435,817	417,277	18,539	
Transportation	140,943	140,267	675	
Communications	45,162	27,871	17,291	
Claims	25,250	9,052	16,198	
Insurance	238,383	233,806	4,577	
Training & Travel Advertising	91,250 37,500	36,270 5,271	54,980 32,229	
Miscellaneous	277,895	219,300	58,595	
Regulatory Expense	135,087	133,259	1,828	
Bad Debts Provision	562,445	559,297	3,148	
Total Administrative and General Expense	2,923,449	2,686,043	237,406	
Depreciation Expense Contractual Expense	5,277,195	5,999,865	(722,670)	
Audit & Computer Maintenance	126,350	107,638	18,712	
Building rental	115,083	105,422	9,661	
Equipment rental	289,939	288,715	1,224	
Legal	1,536	-	1,536	
Laboratory Other	104,587 640,373	77,053 506,600	27,534 133,773	
Total Contractual Expense	1,277,868	1,085,428	192,440	
Retiree Supp. Annuities and health care costs	749,613	570,065	179,548	
Contribution to Government of Guam	155,925	151,002	4,923	
Total Retiree Benefits	905,538	721,067	184,471	
Total Operating Expenses Earnings (Loss) from Operations	22,249,535 6,936,198	21,864,386 6,328,699	385,149 (607,499)	
Interest Income - 2010/13/14/16/17 Series Bond	254,829	587,509	332,680	
Interest Income - Other Funds	41,569	157,487	115,918	
Interest Income - SDC	6,215	37,447	31,232	
Interest Expense - 2010/13/14/16/17 Series Bond	(7,163,354)	(6,351,297)	812,057	
Interest Expense - ST BOG Loss on Asset Disposal	(59,286)	(18,697) (42,267)	40,589 (42,267)	
AFUDC	3,471,917	(42,207)	(3,471,917)	
Amortization of Discount, Premium and Issuance Costs	(53,394)	359,909	413,303	
Defeasance due to bond refunding	(48,603)	(206,927)	(158,324)	
Prior Year Adjustment	(0.550.407)	(36,592)	(36,592)	
Total non-operating revenues (expenses) Net Income (Loss) before capital contributions	(3,550,107) 3,386,091	(5,513,427) 815,272	(1,963,320) (2,570,819)	
Capital Contributions	0,000,001	010,272	(2,070,010)	
Grants from US Government	16,599,615	7,546,727	(9,052,888)	
Grants from GovGuam & Others		-	<u> </u>	
Total Capital Contributions Change in Net Assets	16,599,615 19,985,706	7,546,727 8,361,999	(9,052,888)	
Change in Net Assets	19,965,706	0,301,999	(11,623,708)	
Debt Service Calculation				
Earnings From Operations	6,936,198	6,328,699		
System Development Charge	(293,318)	(131,141)		
Retiree COLA Interest/Investment Income	155,925 41,569	151,002 157,487		
Depreciation	5,277,195	5,999,865		
Balance Available for Debt Service per Section 6.12	12,117,569	12,505,912		
Working Capital Reserve Available for Debt Service	2,804,433	2,902,049		
Transfer to Working Capital - Debt Service Reserve	-	-		
Transfer to Working Capital - O&M Reserve Balance Available for Debt Service inclusive of reserves	14 022 002	1E 407 064		
Debt Service	14,922,002	15,407,961		
Principal	2,192,500	2,192,500		
Interest	6,351,297	6,351,297		
Total	8,543,797	8,543,797		
Debt Service Coverage (1.25X) - per Section 6.12 (Indenture) Debt Service Coverage (1.75X) inclusive of reserves (PUC)	1.42	1.46 1.80		
Dobt Delvice Obverage (1.73A) iliciusive di leselves (FUC)	1./5	1.60		

GUAM WATERWORKS AUTHORITY Statement of Operations and Retained Earnings Comparative for the period ending December 31, 2019 and 2018

SCHEDULE E

Comparative for the period ending Dece	ember 31, 2019 and 2018		SCHEDULE E
	Year to		Variance
	Actual (Unaudited)	Actual (Unaudited)	Increase /
OPERATING REVENUES	December-19	December-18	(Decrease)
Water Revenues	17,042,245	16,995,690	46,555
Wastewater Revenues	10,037,605	9,911,668	125,937
Legislative Surcharge	886,978	890,758	(3,780)
Other Revenues	95,115	169,755	(74,641)
System Development Charge Total Operating Revenues	131,141 28,193,084	221,378 28,189,250	(90,237) 3,834
OPERATING AND MAINTENANCE EXPENSES	20,133,004	20,103,230	3,004
Water Purchases	1,709,769	1,569,466	140,303
Power Purchases	4,045,875	4,037,695	8,179
Total Utility Costs	5,755,643	5,607,161	148,482
Salaries and Wages	4,874,196	4,834,204	39,992
Pension and Benefits	1,580,806	1,535,895	44,911
Total Salaries and Benefits	6,455,002	6,370,099	84,903
Capitalized Labor and Benefits	(838,663)	(835,502)	(3,161)
Net Salaries and Benefits	5,616,339	5,534,597	81,742
Administrative and General Expenses			
Sludge removal	359,173 545,300	333,472	25,702
Chemicals Materials & Supplies	545,200 417,277	612,950 560,306	(67,751) (143,029)
Transportation	140,267	195.890	(55,623)
Communications	27,871	40,459	(12,588)
Claims	9,052	49,083	(40,031)
Insurance	233,806	229,118	4,688
Training & Travel	36,270	82,894	(46,625)
Advertising	5,271	31,007	(25,736)
Miscellaneous	219,300 133,259	258,741 67,149	(39,441) 66,110
Regulatory Expense Bad Debts Provision	559,297	554,280	5,016
Total Administrative and General Expense	2.686.043	3,015,351	(329,308)
Depreciation Expense	5,999,865	5,293,555	706,310
Contractual Expense			
Audit & Computer Maintenance	107,638	233,971	(126,333)
Building rental	105,422	105,905	(483)
Equipment rental	288,715	353,148	(64,433)
Legal Laboratory	77,053	2,989 42,475	(2,989) 34,578
Other	506,600	747,882	(241,282)
Total Contractual Expense	1,085,428	1,486,370	(400,942)
Retiree Supp. Annuities and health care costs	570,065	714,289	(144,224)
Contribution to Government of Guam	151,002	150,000	1,002
Total Retiree Benefits	721,067	864,289	(143,222)
Total Operating Expenses Earnings (Loss) from Operations	21,864,386 6,328,699	21,801,323 6,387,928	63,063 (59,229)
Interest Income - 2010/13/14/16/17 Series Bond	587,509	986,085	(398,576)
Interest Income - Other Funds	157,487	207,473	(49,986)
Interest Income - SDC	37,447	44,823	(7,376)
Interest Expense - 2010/13/14/16/17 Series Bond	(6,351,297)	(6,397,839)	46,543
Interest Expense - ST BOG	(18,697)	(50,944)	32,247
Loss on Asset Disposal	(42,267)	(674,513)	632,246
AFUDC	350,000	2,826,798 359,257	(2,826,798) 652
Amortization of Discount, Premium and Issuance Costs Defeasance due to bond refunding	359,909 (206,927)	(208,602)	1,675
Prior Year Adjustment	(36,592)	(180,547)	143,955
Total non-operating revenues (expenses)	(5,513,427)	(3,088,009)	(2,425,417)
Net Income (Loss) before capital contributions	815,272	3,299,918	(2,484,646)
Capital Contributions			
Grants from US Government	7,546,727	5,402,549	2,144,177
Grants from GovGuam & Others Total Capital Contributions	7,546,727	47,810 5,450,360	(47,810) 2,096,367
Change in Net Assets	8,361,999	8,750,278	(388,279)
		-,, -	(===, =)
Debt Service Calculation			
Earnings From Operations	6,328,699	6,387,928	
System Development Charge	(131,141)	(221,378)	
Retiree COLA	151,002	150,000	
Interest/Investment Income Depreciation	157,487 5,999,865	207,473	
Balance Available for Debt Service per Section 6.12	12,505,912	5,293,555 11,817,578	
Working Capital Reserve Available for Debt Service	2,902,049	2,890,934	
Transfer to Working Capital - Debt Service Reserve	-	_,000,001	
Transfer to Working Capital - O&M Reserve			
Balance Available for Debt Service inclusive of reserves	15,407,961	14,708,512	
Debt Service	± /		
Principal	2,192,500	1,428,750	
Interest	6,351,297 8,543,797	6,413,354 7,842,104	
Total			
Total Debt Service Coverage (1.25X) - per Section 6.12 (Indenture)	1.46	1.51	

GUAM WATERWORKS AUTHORITY Restricted and Unrestricted Cash Summary FY2020

SCHEDULE F

Description	Unaudited December 31, 2019	Unaudited September 30, 2019	Increase (Decrease)
UNRESTRICTED			
Change Fund	2,000	2,000	=
Petty Cash	4,450	4,450	-
BOG Deposit Accounts	5,876,647	4,955,587	921,060
Sub-total Unrestricted	5,883,096	4,962,036	921,060
RESTRICTED			
ANZ Bank	51	19	32.63
Bank Pacific	12,777	12,321	456
Bank of Hawaii	119,909	220,158	(100,249)
Community First FCU	3,625	2,530	1,095
First Hawaiian Bank	5,689	11,761	(6,073)
Bank Pacific Surcharge	1,208,534	302,837	905,698
Bank Pacific Escrow Deposit	841,787	836,528	5,259
BOG Customer Refunds	1,838,213	1,871,553	(33,339)
BOG Emergency Reserve Fund	6,238	6,237	2
BOG Sewer Hookup Revolving Fund	67,173	67,094	79
BOG Subordinate Security Fund	859,233	859,233	-
BOG Operation and Maintenance Fund	3,083,482	3,083,482	-
BOG OMRRRF Fund	17,423,213	17,423,213	-
BOG Revenue Trust	438,702	1,164,224	(725,521)
BOG Revenue Trust Fund	7,125,544	7,613,000	(487,456)
BOG Capital Improvement Revenue Fund	2,392,741	1,001,292	1,391,449
BOG O & M Reserve	13,986,892	13,933,323	53,568
BOG Debt Service Reserve	11,608,195	11,563,736	44,458
BOG CapEx Fund	14,148,352	17,244,823	(3,096,471)
	75,170,351	77,217,363	(2,047,012)
BOG - SDC Deposit	3,310,683	2,024,365	1,286,318
BOG - SDC CDs	6,000,000	7,250,000	(1,250,000)
Total SDC	9,310,683	9,274,365	36,318
Total Restricted	84,481,034	86,491,728	(2,010,694)
Reserve Funds			
BOG Series 2013 Construction Fund	13,005,648	14,170,759	(1,165,111)
BOG Series 2014 Refunding Construction Fund	218,295	217,448	846
BOG Series 2016 Construction Fund	80,206,394	89,235,554	(9,029,160)
BOG Series 2017 Refunding Construction Fund	6,297,961	6,313,750	(15,789)
Total Restricted - Held by Trustee	99,728,298	109,937,511	(10,209,213)
USB Series 2013 Debt Service Fund	0.404.740	0.000.040	2 040 507
	6,101,749	3,082,212	3,019,537
USB Series 2013 Debt Service Reserve Fund	12,031,688	12,031,688	4 000 000
USB Series 2014 Refunding Debt Service Fund	3,694,725	1,885,637	1,809,088
USB Series 2014 Refunding Debt Service Reserve Fund	7,914,811	7,798,212	116,599
USB Series 2016 Debt Service Fund	3,851,273	1,946,774	1,904,498
USB Series 2016 Debt Service Reserve Fund	7,591,999	7,591,999	400.644
USB Series 2010 Debt Service Fund	1,022,963	523,353	499,611
USB Series 2017 Refunding Debt Service Reserve Fund	7,566,460	7,566,460	1 0 4 7 0 0 7
USB Series 2017 Debt Service Fund Total Investments	2,730,156 52,505,823	1,382,329 43,808,664	1,347,827 8,697,159
. our mroundito	02,000,020	73,000,004	0,037,139
Total Restricted and Unrestricted Cash	242,598,251	245,199,940	(2,601,689)

GUAM WATERWORKS AUTHORITY Accounts Receivable - Government (Active) As of December 31, 2019

SCHEDULE G

As of December 31, 2019													
							AGING						
Customer Name Autonomous Agencies (Active)	No. of Accounts	;	Current	3	1 - 60 days	(61 - 90 days	91	- 120 days	Ov	er 120 days		Total
Guam Int'l Airport Authority	8	\$	61,297	\$	70,197	\$	49.747	\$	18.078	\$	240,276	\$	439,594
Guam Power Authority	25	•	180,051	*	-	•	-	*	-	•	- 10,-10	•	180,051
Port Authority of Guam	5		4,785		-		-		-		-		4,785
Guam Memorial Hospital Authority	3		2,230		2,054		-		-		-		4,285
Guam Housing & Urban Renewal Authority	9		1,619		597		-		-		-		2,217
Guam Housing Corporation	1		30		-		-		-		-		30
Total Autonomous Agencies	51	\$	250,013	\$	72,848	\$	49,747	\$	18,078	\$	240,276	\$	630,962
Line Agencies (Active)													
Department of Education	53	\$	317,030	\$	222,278	\$	221,165	\$	110,280	\$	14,127	\$	884,881
Mayors Council of Guam	61		15,651		17,719		16,043		10,352		46,046		105,810
Department of Parks & Recreation	17		40,880		26,289		26,120		5,548		-		98,838
Department of Public Health & Social Services	8		2.689		79,060		1,811		592		316		84,469
Department of Corrections	8		61,661		45				-		-		61,705
Department of Public Works	11		13,971		1,682		54		7.197		_		22,904
Department of Agriculture	6		5,971		7,545		1,340		7,107		_		14,856
Department of Military Affairs/Guarng	1		2,330		2,066		1,540						4,395
University of Guam	44		3,915		2,000		_		_		_		3,915
Guam Fire Department	11		3,670		-		-		-		-		3,670
Division of Senior Citizens, DPHS&S	2		3,070		- 777		544		337		-		1,994
Department of Chamorro Affairs	7		847		920		46		331		-		1,813
			467		499		501		-		-		
Office of Civil Defense	2								-		-		1,468
Department of Youth Affairs	3		1,263		-		-		-		-		1,263
Guam Veterans Affairs Office	2		303		798		137		-		-		1,239
Department of Administration	2		676		487		-		-		-		1,163
Guam Police Department	7		1,140		-		-		-		-		1,140
The Office of the Dededo Mayor	1		157		201		122		133		-		613
Guam Environmental Protection Agency	2		249		303		-		-		-		551
Department of Customs & Quarantine	1		389		-		-		-		-		389
Department of Mental Health	2		356		-		-		-		-		356
Guam Energy Office	1		62		95		-		-		-		156
Guam Public Library	6		123		-		-		-		-		123
Department of Agriculture-Fisheries	1		23		24		-		-		-		47
Merizo Mayor	1		33		-		-		-		-		33
Department of Mental Health And Substance	1		23		-		-		-		-		23
Guam Solid Waste Authority	2		19		-		-		-		-		19
Total Line Agencies	263	\$	474,235	\$	360,788	\$	267,883	\$	134,438	\$	60,488	\$	1,297,832
Total as of December 31, 2019 (Active)	314	\$	724,248	\$	433,636	\$	317,629	\$	152,516	\$	300,764	\$	1,928,795

GUAM WATERWORKS AUTHORITY Accounts Receivable Aging Summary by Rate Class As of December 31, 2019

SCHEDULE H

		AGING										
Rate Class	No. of		Over 120									
Nate Glass	Accounts	Current	31 - 60 days	61 - 90 days	91 - 120 days	days	Total					
Agriculture	381	36,252	3,906	1,942	3,144	65,332	110,576					
Commercial I	2,683	1,207,270	104,645	26,481	25,067	358,388	1,721,852					
Commercial II	25	350,241	30,816	4,429	5,279	257,032	647,796					
Commercial III	302	732,617	102,595	22,175	26,315	197,590	1,081,293					
Golf Course	16	6,390	1,402	754	784	3,779	13,110					
Government	447	3,062,300	435,039	321,915	152,516	923,355	4,895,125					
Hotel	57	3,247,074	518,913	134,225	1,736	124,420	4,026,368					
Irrigation	29	3,938	262	270	258	3,326	8,054					
Residential	50,292	4,369,810	779,031	399,933	364,261	5,122,524	11,035,559					
Total	54,232	13,015,891	1,976,610	912,125	579,360	7,055,745	23,539,732					

Less Allowance for Doubtful Accounts: (8,349,313)

Net Accounts Receivable: 15,190,419

Days Receivables Outstanding 49

GUAM WATERWORKS AUTHORITY Accounts Payable Aging As of December 31, 2019

SCHEDULE I

AGING												
Current		31 - 60 Days		61 - 90 Days		91 - 120 Days		> 120 Days		Total		
\$ 2,088,500.39	\$	389,719.74	\$	184,840.74	\$	85,935.42	\$	382,988.95	\$	3,131,985.24		

Days Payable Outstanding 35

GUAM WATERWORKS AUTHORITY System Development Charges Project Status As of December 31, 2019

SCHEDULE J

Funding Summary

Total available project funds	\$ 12,471,846
Total project expenditures and encumbrances	 10,491,604
Total unobligated project funds	\$ 1,980,241

Projects Funded

		Outstanding	Expenditures and
Project Description	Expenditures	Encumbrances	Encumbrances
Agat-Santa Rita Wastewater Treatment Plant Replacement	1,016,576	603,466	1,620,043
Baza Gardens Wastewater Cross Island Pumping & Conveyance	944,549	209,422	1,153,971
Central Guam Reservoirs		280,040	280,040
Line Replacement Phase IV		256,937	256,937
Northern DWWTP		5,422,599	5,422,599
Northern DWWTP (Land Purchase)	1,000,000		1,000,000
Route 4 Relief Sewerline Rehab & Replacement		399,869	399,869
South Paulino Heights Waterline Upgrade	71,986	5,031	77,016
Talofofo Sewer Improvement		241,142	241,142
Umatac Merizo WWTP		39,988	39,988
	\$ 3,033,111	\$ 7,458,493 \$	10,491,604

Future planned projects	FY2020
Water Wells	540,000
Water Dist Sys Pipe Replacement & Upgrades	540,000
WWTP Priority 1 Upgrades	300,000
Umatac Merizo STP Replacement	300,000
Wastewater Sewer System Expansion	300,000
	\$ 1,980,000

GUAM WATERWORKS AUTHORITY WATER DEMAND BY RATE CLASS BY METER SIZE FY2015 - FY2020

SCHEDULE K

				UNAUDITED								
CLASS		FY2015 TOTAL CONSUMPTION (kGal)	FY2016 TOTAL CONSUMPTION (kGal)	% Inc / (Dec.)	FY2017 TOTAL CONSUMPTION (kGal)	% Inc / (Dec.)	FY2018 TOTAL CONSUMPTION (kGal)	% Inc / (Dec.)	FY2019 TOTAL CONSUMPTION (kGal)	% Inc / (Dec.)	FY2020 (3 Mos Annualized) TOTAL CONSUMPTION (kGal)	% Inc / (Dec.)
R	Residential	3,415,662	3,429,689	0%	3,206,811	-6%	3,313,613	3%	3,359,905	1%	3,406,614	1%
С	Commercial	1,020,089	1,022,890	0%	964,639	-6%	910,905	-6%	906,192	-1%	889,203	-2%
F	Federal	1,168	1,180	1%	2,508	113%	1,813	-28%	1,602	-12%	1,250	-22%
G	Government	515,974	475,366	-8%	448,430	-6%	450,165	0%	405,980	-10%	480,025	18%
Н	Hotel	999,116	1,008,087	1%	1,004,525	0%	989,723	-1%	1,079,919	9%	1,052,918	-3%
G	Golf	6,850	6,770	-1%	5,252	-22%	2,741	-48%	2,793	2%	4,972	78%
Α	Agriculture	67,376	78,628	17%	69,482	-12%	81,127	17%	90,803	12%	61,080	-33%
I	Irrigation	10,385	11,351	9%	10,143	-11%	8,504	-16%	7,896	-7%	6,410	-19%
	GRAND TOTAL	6,036,620	6,033,960	0%	5,711,790	-5%	5,758,590	1%	5,855,091	2%	5,902,471	1%



"Better Water, Better Lives." Gloria B. Nelson Public Service Building | 688 Route 15 | Mangilao, Guam 96913 Telephone No.: (671) 300-6846

Issues for Decision

Resolution 10-FY2020

Relative to Approval of the Construction Contract for the Tank Repair and Bypass Project

What is the project's objective and is it necessary and urgent?

The project's objective is the repair/rehabilitation of eight (8) reservoir locations as mandated by the Order for Preliminary Relief Re: Deadlines for Outstanding Projects Under the Amended Stipulated Order, Paragraph 29. The reservoirs are:

- 1. Santa Ana,
- 2. Agat-Umatac,
- 3. Umatac Subdivision,
- 4. Pigua Merizo,
- 5. Malojloj,
- 6. Windward Hills,
- 7. Kaiser, and
- 8. Astumbo No. 2 tanks.

The reservoirs are under the 2011 Court Order deadline requirements established, and therefore this project is necessary and urgent.

GWA is seeking approval to enter into contract with AIC International, Inc. for the Base Bid work for the bypass and minor repair work on the tanks listed above, and Additive Bid No. 1 (Yigo No. 3 Major Repair). A summary of work for each site under this authorization is presented below.

Santa Ana

The existing booster pump station onsite will be modified with two new pumps and one new pressure reducing and sustaining valve (PRSV). The modifications are needed to bypass the tank for the inspection and repair. After inspection, the actual repairs will be determined. Minor repairs are covered under the Base Bid. Major repairs are covered under the Additive Bid. If major repairs are required as determined by the inspections, a change order will be negotiated with the Contractor.

Agat-Umatac

There is an existing bypass system in place. The tank will be taken offline and inspected. After inspection, the actual repairs will be determined. Minor repairs are covered under the Base Bid. Major repairs are covered under the Additive Bid. If major repairs are required as determined by the inspections, a change order will be negotiated with the Contractor.

Umatac Subdivision

The existing booster pump station (Toguan BPS) will be modified with a new pump skid and a new hydro-pneumatic tank. The modifications are needed to bypass the tank for inspection and repair. Minor repairs are covered under the Base Bid. Major repairs are covered under the Additive Bid. If major repairs are required as determined by the inspections, a change order will be negotiated with the Contractor

Pigua Merizo

The existing booster pump station (Geus BPS) will be modified with a new pump skid and a new hydro-pneumatic tank. The modifications are needed to bypass the tank inspection and repair. The work will also include a new pressure reducing and sustaining valve (PRSV). Minor repairs are covered under the Base Bid. Major repairs are covered under the Additive Bid. If major repairs are required as determined by the inspections, a change order will be negotiated with the Contractor

Malojloj

The existing reservoir inlet and outlet pipping will be modified to bypass the tank for inspection and repair. The work will also include installing a pressure reducing and sustaining valve (PRSV). Minor repairs are covered under the Base Bid. Major repairs are covered under the Additive Bid. If major repairs are required as determined by the inspection, a change order will be negotiated with the Contractor.

Windward Hills

GWA operations and engineering is currently working on a bypass for the tank site. Cleaning and preparation of the tank for inspection is included in this contract. The condition of tank appears to need major repairs. Under the Additive Bid, major repair items are listed. A change order will be negotiated with the Contactor once the repairs are determined by the inspection.

Kaisei

Under the Pressure Zone Realignment Phase I construction project, a bypass for the Kaiser tank will be completed. Cleaning and preparation of the tank for inspection is included in this contract. Under the Additive Bid, major repair items are listed. A change order will be negotiated with the Contactor once the repairs are determined by the inspection.

Astumbo No. 2

The major tank repair work involves installing a double bottom tank floor, drip rings to floor chimes, replacing tank shell manway nozzle, replacing tank exterior fill gauge and interior float system, new tank hatch cover, tank vent and screen, roof guardrails, exterior tank ladder with cage, interior ladder with fall arrest assembly, complete exterior and interior coating, cathodic protection, and miscellaneous repairs.

Additive Bid Work - Included in this Authorization

 Additive Bid No. 1: Yigo No. 3 (formerly named Yigo No. 2 – 2.5 MG) Major Repair

GWA will seek additional approval from the CCU at a later time for additional Additive Bid Work for major repairs shown below. Major repair work includes new double bottom floor, complete

exterior and interior coating, cathodic protection, vent, hatch, ladder, column and base plate repair, and miscellaneous repair items. The items below may be added to the Contract, depending on the findings during bypass and inspection work in the base bid as described above.

Additive Bid Work – Not Included in this Authorization

- Additive Bid No. 2: Santa Ana Major Repair
- Additive Bid No. 3: Umatac Subdivision Major Repair
- Additive Bid No. 4: Pigua Merizo Major Repair
- Additive Bid No. 5: Malojloj Major Repair
- Additive Bid No. 6: Agat-Umatac Major Repair
- Additive Bid No. 7: Windward Hills Major Repair
- Additive Bid No. 8: Kaiser Major Repair

Where is the project located?

<u>Santa Ana</u> - The tank located off Highway 2 in Agat heading South just before the Agat Residential Transfer Station.

<u>Agat-Umatac</u> - The tank is located off Highway 2 in Umatac heading South before Para I Lalahi Ta Park.

<u>Umatac Subdivision</u> - The tank is located off Jesus A. Quidachay Street in Umatac heading South uphill from the Umatac bridge.

Toguan Booster Pump Station is located off San Dionisio Drive in Umatac heading South downhill.

<u>Pigua, Merizo</u> - The tank is located off Chalan Joseph A. Cruz Street, Highway 4 in Merizo heading South uphill after the Merizo Elementary School.

Geus Booster Pump Station is located off Espinosa Avenue, Highway 4 in Merizo heading South at the 3 way-intersection in front of Merizo Shell Gas Station.

<u>Malojloj Reservoir</u> - The tank is located off Highway 4 in Malojloj heading South after the Malojloj Residential Transfer Station.

<u>Windward Hills</u> - The tank is located off Camacho Street, Highway 4A in Talofofo heading South after Onward Talofofo Golf Club.

<u>Kaiser</u> - The tank is located off Marine Corps Drive in Dededo, heading North before Lucky Supplies.

Astumbo No.2 - The tank is located off Chalan Palauan street, Y-Sengsong Road in Dededo.

How much will it cost?

The Base Bid and Additive Bid No. 1 proposal submitted by AIC International, Inc. is \$4,208,197.00 and \$1,194,129.00, respectively. The total requested funding amount is \$5,942,559.00. The total requested amount includes a 10% contingency.

When will it be completed?

Tritori triii te do dompideda i	
Site(s)	Completion / Substantial Completion
Santa Ana	NTP + 390 calendar days
 Umatac Subdivision 	
Pigua Merizo	
 Malojloj 	
Agat-Umatac	NTP + 180 calendar days
Astumbo No.2	NTP +270 calendar days
Windward Hills	Inspection preparation only
Kaiser	
Yigo No. 3 Major Repair (Additive Bid No.1)	To Be Determined at C/O Issuance

- What is the funding source?

 1. CIP PW 09-09: Water Reservoir Internal/External Corrosion Assessment Program
 2. CIP PW 09-11: Water System Reservoirs 2005 Improvements



GWA RESOLUTION NO. 10-FY2020

RELATIVE TO APPROVAL OF THE CONSTRUCTION CONTRACT FOR THE TANK REPAIR AND BYPASS PROJECT

WHEREAS, under 12 G.C.A. § 14105, the Consolidated Commission on Utilities ("CCU") has plenary authority over financial, contractual and policy matters relative to the Guam Waterworks Authority ("GWA"); and

WHEREAS, the Guam Waterworks Authority ("GWA") is a Guam Public Corporation established and existing under the laws of Guam; and

WHEREAS, GWA currently has critical Court Order ("CO") Projects that include the Santa Ana, Agat-Umatac, Umatac Subdivision, Pigua Merizo, Malojloj, Windwards Hills, Kaiser, Yigo and Astumbo No. 2 Tanks, as stated in Paragraph 29.b of the Order for Preliminary Relief Re: Deadlines for Outstanding Projects Under the Amended Stipulated Order; and

WHEREAS, GWA has advertised an Invitation for Bid (IFB-06-ENG-2019) soliciting bid proposals from experienced, responsible, and responsive bidders to construct tank bypass systems to allow for inspection and repair of the tanks; and

WHEREAS, under the Base Bid Work, the Santa Ana, Agat-Umatac, Umatac Subdivsion, Pigua Merizo, Malojloj, Windward Hills, and Kaiser tank shall undergo inspection and minor repair work;

WHEREAS, should the tank inspections warrant the above tanks to undergo major repair as detailed in the Additive Bid Work, a change order shall be negotiated with the Contractor;

11/

 WHEREAS, under Base Bid Work, the Astumbo No. 2 tank shall undergo major repair which includes complete exterior and interior tank painting, new tank floor, weld repairs, cathodic protection, and miscellaneous repairs;

WHEREAS, under Additive Bid No. 1, the Yigo No. 3 tank shall undergo major repair which includes complete exterior and interior tank painting, weld repairs, cathodic protection, and miscellaneous repairs;

WHEREAS, IFB packages were picked up by 8 interested bidders, from which GWA received bid proposals from 2 of the 8 parties before the IFB submittal deadline (See Exhibit A – Abstracts of Bid); and

WHEREAS, GWA engineering team analyzed all bid proposals received on November 21, 2019 and determined AIC International, Inc. as being the lowest responsive and responsible bidder and met all the bid requirements set forth by GWA; and

WHEREAS, GWA management finds that AIC International, Inc.'s Base Bid proposal of Four Million Two Hundred Eight Thousand One Hundred Ninety-Seven Dollars (\$4,208,197.00) to be acceptable (See Exhibit B – Bid Form).

WHEREAS, GWA Management will assess any additional funding availability from the latest Capital Improvements Plan to ascertain if any or all the Additive bid items as part of this IFB can be awarded later through a change order or via a subsequent CCU approval as a means of maximizing system improvements efficiently; and

WHEREAS, GWA Management is seeking approval to enter in contract for the Base Bid work with AIC International, Inc. (IFB-06-ENG-2019) in the amount of Four Million Two Hundred Eight Thousand One Hundred Ninety-Seven Dollars (\$4,208,197.00), along with a ten percent (10%) contingency of Four Hundred Twenty Thousand Eight Hundred Twenty Dollars (\$420,820.00), bringing the total Base Bid requested funding amount to Four Million Six Hundred Twenty Nine Thousand Seventeen Dollars (\$4,629,017.00); and

WHEREAS, GWA Management is seeking approval to include in such contract Additive Bid No. 1 – Yigo No. 3 Major Repair Work in the amount of One Million One Hundred Ninety-Four Thousand One Hundred Twenty-Nine Dollars (\$1,194,129.00) after entering into contract with AIC International, Inc., along with a ten percent (10%) contingency of One Hundred Nineteen Thousand Four Hundred Thirteen Dollars (\$119,413.00), bringing the total additive bid item funding amount to One Million Three Hundred Thirteen Thousand Five Hundred Forty-Two Dollars (\$1,313,542.00).

WHEREAS, the funding source for the construction project will be from bond funds as detailed in the following CIP line items:

- CIP PW 09-09: Water Reservoir Internal/External Corrosion Assessment Program
- CIP PW 09-11: Water System Reservoirs 2005 Improvements

NOW, BE IT THEREFORE RESOLVED, the Consolidated Commission on Utilities does hereby approve the following:

- 1. The recitals set forth above hereby constitute the findings of the CCU.
- 2. The CCU finds that the terms of the bid proposal submitted by AIC International, Inc. are fair and reasonable.
- The CCU hereby authorizes the management of GWA to accept bid from AIC International, Inc. attached hereto as Exhibit B, and which is also incorporated into this Resolution in its entirety.
- 4. The CCU hereby authorizes the management of GWA to enter into a contract with AIC International, Inc. in the amount of Four Million Two Hundred Eight Thousand One Hundred Ninety-Seven Dollars (\$4,208,197.00) for base bid work plus the amount of One Million One Hundred Ninety-Four Thousand One Hundred Twenty-Nine Dollars (\$1,194,129.00) for additive bid item work.
- 5. The CCU hereby approves the funding total of Five Million Four Hundred Two Thousand Three Hundred Twenty Six Dollars (\$5,402,326.00), along with a ten percent (10%) contingency of Five Hundred Forty Thousand Two

Hundred Thirty Three Dollars (\$540,233.00), bringing the total authorized 1 funding amount to Five Million Nine Hundred Forty Two Thousand Five 2 Hundred Fifty Nine Dollars (\$5,942,559.00). 3 6. The CCU hereby approves the use of funding sources from the following CIP 4 line items: 5 a. CIP PW 09-09: Water Reservoir Internal/External Corrosion 6 Assessment Program 7 b. CIP PW 09-11: Water System Reservoirs 2005 Improvements 8 9 **RESOLVED,** that the Chairman certified and the Board Secretary attests to the adoption 10 of this Resolution. 11 **DULY and REGULARLY ADOPTED**, this 28th day of January 2020. 13 14 Certified by: Attested by: 15 16 17 JOSEPH T. DUENAS MICHAEL T. LIMTIACO Chairperson Secretary 18 19 20 **SECRETARY'S CERTIFICATE** 21 I, Michael T. Limtiaco, Board Secretary of the Consolidated Commission on Utilities as 22 evidenced by my signature above do hereby certify as follows: 23 The foregoing is a full, true and accurate copy of the resolution duly adopted at a regular 24 meeting by the members of the Guam Consolidated Commission on Utilities, duly and legally held at a place properly noticed and advertised at which meeting a quorum was 25 present and the members who were present voted as follows: 26 AYES: 27 28 NAYS: 29 ABSTENTIONS: 30 31 ABSENT: 32

ORIGINAL

EXHIBIT A

GUAM WATERWORKS AUTHORITY ABSTRACT OF BIDS

Project Name: TANK REPAIR AND BYPASS

Project Number: W19-003-BND IFB No.: IFB-06-ENG-2019

Bid Opening Date: November. 21, 2019

Time: 3:00 PM

						CE	RTIFIC	CATIO	NS						BID AMOUNT	
	Middens Name	Section A-5	5 t	t io	ation	ated	i s	enefit ion'	ي ق	s to		dendu	m		BID AMOUNT	
	Bidders Name	Bid Bond	Qualificatio	Non Collusic Affidavit	EEO Certifica	Non Segreg Facilities	Sex Offend Certificati	Wage and Be Determinat	Major Sharehold Affidavii	Special Instruction Bidders	1	2	3	BASE BID	ADDITIVE BID NO. 1	BASE + ADDITIVE
1.	MURPHY ENTERPRISES															
2.	VG GOZUM CONSTRUCTION															
3.	IAN CORPORATION															
4.	AYM INTERNATIONAL INC.															
5.	SUMITOMO-MITSUI CONSTRUCTION CO.	Federal Insurance Company 15% of bid	s	~	y	1	J	1	J	J	√	1	1	\$7,079,883	47,797,117	44,877,000
6.	GENERAL + PLUMBING			i												
7.	AIC INTERNATIONAL INC.	Fideling and deposit company of maryland, 15% of bid	1	1	1	1	1	1	✓	V	1	1	/	\$4,208,215	\$8.602,200	A12,810,415
8.	FRONTIER SUPPLY													2		
	GWA Estimate					VOX - 10								94,039,625.01	\$10,139,655.50	114,179,280.51

Bide Opened and Read by: WM CWW C GLORIAP. BENSAN (Name and Signature)	Tabulated By: Pyan Diuz (Name and Signature)	GWA Procurement Representative: ROLAND F. LUMONGSUD (Name and Signature)	Witnesses: Author	Meditione & Colored
---	--	--	--------------------	---------------------

BID PRICE EVALUATION:

• GWA's evaluation showed discrepancies in both the total base bid and additive bid prices. The total amount for the base bid and additive bid appears to be incorrect and does not correlate with the actual sum of bid prices upon review. Discrepancies were found on Table Mand N, total base bid and additive bid amounts. GWA obtained total amounts of \$4,208,197.00 and \$8,602,199.00, but the Bid Form Revision 1 indicated total amounts of \$4,208,215.00 and \$8,602,200.00, respectively. Please verify the correct subtotal and total amounts in each of the tables on the Bid Form Revision 1 and submit a letter to confirm the bid price with the correct corresponding values to GWA Engineering Division.

AIC Response:

Please see attached corrected Bid Form. Note that the above discrepancies were due to the rounding of numbers.

BID FORM

Tank Repair and Bypass GWA Project No. W19-003-BND

TABLE OF CONTENTS

	Page
Article 1 – Bid Recipient	
Article 2 – Bidder's Acknowledgements	
Article 3 – Bidder's Representations	
Article 4 – Bidder's Certification	2
Article 5 – Basis of Bid	3
Article 6 – Time of Completion	36
Article 7 – Attachments to this Bid	36
Article 8 – Defined Terms	36
Article 9 - Rid Suhmittal	36

ARTICLE 1 - BID RECIPIENT

1.01 This Bid is submitted to:

Guam Waterworks Authority Miguel C. Bordallo, PE, General Manager Gloria B. Nelson Public Service Building 688 Route 15, Mangilao, GU 96913

1.02 The undersigned Bidder proposes and agrees, if this Bid is accepted, to enter into an Agreement with Owner in the form included in the Bidding Documents to perform all Work as specified or indicated in the Bidding Documents for the prices and within the times indicated in this Bid and in accordance with the other terms and conditions of the Bidding Documents.

ARTICLE 2 – BIDDER'S ACKNOWLEDGEMENTS

2.01 Bidder accepts all of the terms and conditions of the Instructions to Bidders, including without limitation those dealing with the disposition of Bid security. This Bid will remain subject to acceptance for 60 days after the Bid opening, or for such longer period of time that Bidder may agree to in writing upon request of Owner.

ARTICLE 3 - BIDDER'S REPRESENTATIONS

- 3.01 In submitting this Bid, Bidder represents that:
 - A. Bidder has examined and carefully studied the Bidding Documents, and any data and reference items identified in the Bidding Documents, and hereby acknowledges receipt of the following Addenda:

<u>Addendum No.</u>	Addendum Date
01	October 09, 2019
02	October 25, 2019
03	November 13, 2019

- B. Bidder has visited the Sites, conducted a thorough, alert visual examination of the Sites and adjacent areas, and become familiar with and satisfied itself as to the general, local, and Site conditions that may affect cost, progress, and performance of the Work.
- C. Bidder is familiar with and has satisfied itself as to all Laws and Regulations that may affect cost, progress, and performance of the Work.
- D. Bidder has carefully studied, considered, and correlated the information known to Bidder; information commonly known to sellers of similar goods doing business in the locality of the Point of Destination and the site where the Goods will be installed or where Special Services will be provided; information and observations obtained from Bidder's visits, if any, to the Point of Destination and the site where the Goods will be installed or Special Services will be provided; and any reports and drawings identified in the Bidding Documents regarding the Point of Destination and the site where the Goods will be installed or where Special Services will be provided, with respect to the effect of such information, observations, and documents on the cost, progress, and performance of Seller's obligations under the Bidding Documents.

Section 00 41 00 Bid Form

- E. Bidder has considered the information known to Bidder itself; information commonly known to contractors doing business in the locality of the Site; information and observations obtained from visits to the Sites; the Bidding Documents; and any Site-related reports and drawings identified in the Bidding Documents, with respect to the effect of such information, observations, and documents on (1) the cost, progress, and performance of the Work; (2) the means, methods, techniques, sequences, and procedures of construction to be employed by Bidder; and (3) Bidder's safety precautions and programs.
- F. Bidder agrees, based on the information and observations referred to in the preceding paragraph, that no further examinations, investigations, explorations, tests, studies, or data are necessary for the determination of this Bid for performance of the Work at the price bid and within the times required, and in accordance with the other terms and conditions of the Bidding Documents.
- G. Bidder is aware of the general nature of work to be performed by Owner and others at the Site that relates to the Work as indicated in the Bidding Documents.
- H. Bidder has given Engineer written notice of all conflicts, errors, ambiguities, or discrepancies that Bidder has discovered in the Bidding Documents, and confirms that the written resolution thereof by Engineer is acceptable to Bidder.
- I. The Bidding Documents are generally sufficient to indicate and convey understanding of all terms and conditions for the performance and furnishing of the Work.
- J. The submission of this Bid constitutes an incontrovertible representation by Bidder that Bidder has complied with every requirement of this Article, and that without exception the Bid and all prices in the Bid are premised upon performing and furnishing the Work required by the Bidding Documents.

ARTICLE 4 – BIDDER'S CERTIFICATION

4.01 Bidder certifies that:

- A. This Bid is genuine and not made in the interest of or on behalf of any undisclosed individual or entity and is not submitted in conformity with any collusive agreement or rules of any group, association, organization, or corporation;
- B. Bidder has not directly or indirectly induced or solicited any other Bidder to submit a false or sham Bid;
- C. Bidder has not solicited or induced any individual or entity to refrain from bidding; and
- D. Bidder has not engaged in corrupt, fraudulent, collusive, or coercive practices in competing for the Contract. For the purposes of this Paragraph 4.01.D:
 - "corrupt practice" means the offering, giving, receiving, or soliciting of any thing of value likely to influence the action of a public official in the bidding process;
 - "fraudulent practice" means an intentional misrepresentation of facts made (a) to influence the bidding process to the detriment of Owner, (b) to establish bid prices at artificial non-competitive levels, or (c) to deprive Owner of the benefits of free and open competition;
 - "collusive practice" means a scheme or arrangement between two or more Bidders, with or without the knowledge of Owner, a purpose of which is to establish bid prices at artificial, non-competitive levels; and

Section 00 41 00 Bid Form

4. "coercive practice" means harming or threatening to harm, directly or indirectly, persons or their property to influence their participation in the bidding process or affect the execution of the Contract.

ARTICLE 5 - BASIS OF BID

5.01 Bidder will complete the Work in accordance with the Contract Documents for the following items and be measured and paid for at the contract unit prices as follows:

Base Bid items No. 1 - No. 2: Overall Project Mobilization and Demobilization and Bypass Works

Payment shall be made on a lump sum basis. Payment shall be full compensation for all costs and work required to mobilize to the site, demobilize from the site and provide bypass works including but not limited to, shipping, transportation, associated labor, bond fees, permitting and associated fees, transporting tools, equipment and supplies from site to site throughout the project area, and all related items to provide for mobilizing and demobilizing to complete the work under this contract.

Base Bid items No. 3 - No. 10: Tank Repair

Payment for each Bid item 3 through 10, inclusive, shall be made on a lump sum basis per Tank Bypass and Tank Repair bid item. Payment shall be fully compensated for all costs for work described in Section 001 11 00 "Summary", the bid schedule, the specifications, and drawings.

Additive Bid items No. 1 - No. 8: Major Tank Repair

Payment shall be made on a lump sum basis. Payment shall be full compensation for all costs and work required to complete all listed bid items to include but not limited to testing, disinfection procedures, commissioning and close-out.

	TABLE A - BASE BID - GENERAL WORK			
	TANK BYPASS AND REPAIR BID SCHEDULE			
Item No.	Description	Quantity	Unit	Amount
1.00	General Work			
1.01	Mobilization and Demobilization (5%)	1	rs	\$ 167,547.00
1.02	Insurance and Bond (1%)	1	SI	\$ 34,665.00
1.03	Permits	1	LS	\$ 96,873.00
1.04	Documentation	Н	SI	\$ 16,005.00
1.05	Project Management	П	SI	\$ 459,386.00
	Subtotal	1	ST	\$ 774,476.00

7.44	TABLE B - BASE BID - TANK BYPASS WORK TANK BYPASS AND REPAIR BID SCHEDULE	BID - TANK ND REPAIR	BYPASS W	ORK
Item No.	Description	Quantity	Unit	Amount
2.00	Bypass Works			
2.10	Santa Ana Tank Bypass	"		
2.11	Civil Works	Н	ST	\$ 96,148.00
2.12	Electrical Works	1	LS.	\$ 213,359.00
2.13	Instrumentation and Control Works	1	SJ	\$ 18,442.00
	Subtotal	1	SJ	\$ 327,949.00
2.20	Umatac Subdivision Tank Bypass		:	
2.21	Civil Works	1	SI	\$ 96,148.00
2.22	Electrical Works	1=	SI	\$ 151,709.00
2.23	Instrumentation and Control Works	1	LS.	\$ 18,442.00
	Subtotal	1	LS	\$ 266,299.00
2 30	Piena Meriyo Tank Rynass	3		
2.31	Civil Works	1	SJ	\$ 96,148.00

Section 00 41 00 Bid Form Revision 1

			į		
2:32	Electrical Works	1	FS	\$ 1	158,533.00
2.33	Instrumentation and Control Works	1	ST	\$	18,422.00
	Subtotal	1	SI	\$ 2.	273,103.00
2.40	Malojloj Tank Bypass			111	
2.41	Civil Works	۳	SJ	\$	96,148.00
1	Subtotal	1	ΓS	\$	96,148.00
E.			Subtotal \$		963,499.00

No. 3.00 Santa A Pressur complet sedimer sedimer 3.02 Comple Provide corrosic corrosic Repair c piping, a corrosic corrosic Repair c a.05 knuckle, areas to	Pressure wash interior tank wall (first 2 shell course) and complete tank floor, including removing and disposal of bottom Complete pressure wash of tank exterior Provide man-lift for GWA's API-653 inspector to inspect tank Provide movable scaffolding reaching up to the tank interior Provide movable scaffolding reaching up to the tank interior Provide movable scaffolding reaching up to the tank interior Provide movable scaffolding reaching up to the tank interior Provide movable scaffolding reaching up to the tank interior Provide movable scaffolding reaching up to the tank interior Provide movable scaffolding reaching up to the tank interior Provide movable scaffolding reaching up to the tank interior Provide movable scaffolding reaching up to the tank interior Provide movable scaffolding reaching up to the tank interior Provide movable scaffolding reaching up to the tank interior Provide movable scaffolding reaching up to the tank interior Provide movable scaffolding reaching up to the tank interior Provide movable scaffolding reaching up to the tank interior Repair corrosion spots on tank exterior wall, wind girders, roof for GWA's inspector to complete to make exterior wall, wind girders, roof knuckle, roof, roof platform, and platform by abrasive grinding areas to remove corrosion and recoating	Quantity 1 1 200 200	Unit Unit LS LS SCHEDU		24,184.00 17,820.00 1,455.00 6,582.00 128.00	w w w w	Amount 24,184.00 17,820.00 4,365.00 6,582.00 25,600.00	
Repai 3.07 abras stainl	Repair roof vent and flange connection, to include metal repair, abrasive grinding, coating, and screen replacement (316 stainless steel mesh)	1	EA	v	6,110.00	.	6,110.00	7

Section 00 41 00 Bid Form Revision 1

Page 7

115

3.08	Repair roof access hatch, to include metal repair, abrasive grinding and coating	1	EA	\$	5,728.00	√ S •	5,728.00
3.09	Repair side access manway, to include metal repair, abrasive grinding, coating, and new gasket	2	EA	\$	5,728.00	\$	11,456.00
3.10	Exterior and interior weld repair, including preparation, welding, testing, and coating	100	LF	\$	319.00	\$	31,900.00
3.11	Furnish all materials, labor, equipment, and appurtenances to pressure wash entire interior after repairs and disinfect the tank per AWWA C652. Disinfection must be monitored by an AWWA Certified Water Distribution Operator.	1	SJ	\$	26,729.00	\$	26,729.00
			_		Subtotal:	\$	183,474.00
4.00	Umatac Subdivision Tank - 0.5 MG (Diameter = 54', Height = 41')				""		
4.01	Pressure wash interior tank wall (first 2 shell course) and complete tank floor, including removing and disposal of bottom sediment and debris	1	LS	\$	17,820.00	٠,	17,820.00
4.02	Complete pressure wash of tank exterior	1	S7	\$	14,001.00	\$	14,001.00
4.03	Provide man-lift for GWA's API-653 inspector to inspect tank exterior	3	DAYS	₩.	1,455.00	\$	4,365.00
4.04	Provide movable scaffolding reaching up to the tank interior roof for GWA's inspector to completely inspect tank interior	1	SI	\$	6,582.00	\$	6,582.00
4.05	Repair corrosion spots on tank interior floor, wall, roof, purlins, piping, and columns by abrasive grinding areas to remove corrosion and recoating	200	SF	•	128.00	₩.	25,600.00

	T	T	1						17	
23,000.00	6,110.00	5,728.00	11,456.00	31,900.00	23,547.00	170,109.00		17,820.00	14,001.00	4,365.00
₩.	٠	٠	·γ	δ.	φ.	45		❖	δ.	\$
115.00	6,110.00	5,728.00	5,728.00	319.00	23,547.00	Subtotal:		17,820.00	14,001.00	1,455.00
\$	\$	₩	₩.	₩	⋄			φ.	\$	\$
SF	EA	Æ	EA	꾸	SJ			LS	SI	DAYS
200	1	-	2	100	1			1	1	ю
Repair corrosion spots on tank exterior wall, wind girders, roof knuckle, roof, roof platform, and platform by abrasive grinding areas to remove corrosion and recoating	Repair roof vent and flange connection, to include metal repair, abrasive grinding, coating, and screen replacement (316 stainless steel mesh)	Repair roof access hatch, to include metal repair, abrasive grinding and coating	Repair side access manway, to include metal repair, abrasive grinding, coating, and new gasket	Exterior and interior weld repair, including preparation, welding, testing, and coating	Furnish all materials, labor, equipment, and appurtenances to pressure wash entire interior after repairs and disinfect the tank per AWWA C652. Disinfection must be monitored by an AWWA Certified Water Distribution Operator.		Pigua Merizo Tank - 0.5 MG (Diameter = 54', Height = 41')	Pressure wash interior tank wall (first 2 shell course) and complete tank floor, including removing and disposal of bottom sediment and debris	Complete pressure wash of tank exterior	Provide man-lift for GWA's API-653 inspector to inspect tank exterior
4.06	4.07	4.08	4.09	4.10	4.11		5.00	5.01	5.02	5.03

Page 9

5.04	Provide movable scaffolding reaching up to the tank interior roof for GWA's inspector to completely inspect tank interior	н	SJ	ψ.	6,582.00	\$	6,582.00	
5.05	Repair corrosion spots on tank interior floor, wall, roof, purlins, piping, and columns by abrasive grinding areas to remove corrosion and recoating	200	SF	❖	128.00	φ.	25,600.00	
5.06	Repair corrosion spots on tank exterior wall, wind girders, roof knuckle, roof, roof platform, and platform by abrasive grinding areas to remove corrosion and recoating	200	SF	•	115.00	\$	23,000.00	
5.07	Repair roof vent and flange connection, to include metal repair, abrasive grinding, coating, and screen replacement (316 stainless steel mesh)	1	EA	\$	6,110.00	\$	6,110.00	"
5.08	Repair roof access hatch, to include metal repair, abrasive grinding and coating	1	EA	\$	5,728.00	€	5,728.00	11 -
5.09	Repair side access manway, to include metal repair, abrasive grinding, coating, and new gasket	2	EA	\$	5,728.00	\$	11,456.00	
5.10	Exterior and interior weld repair, including preparation, welding, testing, and coating	100	LF	\$	319.00	\$	31,900.00	
5.11	Furnish all materials, labor, equipment, and appurtenances to pressure wash entire interior after repairs and disinfect the tank per AWWA C652. Disinfection must be monitored by an AWWA Certified Water Distribution Operator.	Н	SI	\$ 23	23,547.00	\$	23,547.00	
			_		Subtotal:	\$	170,109.00	_
		•						
-								

9.00	Malojloj - 1.0 MG (Diameter = 66', Height = 41')) III	<u>. u</u>	1 111			
6.01	Pressure wash interior tank wall (first 2 shell course) and complete tank floor, including removing and disposal of bottom sediment and debris	1	LS	\$	24,184.00	φ.	24,184.00
6.02	Complete pressure wash of tank exterior	1	SI	\$ 1	17,820.00	\$	17,820.00
6.03	Provide man-lift for GWA's API-653 inspector to inspect tank exterior	<u> </u>	DAYS	\$	1,455.00	\$	4,365.00
6.04	Provide movable scaffolding reaching up to the tank interior roof for GWA's inspector to completely inspect tank interior	1	SI	·^	6,582.00	\$	6,582.00
6.05	Repair corrosion spots on tank interior floor, wall, roof, purlins, piping, and columns by abrasive grinding areas to remove corrosion and recoating	200	SF	\$	128.00	⋄	25,600.00
90.9	Repair corrosion spots on tank exterior wall, wind girders, roof knuckle, roof, roof platform, and platform by abrasive grinding areas to remove corrosion and recoating	200	SF	\$	115.00	٠,	23,000.00
6.07	Repair roof vent and flange connection, to include metal repair, abrasive grinding, coating, and screen replacement (316 stainless steel mesh)	1	EA	\$	6,110.00	φ.	6,110.00
80.9	Repair roof access hatch, to include metal repair, abrasive grinding and coating	1	EA	\$	5,728.00	\$	5,728.00
6.09	Repair side access manway, to include metal repair, abrasive grinding, coating, and new gasket	2	EA	\$	5,728.00	-	11,456.00
6.10	Exterior and interior weld repair, including preparation, welding, testing, and coating	100	I.F	\$	319.00	\$	31,900.00

Page 11

6.11	Furnish all materials, labor, equipment, and appurtenances to pressure wash entire interior after repairs and disinfect the tank per AWWA C652. Disinfection must be monitored by an AWWA Certified Water Distribution Operator.	1	rs	پ	26,729.00	vs	26,729.00
					Subtotal:	\$	183,474.00
					_1		
7.00	Agat-Umatac - 0.2 MG (Diameter = 37', Height = 25')					1	
7.01	Pressure wash interior tank wall (first 2 shell course) and complete tank floor, including removing and disposal of bottom sediment and debris	1	SJ	ب	7,764.00	ۍ.	7,764.00
7.02	Complete pressure wash of tank exterior	1	SI	\$	6,046.00	\$	6,046.00
7.03	Provide man-lift for GWA's API-653 inspector to inspect tank exterior	2	DAYS	\$	2,183.00	\$	4,366.00
7.04	Provide movable scaffolding reaching up to the tank interior roof for GWA's inspector to completely inspect tank interior	1	ST	\$	6,582.00	\$	6,582.00
7.05	Repair corrosion spots on tank interior floor, wall, roof, purlins, piping, and columns by abrasive grinding areas to remove corrosion and recoating	100	SF	φ	128.00	۰	12,800.00
7.06	Repair corrosion spots on tank exterior wall, wind girders, roof knuckle, roof, roof platform, and platform by abrasive grinding areas to remove corrosion and recoating	200	SF	₩.	115.00	_د	23,000.00
7.07	Repair roof vent and flange connection, to include metal repair, abrasive grinding, coating, and screen replacement (316 stainless steel mesh)	П	EA	᠊ᡐ	6,110.00	vs	6,110.00

7.08	Repair roof access hatch, to include metal repair, abrasive grinding and coating	П	EA	φ.	5,728.00	v,	5,728.00
7.09	Repair side access manway, to include metal repair, abrasive grinding, coating, and new gasket	2	EA	\$	5,473.00	\$	10,946.00
7.10	Exterior and interior weld repair, including preparation, welding, testing, and coating	100	귀	❖	319.00	₩	31,900.00
7.11	Furnish all materials, labor, equipment, and appurtenances to pressure wash entire interior after repairs and disinfect the tank per AWWA C652. Disinfection must be monitored by an AWWA Certified Water Distribution Operator.	1	SJ	\$	15,910.00	v,	15,910.00
7.12	Install new fence with barb wire and vehicle gate around tank property	850	-TF	\$	54.00	\$	45,900.00
					Subtotal:	<>>	177,052.00
8.00	Windward Hills - 1.0 MG (Diameter = 66', Height = 41')						
8.01	Pressure wash interior tank wall (first 2 shell course) and complete tank floor, including removing and disposal of bottom sediment and debris	1	S.1	\$	24,184.00	۰	24,184.00
8.02	Complete pressure wash of tank exterior	1	SJ	\$	17,820.00	❖	17,820.00
8.03	Provide man-lift for GWA's API-653 inspector to inspect tank exterior	3	DAYS	\$	1,455.00	⋄	4,365.00
8.04	Provide movable scaffolding reaching up to the tank interior roof for GWA's inspector to completely inspect tank interior	1	LS	\$	6,582.00	₩.	6,582.00

Section 00 41 00 Bid Form Revision 1

8.05	Furnish all materials, labor, equipment, and appurtenances to pressure wash entire interior after repairs and disinfect the tank per AWWA C652. Disinfection must be monitored by an AWWA Certified Water Distribution Operator.	1	SI	v,	26,729.00		26,729.00
					Subtotal:	\$	79,680.00
9.00	Kaiser - 2.5 MG (Diameter = 103', Height = 41')	_					
9.01	Pressure wash interior tank wall (first 2 shell course) and complete tank floor, including removing and disposal of bottom sediment and debris	1	SI	٠,	45,822.00	φ.	45,822.00
9.02	Complete pressure wash of tank exterior	1	SJ	₩	30,548.00	❖	30,548.00
9.03	Provide man-lift for GWA's API-653 inspector to inspect tank exterior	3	DAYS	₩.	1,455.00	φ.	4,365.00
9.04	Provide movable scaffolding reaching up to the tank interior roof for GWA's inspector to completely inspect tank interior	1	57	\$	6,582.00	\$	6,582.00
9.05	Furnish all materials, labor, equipment, and appurtenances to pressure wash entire interior after repairs and disinfect the tank per AWWA C652. Disinfection must be monitored by an AWWA Certified Water Distribution Operator.	1	SJ	\$	42,640.00	٠,	42,640.00
" (Subtotal:	\$	129,957.00

	TABLE D - BASE BID - ASTUMBO NO. 2 MAJOR REPAIR WORK	. 2 MAJOR	REPAIR \	NORK	
	TANK BYPASS AND REPAIR BID SCHEDULE	BID SCHE	DULE		
ltem No.	Description	Quantity	Unit	1 11	Amount
10.00	Astumbo No. 1 Tank Repair - 2.0 MG (Diameter = 90', Height = 41')				
10.01	Furnish all materials, labor, equipment, and appurtenances to pressure wash entire interior after repairs and disinfect the tank per AWWA C652. Disinfection must be monitored by an AWWA Certified Water Distribution Operator.	1	STI	۰	74,398.00
10.02	Install new double bottom tank floor, complete in place	113,200	FB	\$	272,750.00
10.03	Install drip ring to new tank floor chimes	2,250	LB	\$	14,478.00
10.04	Replace tank shell manway nozzle assemblies affected by new floor	2	EA	\$	45,822.00
10.05	Complete exterior coating, including sandblasting, epoxy coating	20,000	SF	\$	229,109.00
10.06	Complete interior coating, including sandblasting and epoxy coating	32,000	SF	\$	330,935.00
10.07	Dehumidification equipment for coating	1	SJ	\$	101,826.00
10.08	Replace tank exterior fill gauge and interior float system assembly	1	SJ	\$	10,046.00
10.09	Remove existing grounding cables and install new grounding cables, including testing	1	SJ	φ.	29,530.00
10.10	Install new tank cathodic protection system, including new conduits	₽	SJ	\$	10,183.00

		1,376,367.00	\$	Sub Total:	I _		
		8,609.00	\$	ST	1	Provide 30 padlock and key set. Padlock shall be keyed to matched existing GWA locks.	10.18
		25,457.00	\$	ST	1	All other repair and appurtenant work as shown on plans and specifications	10.17
		3,628.00	\$	87	200	Columns, walls, girder, roof, purlins, piping, and all other necessary steel repair as specified in the Contract documents	10.16
	War	57,140.00	\$	SI	1	Install new exterior tank ladder and cage assembly	10.15
		40,902.00	⋄	ડા	1	Install new interior tank ladder and fall arrest assembly	10.14
		76,267.00	↔	SI	г	Install new guardrail and roof platform	10.13
		22,708.00	↔	EA	Ħ	Install new tank vent and screen	10.12
	17(1)	22,579.00	\$	EA	2	Install new tank hatch cover	10.11
В	EXHIBIT B						

R WORK		Amount		\$ 48,471.00	\$ 296,613.00	\$ 405,130.00	\$ 115,752.00	\$ 4,029.00	\$ 33,279.00	\$ 11,575.00	\$ 25,667.00	\$ 25,814.00	\$ 89,274.00
OR REPAI	DULE	Unit		SI	SF	SF	SI	SI	ST	SI	EA	EA	SJ
10. 3 MAJ	BID SCHE	Quantity		1	24,000	36,000	1	1	1	1	1	1	1
TABLE E - ADDITIVE BID NO. 1 - YIGO NO. 3 MAJOR REPAIR WORK	TANK BYPASS AND REPAIR BID SCHEDULE	Description	Yigo No. 3 Tank Repair - 2.5 MG (Diameter = 103', Height = 41')	Furnish all materials, labor, equipment, and appurtenances to pressure wash entire interior after repairs and disinfect the tank per AWWA C652. Disinfection must be monitored by an AWWA Certified Water Distribution Operator.	Complete exterior coating, including sandblasting, epoxy coating	Complete interior coating, including sandblasting and epoxy coating	Dehumidification equipment for coating	Replace tank exterior fill gauge and interior float system assembly	Remove existing grounding cables and install new grounding cables, including testing	Install new tank cathodic protection system, including new conduits	install new tank hatch cover	Install new tank vent and screen	Install new guardrail and roof platform
		Item No.	1.00	1.01	1.02	1.03	1.04	1.05	1.06	1.07	1.08	1.09	1.10

Page 17

	₽
2	ision
4 <u>T</u>	Revis
3	_
5	Form
Section	Bid
•	_

1.11	Install new interior tank ladder and fall arrest assembly	1	LS	\$ 45,015.00	
1.12	Install new exterior tank ladder and cage assembly	1	SI	\$ 66,315.00	
1.13	Columns, walls, girder, roof, purlins, piping, and all other necessary steel repair as specified in the Contract documents	200	LB	\$ 651.00	,
1.14	All other repair and appurtenant work as shown on plans and specifications	1	ST	\$ 15,192.00	
1.15	Install connection from the site inlet to the existing incoming Santa Rosa line	₩	SI	\$ 11,352.00	
		!	Sub Total: \$	\$ 1,194,129.00	

~	
REPAIR	
MAJOR	ш
Σ	7
AN	HEDU
IAT	D S(
AAN	R B
ANTA ANA 1	PASS AND REPAIR BID SCH
- S) RE
0.2	ANI
Ž	ASS
E BI	8YP.
Ξ	¥
ADDITIVE BID NO. 2	TA
ABLE I	
TA	

completed, GWA shall determine which Additive Bid Items should be included in the Contract through a Change Order. If GWA determines that the Major repair work shall be determined after GWA's Inspector has performed a full API-653 inspection. After the API-653 inspection has been tank requires major repair, GWA shall have the right to issue a deductive Change Order for the minor repair work items listed in Table C.

Item No.	Description	Quantity	Unit	Amount
2.00	Santa Ana Tank - 1.0 MG (Diameter = 66', Height = 41')	11111-		
2.01	Install new double bottom tank floor, complete in place	26,650	1B	\$ 262,891.00
2.02	Install drip ring to new tank floor chimes	1,600	R)	\$ 4,051.00
2.03	Replace tank shell manway nozzle assemblies affected by new floor	1	EA	\$ 27,132.00
2.04	Complete exterior coating, including sandblasting, epoxy coating	14,000	SF	\$ 180,862.00
2.05	Complete interior coating, including sandblasting and epoxy coating	19,000	SF	\$ 224.269.00
2.06	Dehumidification equipment for coating	П	57	\$ 65,110.00
2.07	Replace tank exterior fill gauge and interior float system assembly	1	FS	\$ 4,029.00
2.08	Remove existing grounding cables and install new grounding cables, including testing	1	SI	\$ 33,279.00

2.09	Install new tank cathodic protection system, including new conduits	1	SI	\$ 11,575.00
2.10	install new tank hatch cover	1	EA	\$ 25,667.00
2.11	Install new tank vent and screen	1	EA	\$ 25.814.00
2.12	Install new guardrail and roof platform	1	SI	00'659'89 \$
2.13	Install new interior tank ladder and fall arrest assembly	1	LS.	\$ 46,462.00
2.14	Install new exterior tank ladder and cage assembly	1	SJ	\$ 64,868.00
2.15	Install anchor bolts and chair assemblies	35	EA	\$ 37,981.00
2.16	Center column and base repair	1	EA	\$ 15,916.00
_			Sub Total: \$	\$ 1,098,565.00

꽃	
۲	
Ü	
~	
5	
ž	
3	
Ž	
A	
5	
ดี	
S	
5	
<u></u>	
8	
ร	
Ç	
TA	
⋖	
Σ	
\supset	
m	
9	
BID	
ш	
≥	
Ė	
AE	
G	
Ш	
AB	
7	

TANK BYPASS AND REPAIR BID SCHEDULE

completed, GWA shall determine which Additive Bid Items should be included in the Contract through a Change Order. If GWA determines that the Major repair work shall be determined after GWA's Inspector has performed a full API-653 inspection. After the API-653 inspection has been tank requires major repair, GWA shall have the right to issue a deductive Change Order for the minor repair work items listed in Table C.

100	Item No.	Description	Quantity	Unit	Amount	
	3.00	Umatac Subdivision Tank - 0.5 MG (Diameter = 54', Height = 41')				
	3.01	Install new double bottom tank floor, complete in place	30,500	87	\$ 158,005.00	
	3.02	Install drip ring to new tank floor chimes	1,200	81	\$ 3,038.00	
	3.03	Replace tank shell manway nozzle assemblies affected by new floor	1	EA	\$ 27,132.00	
-	3.04	Complete exterior coating, including sandblasting, epoxy coating	11,000	SF	\$ 144,689.00	
	3.05	Complete interior coating, including sandblasting and epoxy coating	14,000	SF	\$ 173,627.00	
	3.06	Dehumidification equipment for coating	1	SI	\$ 57,876.00	
	3.07	Replace tank exterior fill gauge and interior float system assembly	1	LS	\$ 4,029.00	
	3.08	Remove existing grounding cables and install new grounding cables, including testing	1	ΓS	\$ 33,279.00	
						ı

3.09	Install new tank cathodic protection system, including new conduits	1	LS	\$ 11,575.00
3.10	Install new tank hatch cover	1	EA	\$ 25,667.00
3.11	Install new tank vent and screen	1	EA	\$ 25,814.00
3.12	Install new guardrail and roof platform	1	LS	\$ 58,771.00
3.13	Install new interior tank ladder and fall arrest assembly	1	LS	\$ 46,461.00
3.14	Install new exterior tank ladder and cage assembly	1	T?	\$ 64,868.00
3.15	Install anchor bolts and chair assemblies	25	EA	\$ 27,129.00
3.16	Center column and base repair	1	EA	\$ 15,916.00
1			Sub Total: \$	\$ 877,876.00

IOR REPAIR		er the API-653 inspection has been nange Order. If GWA determines that the ir work items listed in Table C.	Amount		\$ 158,005.00	\$ 3,038.00	\$ 27,132.00	\$ 144,689.00	\$ 173,627.00	\$ 57,876.00	\$ 4.029.00	\$ 33,279.00
INK MAJ	DULE	ection. Aft irough a Ch ninor repa	Unit		FB	R)	EA	SF	ЗS	ST	ST	SI
AERIZO TA	BID SCHE	API-653 inspe e Contract th rder for the r	Quantity		30,500	1,200	ι	11,000	14,000	ι	1	-
TABLE H - ADDITIVE BID NO. 4 - PIGUA MERIZO TANK MAJOR REPAIR	TANK BYPASS AND REPAIR BID SCHEDULE	Major repair work shall be determined after GWA's Inspector has performed a full API-653 inspection. After the API-653 inspection has been completed, GWA shall determine which Additive Bid Items should be included in the Contract through a Change Order. If GWA determines that the tank requires major repair, GWA shall have the right to issue a deductive Change Order for the minor repair work items listed in Table C.	Description	Pigua Merizo Tank - 0.5 MG (Diameter = 54', Height = 41')	Install new double bottom tank floor, complete in place	Install drip ring to new tank floor chimes	Replace tank shell manway nozzle assemblies affected by new floor	Complete exterior coating, including sandblasting, epoxy coating	Complete interior coating, including sandblasting and epoxy coating	Dehumidification equipment for coating	Replace tank exterior fill gauge and interior float system assembly	Remove existing grounding cables and install new grounding cables, including testing
<u> </u>		Major r comple tank re	Item No.	4.00	4.01	4.02	4.03	4.04	4.05	4.06	4.07	4.08

4.09	Install new tank cathodic protection system, including new conduits	↔	SI	\$ 11,575.00
4.10	Install new tank hatch cover	1	EA	\$ 25.667.00
4.11	Install new tank vent and screen	1	EA	\$ 25,814.00
4.12	Install new guardrail and roof platform	1	SI	\$ 58,771.00
4.13	Install new interior tank ladder and fall arrest assembly	1	SI	\$ 46,462.00
4.14	Install new exterior tank ladder and cage assembly	1	ST	\$ 64,868.00
4.15	Install anchor bolts and chair assemblies	25	EA	\$ 27.129.00
4.16	Center column and base repair	1	EA	\$ 15,916.00
			Sub Total: \$	\$ 877,877.00

OR REPAIR	
Ž	Ξ.
≥	Ē
AN	, CHF
7	0
H	2
ALC	ΝV
- MALOJLOJ TANK MAJOR	RFF
ADDITIVE BID NO. 5 -	TANK BYPASS AND REPAIR BID SCHEDIII E
2	\d
Θ	SΦC
Æ	RYF
É	Ž
	T
۱- A	
TABLE I - /	
ΓAΒ	
-	

completed, GWA shall determine which Additive Bid Items should be included in the Contract through a Change Order. If GWA determines that the Major repair work shall be determined after GWA's Inspector has performed a full API-653 inspection. After the API-653 inspection has been tank requires major repair, GWA shall have the right to issue a deductive Change Order for the minor repair work items listed in Table C.

	Amount		\$ 262,891.00	\$ 4,051.00	\$ 27,132.00	\$ 180,862.00	\$ 224,269.00	\$ 65,110.00	\$ 4,029.00	\$ 33,279.00
	Unit		FB	RB	EA	SF	SF	rs –	SI	ST
	Quantity		57,650	1,600	1	14,000	19,000	_ 1	I	1
	Description	Malojloj - 1.0 MG (Diameter = 66', Height = 41')	Install new double bottom tank floor, complete in place	Install drip ring to new tank floor chimes	Replace tank shell manway nozzle assemblies affected by new floor	Complete exterior coating, including sandblasting, epoxy coating	Complete interior coating, including sandblasting and epoxy coating	Dehumidification equipment for coating	Replace tank exterior fill gauge and interior float system assemble	Remove existing grounding cables and install new grounding cables, including testing
	Item No.	2.00	5.01	5.02	5.03	5.04	5.05	5.06	5.07	5.08

2.09	Install new tank cathodic protection system, including new conduits	1	r.S	\$ 11,5	11,575.00
5.10	install new tank hatch cover	1	EA	\$ \$5,60	25,667.00
5.11	Install new tank vent and screen	1	EA	\$ \$25	25,813.00
5.12	Install new guardrail and roof platform	1	SI	9'89 \$	68,659.00
5.13	Install new interior tank ladder and fall arrest assembly	1	LS	\$ \$	46,461.00
5.14	Install new exterior tank ladder and cage assembly	1	SJ	\$ 64.8	64,868.00
5.15	Install anchor bolts and chair assemblies	104	EA	£,778 \$	67,715.00
5.16	Center column and base repair	1	EA	\$ 15.9	15,916.00
:0: _I <u>I</u>			Sub Total:	\$ 1,128,297.00	97.00

Section 00 41 00 Bid Form Revision 1

TABLE J - ADDITIVE BID NO. 6 - AGAT-UMATAC TANK MAJOR REPAIR TANK BYPASS AND REPAIR BID SCHEDULE

completed, GWA shall determine which Additive Bid Items should be included in the Contract through a Change Order. If GWA determines that the Major repair work shall be determined after GWA's Inspector has performed a full API-653 inspection. After the API-653 inspection has been tank requires major repair, GWA shall have the right to issue a deductive Change Order for the minor repair work items listed in Table C.

11 II 						11111			
Amount		109,715.00	1,266.00	27.132.00	72,345.00	83,920.00	36,172.00	4,029.00	33,279.00
		\$	\$	\$	\$	\$	\$	\$	\$
Unit		F 18	FB	EA	SF	SF	SI	SI	SI
Quantity		18,000	200	1	4,750	6,100	1	11	1
Description	Agat-Umatac - 0.2 MG (Diameter = 37', Height = 25')	Install new double bottom tank floor, complete in place	Install drip ring to new tank floor chimes	Replace tank shell manway nozzle assemblies affected by new floor	Complete exterior coating, including sandblasting, epoxy (0,000,000.00	Complete interior coating, including sandblasting and epoxy coating	Dehumidification equipment for coating	Replace tank exterior fill gauge and interior float system assembly	Remove existing grounding cables and install new grounding cables, including testing
ltem No.	9.00	6.01	6.02	6.03	6.04	6.05	90.9	6.07	90.9
 		L							

60.9	Install new tank cathodic protection system, including new conduits	1	SI	\$ 11,575.00
6.10	Install new tank hatch cover	1	EA	\$ 25,667.00
6.11	Install new tank vent and screen	1	EA	\$ 25,814.00
6.12	Install new guardrail and roof platform	1	LS	\$ 46,052.00
6.13	Install new interior tank ladder and fall arrest assembly	1	T?	\$ 29,751.00
6.14	Install new exterior tank ladder and cage assembly	1	ΓS	\$ 40,438.00
6.15	Install anchor bolts and chair assemblies	20	EA	\$ 21,703.00
6.16	Center column and base repair	1	EA	\$ 15.916.00
			Sub Total: \$	\$ 584,774.00

~	
<u> </u>	
A	
Ω.	
щ	
~	
\mathbf{c}	
\simeq	
-	
\simeq	
>	
-	
\sim	
=	
~	
⋖	
<u> </u>	
S	
=	
~	
7	
2	
~	
7	
=	
5	
5	
-	
•	
$\dot{\sim}$	
O	
ON N	
==	
$\mathbf{\alpha}$	
BIDN	
щ	
>	
=	
Q	
¥	
ш	
=	
$\overline{\sim}$	
Ä	
<	
_	
•	

TANK BYPASS AND REPAIR BID SCHEDULE

completed, GWA shall determine which Additive Bid Items should be included in the Contract through a Change Order. If GWA determines that the Major repair work shall be determined after GWA's Inspector has performed a full API-653 inspection. After the API-653 inspection has been tank requires major repair, GWA shall have the right to issue a deductive Change Order for the minor repair work items listed in Table C.

	Amount		262,891.00	4.051.00	27,132.00	180,862.00	224,269.00	65,110.00	4,029.00	33,279.00
				:22						
			٠,	\$	45	\$	\$	\$	٠,	₩.
	Chit		RJ	81	EA	SF	SF	SI	LS	LS
	Quantity		27,650	1,600	τ	14,000	19,000	1	1	1
	Description	Windward Hills - 1.0 MG (Diameter = 66', Height = 41')	Install new double bottom tank floor, complete in place	Install drip ring to new tank floor chimes	Replace tank shell manway nozzle assemblies affected by new floor	Complete exterior coating, including sandblasting, epoxy coating	Complete interior coating, including sandblasting and epoxy coating	Dehumidification equipment for coating	Replace tank exterior fill gauge and interior float system assembly	Remove existing grounding cables and install new grounding cables, including testing
<u> </u>	Item No.	7.00	7.01	7.02	7.03	7.04	7.05	7.06	7.07	7.08
							Ь			

7.09	Install new tank cathodic protection system, including new conduits	1	SJ	\$ 11,575.00	
7.10	Install new tank hatch cover	1	EA	\$ 25,667.00	
7.11	Install new tank vent and screen	1	EA	\$ 25,814.00	
7.12	Install new guardrail and roof platform	1	SJ	\$ 68,659.00	
7.13	Install new interior tank ladder and fall arrest assembly	1	SI	\$ 46,461.00	
7.14	Install new exterior tank ladder and cage assembly	1	SJ	\$ 64,868.00	
7.15	Install anchor bolts and chair assemblies	35	EA	\$ 37,981.00	
7.16	Center column and base repair	1	SJ	\$ 15,916.00	
			Sub Total:	\$ 1,098,564.00	

Section 00 41 00 Bid Form Revision 1

AIR	
REPA	
OR	Щ
M	DO
X	CHE
IA	D S
SER	R
X	PAI
ö	RE
Š.	AND REPAIR BID SCHEDU
IVE BID NO. 8 - KAISER TANK MAJOR	K BYPASS A
VE B	YPA
Ę	K B
- ADDITIVE B	Z
_	
ABLE	
Ι	

completed, GWA shall determine which Additive Bid Items should be included in the Contract through a Change Order. If GWA determines that the Major repair work shall be determined after GWA's Inspector has performed a full API-653 inspection. After the API-653 inspection has been tank requires major repair, GWA shall have the right to issue a deductive Change Order for the minor repair work items listed in Table C.

Unit		LB \$ 540,849.00	LB \$ 6,583.00	EA \$ 54,264.00	SF \$ 296,613.00	SF \$ 405,130.00	LS \$ 115,752.00	LS \$ 4,029.00	LS \$ 33,279.00
Quantity		129,600	2,600	2	24,000	36,000	1	-	1
Description	Kaiser - 2.5 MG (Diameter = 103', Height = 41')	Install new double bottom tank floor, complete in place	Install drip ring to new tank floor chimes	Replace tank shell manway nozzle assemblies affected by new floor	Complete exterior coating, including sandblasting, epoxy coating	Complete interior coating, including sandblasting and epoxy coating	Dehumidification equipment for coating	Replace tank exterior fill gauge and interior float system assembly	Remove existing grounding cables and install new grounding cables, including testing
Item No.	8.00	8.01	8.02	8.03	8.04	8.05	8.06	8.07	8.08

8.09	Install new tank cathodic protection system, including new conduits	1	LS	\$ 11,575.00
8.10	Install new tank hatch cover	1	EA	\$ 25,667.00
8.11	Install new tank vent and screen	1	EA	\$ 25,814.00
8.12	Install new guardrail and roof platform	1	LS	\$ 95,316.00
8.13	Install new interior tank ladder and fall arrest assembly		SJ	\$ 46,462.00
8.14	Install new exterior tank ladder and cage assembly		SJ	\$ 64,868.00
8.15	Center column and base repair	9	EA	\$ 15,916.00
			Sub Total: \$	\$ 1,742,117.00

	TABLE M - TOTAL BASE BID			
	TANK BYPASS AND REPAIR BID SCHEDULE			
Item No.	Description			Amount
1.00	General Work	Subtotal	\$	774,476.00
2.00	Tank Bypass Work	Subtotal	\$	963,499.00
3.00	Santa Ana Tank - 1.0 MG (Diameter = 66', Height = 41')	Subtotal	₩.	183,474.00
4.00	Umatac Subdivision Tank - 0.5 MG (Diameter = 54', Height =	Subtotal	₩.	170,109.00
5.00	Pigua Merizo Tank - 0.5 MG (Diameter = 54', Height = 41')	Subtotal	\$	170,109.00
6.00	Malojloj - 1.0 MG (Diameter = 66', Height = 41')	Subtotal	\$	183,474.00
7.00	Agat-Umatac - 0.2 MG (Diameter = 37', Height = 25')	Subtotal	\$	177,052.00
8.00	Windward Hills - 1.0 MG (Diameter = 66', Height = 41')	Subtotal	\$	79,680.00
9.00	Kaiser - 2.5 MG (Diameter = 103', Height = 41')	Subtotal	\$	129,957.00
10.00	Astumbo No. 1 Tank Repair - 2.0 MG (Diameter = 90', Heigh	Subtotal	\$	1,376,367.00
1112				
		Total Base Bid	\$	4,208,197.00

Section 00 41 00 Bid Form Revision 1

	Amount	Subtotal \$ 1,194,129.00	Subtotal \$ 1,098,565.00	Subtotal \$ 877,876.00	Subtotal \$ 877,877.00	Subtotal \$ 1,128,297.00	Subtotal \$ 584,774.00	Subtotal \$ 1,098,564.00	Subtotal \$ 1,742,117.00	Total Additive Bid \$ 8,602,199.00
TABLE N - TOTAL ADDITIVE BID MAJOR REPAIR BID SCHEDULE	Description	Yigo No. 3 Tank Repair - 2.5 MG (Diameter = 103', Height = 41')	Santa Ana Tank - 1.0 MG (Diameter = 66', Height = 41')	Umatac Subdivision Tank - 0.5 MG (Diameter = 54', Height = 41')	Pigua Merizo Tank - 0.5 MG (Diameter = 54', Height = 41')	Malojloj - 1.0 MG (Diameter = 66', Height = 41')	Agat-Umatac - 0.2 MG (Diameter = 37', Height = 25')	Windward Hills - 1.0 MG (Diameter = 66', Height = 41')	Kaiser - 2.5 MG (Diameter = 103', Height = 41')	Total A
	Item No.	1.00	2.00	3.00	4.00	5.00	6.00	7.00	8.00	

SL	
III Iten	
tal of A	
ice Tot	
Bid Pri	
Base	

FOUR MILLION TWO HUNDRED EIGHT THOUSAND ONE HUNDRED NINETY SEVEN DOLLARS ONLY In words:

Additive Price Total of All Items

EIGHT MILLION SIX HUNDRED TWO THOUSAND ONE HUNDRED NINETY NINE DOLLARS ONLY In words:

143

EXHIBIT B

If the Total Base Bid is within the amount of funds available, then the award will be made to the responsive and responsible bidder submitting the lowest Bid Price Total of All Base Bid Items. In the event the lowest responsive and responsible Bid exceeds the available budget, GWA may reject individual Base Bid Items 1-10 until the revised Total Base Bid Amount fits within the available budget. If additional funding is obtained after the contract is executed, any or all deleted Bid items may be restored via Change Order.

- A) Where lump sum prices are in the bidding schedule, they shall include all labor, materials and equipment necessary to produce a complete and finished job.
- B) When no specific item is listed in the bidding schedule for work required, the cost of such work shall be included in the price bid for the item which most appropriately covers the work.

ARTICLE 6 - TIME OF COMPLETION

- 6.01 Bidder agrees that the Work will be substantially complete and will be completed and ready for final payment in accordance with Paragraph 15.06 of the General Conditions on or before the dates or within the number of calendar days indicated in the Agreement.
- 6.02 Bidder accepts the provisions of the Agreement as to liquidated damages.

ARTICLE 7 - ATTACHMENTS TO THIS BID

- 7.01 The following documents are submitted with and made a condition of this Bid:
 - A. Required Bid security;
 - B. List of Proposed Subcontractors;
 - C. List of Proposed Suppliers;
 - D. List of Project References;
 - E. Evidence of authority to do business in the state of the Project; or a written covenant to obtain such license within the time for acceptance of Bids;
 - F. Contractor's License No.: 1572
 - G. Required Bidder Qualification Statement with supporting data; and
 - H. Certificates, Affidavits and Forms listed in Section 00 90 00 as required by Laws and Regulations.

ARTICLE 8 - DEFINED TERMS

8.01 The terms used in this Bid with initial capital letters have the meanings stated in the Instructions to Bidders, the General Conditions, and the Supplementary Conditions.

ARTICLE 9 - BID SUBMITTAL

BIDDER: [Indicate correct name of bidding entity]

Section 00 41 00 Bid Form

EXHIBIT B

	AlC International, Inc.
By:	
[Signature]	
[Printed name]	Anthony Stewart
(If Bidder is a corporevidence of authorit	ration, a limited liability company, a partnership, or a joint venture, attach
Attest: [Signature]	-976ans
[Printed name]	Emmanuel Clariza
Title:	Accountant
Submittal Date:	11/21/2019
Address for giving n	otices:
	P.O. Box DR
	Hagatna, Guam 96932
Telephone Number	(671) 565-9142
Fax Number:	(671) 565-9145
Contact Name and	e-mail address: Henry Stewart
	henry@aicconstruction.com
Bidder's License No	.: 1572 (where applicable)



"Better Water, Better Lives." Gloria B. Nelson Public Service Building | 688 Route 15 | Mangilao, Guam 96913 Tel: (671) 300-6846

Issues for Decision

Resolution No. 11-FY2020

Relative to Approval of the Construction Contract for the Pressure Zone Realignment Construction Phase 1 Project

What is the project's objective and is it necessary and urgent?

The project is spread across seven (7) different sites in the Base Bid – Carnation PRV(s), Okkodo PRV, Ysengsong PRV, Clara PRV, Kaiser PRV(s), Yigo Reservoir, and Astumbo Reservoir

- <u>Carnation</u> The existing Carnation pressure reducing valve (PRV) will be replaced with a new PRV, and a new Marbo PRV will also be constructed. The work will also include the construction of a new control building and line upgrades in the surrounding service area. The work is listed in the Base Bid.
- 2. Okkodo The work will include the construction of a new Okkodo PRV to replace the existing PRV, a new meter in vault, and new control pedestal. The work is listed in the Base Bid.
- 3. <u>Ysengsong</u> The work will include the construction of a new Ysengsong PRV and line upgrades in the surrounding service area. The work is listed in the Base Bid.
- 4. <u>Clara</u> The work will consist of constructing a new Clara PRV and line upgrades. The work is listed in the Base Bid.
- 5. <u>Kaiser</u> The work will consist of constructing a new Kaiser Bypass PRV, Kaiser PRV, new inlet and outlet meter vaults for Kaiser reservoir, a new control building, and line upgrades. The work is listed in the Base Bid.
- 6. <u>Yigo Reservoir</u> The work will consist of implementing the SCADA system for existing instrumentation. The work is listed in the Base Bid.
- 7. <u>Astumbo Reservoir</u> The work will consist of implementing the SCADA system for existing instrumentation. The work is listed in the Base Bid.

This project is necessary in order for GWA to provide the appropriate pressures within the various service areas within its water distribution system. The work is also urgent, being critical to reducing background leaks through pressure control as a means to reduce GWA's non-revenue water, and accomplishes Level-of-Service (LOS) goals as defined in the GWA Water Resource Master Plan.

Where is the project located?

- Carnation and Marbo work will be located near the Route 15 and Carnation Ave. intersection
- Okkodo work will be located along Route 3, up the road from Okkodo High School.
- Ysengsong work will take place at the intersection of Ysengsong Rd., Chalan Balako, and Chalan Koda.
- Clara site work will be constructed along Ysengsong Rd., in front of GWA well D-11.
- Kaiser PRV work will take place in front of GWA's Kaiser reservoir and at the intersection of Access Rd. and Route 1.
- Yigo and Astumbo reservoir work will take place at the GWA reservoirs for which the sites are named.

How much will it cost?

The bid proposal submitted by Sumitomo Mitsui Construction Co. LTD. is \$4,120,000.00. With a 10% contingency of \$412,000.00, the total project funding amount will be \$4,532,000.00.

When will it be completed?

For all sites - Base Bid Substantial Completion: The Contractor shall begin work upon issuance of the Notice to Proceed (NTP) and base bid work shall be substantially complete as specified no later than 305 calendar days from NTP. Final Completion shall be no later than 60 calendar days following substantial completion.

What is the funding source?

- 1. CIP PW 12-01: Water Audit Program
- 2. CIP PW 05-16: Master Metering Program
- 3. Grant (USEPA)



GWA RESOLUTION NO. 11-FY2020

RELATIVE TO APPROVAL OF THE CONSTRUCTION CONTRACT FOR THE PRESSURE ZONE REALIGNMENT CONSTRUCTION PHASE 1 PROJECT

WHEREAS, under 12 G.C.A. § 14105, the Consolidated Commission on Utilities ("CCU") has plenary authority over financial, contractual and policy matters relative to the Guam Waterworks Authority ("GWA"); and

WHEREAS, the Guam Waterworks Authority ("GWA") is a Guam Public Corporation established and existing under the laws of Guam; and

WHEREAS, GWA currently has a number of critical projects as part of GWA's Capital Improvement Plan, including the installation (i.e. repair, rehabilitation, replacement, relocation, or development) of pressure regulating or sustaining valves and their appurtenances, as stated in GWA's Water Resources Master Plan (Master Plan); and

WHEREAS, the completion of these improvements will contribute to GWA's efforts to control and reduce water losses through the improvement in service area pressures, thereby reducing background leaks by providing appropriate system pressures; and

WHEREAS, in accordance with the Master Plan, GWA intends to execute a construction project to address the following:

- The construction of the new control building and new Carnation PRVs to replace the existing PRVs; and
- 2. The construction of the new Marbo PRV; and
- The construction of the new control pedestal and new Okkodo PRV to replace the existing PRV; and
- 4. The construction of the new Ysengsong PRV; and

- 5. The construction of the new Clara PRV; and
- The construction of the new Kaiser Bypass PRV and new control building, and installation of new inlet and outlet meters for Kaiser Reservoir; and
- 7. The construction of the new Kaiser PRV; and

WHEREAS, GWA has advertised an Invitation for Bid (IFB-07-ENG-2019) soliciting bid proposals from experienced, responsible, and responsive bidders to rehabilitate existing and/or construct new pressure reducing valves (PRV), vaults, control buildings, install SCADA connections, and off-site work at seven (7) sites in the Base Bid and to construct the two (2) additional PRV sites in the Additive Bid; and

WHEREAS, the Base Bid work consists of the Contractor furnishing all labor, tools, equipment and materials necessary to complete the construction of the Pressure Zone Realignment Phase I work to include, but not be limited to earthwork, pipework, roadway repair, PRVs, concrete work, electrical work, fences and gates, SCADA, testing and start-up under the provisions of the bid documents and in accordance with applicable GWA standards; and

WHEREAS, IFB packages were picked up by seven (7) interested parties, from which GWA received bid proposals from two (2) of the seven (7) parties before the bid proposal deadline (See Exhibit A – Abstract of Bids); and

WHEREAS, GWA engineering team analyzed all bid proposals received on November 22, 2019 and determined Sumitomo Mitsui Construction Co., LTD. as being the lowest responsive and responsible bidder and met all the bid requirements set forth by GWA; and

WHEREAS, GWA Management finds that Sumitomo Mitsui Construction Co., LTD.'s Base Bid proposal of Four Million One Hundred Twenty Thousand Dollars (\$4,120,000.00) to be acceptable (See Exhibit B – Bid Form); and

WHEREAS, GWA Management will assess any additional funding availability from the latest Capital Improvements Plan to ascertain if any or all the Additive bid items as part of this

IFB can be awarded later through a change order or via a subsequent CCU approval as a means of maximizing system improvements efficiently; and

WHEREAS, GWA Management is seeking approval to enter into contract for the Base Bid work with Sumitomo Mitsui Construction Co., LTD (IFB-07-ENG-2019) in the amount of Four Million One Hundred Twenty Thousand Dollars (\$4,120,000.00), along with a ten percent (10%) contingency of Four Hundred Twelve Thousand Dollars (\$412,000.00), bringing the total requested funding amount to Four Million Five Hundred Thirty-Two Thousand Dollars (\$4,532,000.00); and

WHEREAS, the funding sourced for the construction project will be from bond and grant funds as detailed in the following CIP line items:

- CIP PW 12-01: Water Audit Program
- CIP PW 05-16: Master Metering Program
- Grant (USEPA)

NOW BE IT THEREFORE RESOLVED, the Consolidated Commission on Utilities does hereby approve and authorize the following:

- 1. The recitals set forth above hereby constitute the findings of the CCU.
- 2. The CCU finds that the terms of the bid proposal submitted by Sumitomo Mitsui Construction Co., LTD. are fair and reasonable.
- 3. The CCU hereby authorizes the management of GWA to accept the bid from Sumitomo Mitsui Construction Co., LTD. attached hereto as Exhibit B, and which is also incorporated into this Resolution in its entirety.
- 4. The CCU hereby authorizes the management of GWA to enter into a contract with Sumitomo Mitsui Construction Co., LTD. in the amount of Four Million One Hundred Twenty Thousand Dollars (\$4,120,000.00).
- 5. The CCU hereby approves the funding total of Four Million One Hundred Twenty Thousand Dollars (\$4,120,000.00), along with a ten percent (10%) contingency of Four Hundred Twelve Thousand Dollars (\$412,000.00), bringing the total authorized funding amount to Four Million Five Hundred Thirty-Two Thousand Dollars (\$4,532,000.00).

1	6. The CCU hereby approves the use of funding sources from the following CIP
2	line items:
3	a. CIP PW 12-01: Water Audit Program
4	b. CIP PW 05-16: Master Metering Program
5	c. Grant (USEPA)
6	RESOLVED , that the Chairman certified and the Board Secretary attests to the adoption
7	of this Resolution.
9	DULY and REGULARLY ADOPTED, this 28th day of January 2020.
10 11	Certified by: Attested by:
12	
13	JOSEPH T. DUENAS MICHAEL T. LIMTIACO
14	Chairperson Secretary
15	
16 17	SECRETARY'S CERTIFICATE
18 19	I, Michael T. Limtiaco, Board Secretary of the Consolidated Commission on Utilities as evidenced by my signature above do hereby certify as follows:
20	The foregoing is a full, true and accurate copy of the resolution duly adopted at a regular
21	meeting by the members of the Guam Consolidated Commission on Utilities, duly and
22	legally held at a place properly noticed and advertised at which meeting a quorum was present and the members who were present voted as follows:
23	AYES:
24	
25	NAYS:
26 27	ABSTENTIONS:
28	ABSENT:
29	
30	
31	
32	
	4

GUAM WATERWORKS AUTHORITY ABSTRACT OF BIDS



Project Name: PRESSURE ZONE REALIGNMENT CONSTRUCTION PHASE I

Bid Opening Date: November 22, 2019

Project Number: W18-001-BND Time: 3:00 PM

Г							CERTII	ICATI	ONS						·	DID ANACHINT	
		Section A-5	, s	ion	ation	ated	a de	nefit ion'	<u>.</u> و	ot s		Adden	dum			BID AMOUNT	
	Bidders Name	Bid Bond	Qualification Statement	Non Collusie Affidavit	EEO Certifica	Non Segrega Facilities	Sex Offende Certification	Wage and Bo Determinat	Major Sharehold Affidavi	Special Instruction Bidders	1	2	3	4	TABLE A BASE BID	TABLE A ADDITIVE BID	TABLE A BASE + ADDITIVE
1.	KORANDO CORPORATION																
2.	IAN CORPORATION																
3.	SUMITOMO-MITSUI CONSTRUCTION CO.	FEDERAL INSURANCE COMPANY 15 7. OF ACCOMPANYINGED	1	1	>	✓	1	4	1	~	1	1	1	J	\$4,120,000	\$ 962,000	\$ 5,082,000
4.	GENERAL + PLUMBING																
5.	AIC INTERNATIONAL INC.	FIRELITY & DEPOSIT COMPANY OF MARY LAND	√	1	>	1	~	✓	1	~	1	/	~	\ 	\$5,494,376.50	\$1,711,160.94	\$ 7,2 6 5,537.44
6.	FRONTIER SUPPLY																
7.	AMERICAN INTNERNATIONAL SUPPLY, INC																
	GWA Estimate														\$4,148,360	t 845, 640	€ 4,994,000

Bids opened and Read by:

GLORIA P. BENSAN

JESSEY MENDIOLA

(Name and Signature)

GUA Procurement Representative:

Witnesses:

ROVAND F. LUMONGSUO

(Name and Signature)

William



BID FORM

ARTICLE 1 - BID RECIPIENT

1.01 This Bid is submitted to:

Guam Waterworks Authority
Gloria B. Nelson Public Service Building
688 Route 15, Mangilao, Guam 96913

1.02 The undersigned Bidder proposes and agrees, if this Bid is accepted, to enter into a Contract with Buyer in the form included in the Bidding Documents to furnish the Goods and Special Services as specified or indicated in the Bidding Documents, for the prices and within the times indicated in this Bid, and in accordance with the other terms and conditions of the Bidding Documents.

ARTICLE 2 - BIDDER'S ACKNOWLEDGMENTS

2.01 Bidder accepts all of the terms and conditions of the Instructions to Bidders, including without limitation those dealing with the disposition of Bid security. This Bid will remain subject to acceptance for 60 days after the Bid opening, or for such longer period of time that Bidder may agree to in writing upon request of Buyer.

ARTICLE 3 - BIDDER'S REPRESENTATIONS

- 3.01 In submitting this Bid, Bidder represents that:
 - A. Bidder has examined and carefully studied the Bidding Documents, the related data identified in the Bidding Documents, and the following Addenda, receipt of which is hereby acknowledged:

Addendum No.	Addendum Date
ADDENDUM NO. 01	OCTOBER 25, 2019
ADDENDUM NO. 02	NOVEMBER 8, 2019
ADDENDUM NO. 03	NOVEMBER 12, 2019
ADDENDUM NO. 04	NOVEMBER 15, 2019

- B. Bidder has visited the Point of Destination and site where the Goods are to be installed or Special Services will be provided and become familiar with and is satisfied as to the <u>observable</u> local conditions that may affect cost, progress, or the furnishing of Goods and Special Services, if required to do so by the Bidding Documents, or if, in Bidder's judgment, any local condition may affect cost, progress, or the furnishing of Goods and Special Services.
- C. Bidder is familiar with and is satisfied as to all Laws and Regulations in effect as of the date of the Bid that may affect cost, progress, and the furnishing of Goods and Special Services.

Section 00410 Bid Form



- D. Bidder has carefully studied, considered, and correlated the information known to Bidder; information commonly known to sellers of similar goods doing business in the locality of the Point of Destination and the site where the Goods will be installed or where Special Services will be provided; information and observations obtained from Bidder's visits, if any, to the Point of Destination and the site where the Goods will be installed or Special Services will be provided; and any reports and drawings identified in the Bidding Documents regarding the Point of Destination and the site where the Goods will be installed or where Special Services will be provided, with respect to the effect of such information, observations, and documents on the cost, progress, and performance of Seller's obligations under the Bidding Documents.
- E. Bidder has given Engineer written notice of all conflicts, errors, ambiguities, and discrepancies that Bidder has discovered in the Bidding Documents, and the written resolution (if any) thereof by Engineer is acceptable to Bidder.
- F. The Bidding Documents are generally sufficient to indicate and convey understanding of all terms and conditions for furnishing the Goods and Special Services for which this Bid is submitted.

ARTICLE 4 - BIDDER'S CERTIFICATIONS

4.01 Bidder certifies that:

- A. This Bid is genuine and not made in the interest of or on behalf of any undisclosed individual or entity and is not submitted in conformity with any collusive agreement or rules of any group, association, organization, or corporation;
- B. Bidder has not directly or indirectly induced or solicited any other Bidder to submit a false or sham Bid;
- C. Bidder has not solicited or induced any individual or entity to refrain from bidding; and
- D. Bidder has not engaged in corrupt, fraudulent, collusive, or coercive practices in competing for the Contract. For the purposes of this Paragraph 4.01.D:
 - 1. "corrupt practice" means the offering, giving, receiving, or soliciting of any thing of value likely to influence the action of a public official in the bidding process:
 - "fraudulent practice" means an intentional misrepresentation of facts made (a) to influence the bidding process to the detriment of Buyer, (b) to establish bid prices at artificial non-competitive levels, or (c) to deprive Buyer of the benefits of free and open competition;
 - 3. "collusive practice" means a scheme or arrangement between two or more Bidders, with or without the knowledge of Buyer, a purpose of which is to establish bid prices at artificial, non-competitive levels; and
 - 4. "coercive practice" means harming or threatening to harm, directly or indirectly, persons or their property to influence their participation in the bidding process.

Section 00410 Bid Form

EXHIBIT B

ARTICLE 5 - BASIS OF BID

5.01 Bidder will furnish the Goods and Special Services in accordance with the Contract Documents for the following price(s):

Section 00410 Bid Form



GUAM WATERWORKS AUTHORITY PRESSURE ZONE REALIGNMENT CONSTRUCTION PHASE 1 GWA Project No. W18-001-BND

BID SCHEDULE

Interested Bidders must complete Table A. All blanks in the tables must be filled out.

Definitions:

LS = lump sum

TABLE A BID SCHEDULE

(BASE BID ITEMS NO. 1 - 9) (ADDITIVE BID ITEMS NO 10-11)

tem No.	Description	Quantity	Unit	Extended Amount
1.	Mobilization, as specified in the Contract			
	Documents.	1	LS	\$ 95,487.00
2.	Bonds and insurance.	1	LS	\$ 178,861.00
3.	Permits.	1	LS	\$ 56,544.00
4.	Training.	1	LS	\$ 3,554.00
5.	Carnation PRVs:			
	5.1 Potholing	1	LS	\$ 3,661.00
	5.2 Traffic control	1	LS	\$ 43,781.00
	5.3 Marbo vault	1	LS	\$ 38,935.00 \$ 39,105.00
	5.4 Marbo 6" PRV	1	LS	
	5.5 Marbo 6" meter	1	LS	\$ 7,033.00
	5.6 Marbo piping and connections	1	LS	\$ 17,429.00 \$ 12,444.00 \$ 15,546.00 \$ 53,559.00
	5.7 PRV 11 12" PRV	1	LS	\$ 12,444.00
	5.8 PRV 11 12" check valves	2	LS	\$ 15,546.00
	5.9 PRV 11 piping and connections	1	LS	
	5.10 PRV 15 4" PRV	1	LS	\$ 3,200.00
	5.11 PRV 15 10" PRV	1	LS	\$ 8,230.00
	5.12 PRV 15 12" check valve	1	LS	\$ 14,161.00
	5.13 PRV 15 piping and connections	1	LS	\$ 41,083.00
	5.14 Replace meters	3	LS	\$ 60,173.00
	5.15 Carnation piping and connections	1	LS	\$ 3,200.00 \$ 8,230.00 \$ 14,161.00 \$ 41,083.00 \$ 60,173.00 \$ 40,626.00 \$ 29,372.00
	5.16 Control building	1	LS	
	5.17 Fencing	1	LS	\$ 8,705.00
	5.18 Electrical system	1	LS	\$ 188,904.00

Section 00410 Bid Form



Item No.	Description	Quantity	Unit	Extended Amount	
5.	Item 5 (Cont.)				
	5.19 SCADA, instrumentation and	1	LS	\$ 104,879.00	
	controls				
	5.20 Commissioning	1	LS	\$ 11,654.00 \$ 53,504.00	
	5.21 Site and pavement restoration	1	LS	\$ 53,504.00	
	Subtotal	1	LS	\$ 795,984.00	
6.	Okkodo PRV:				
	6.1 Traffic control	1	LS	\$ 19,724.00	
	6.2 Meter vault	1	LS	\$ 49,997.00	
	6.3 20" meter	1	LS	\$ 16,090.00	
	6.4 Meter piping and connections	1	LS	\$ 155,708.00	
	6.5 8" PRV	1	LS	\$ 5,134.00	
	6.6 10" PRV	1	LS	\$ 7,924.00	
	6.7 12" PRV	1	LS	\$ 10,654.00	
	6.8 PRV piping and connections	1	LS	\$ 61,920.00	
	6.9 PRV vault cover and hatch	1	LS	\$ 28,690.00	
	6.10 Electrical system	1	LS	\$ 55,355.00	
	6.11 SCADA, instrumentation and controls	1	LS	\$ 70,885.00	
	6.12 Commissioning	1	LS	\$ 11,733.00	
	6.13 Site and pavement restoration	1	LS	\$ 11,733.00 \$ 7,388.00	
	Subtotal	1	LS	\$ 501,202.00	
7.	Ysengsong PRV:				
	7.1 Potholing	1	LS	\$ 84,048.00	
	7.2 Traffic control	1	LS	\$ 84,048.00 \$ 33,283.00 \$ 3,314.00 \$ 75,716.00 \$ 9,221.00	
	7.3 Abandonment of pipe	1	LS	\$ 3,314.00	
	7.4 Vault	1	LS	\$ 75,716.00	
	7.5 6" PRV	1	LS	\$ 9,221.00	
	7.6 10" PRV	1	LS	\$ 16,466.00	
	7.7 10" meter	1	LS	\$ 10,857.00	
	7.8 Piping and connections	1	LS	\$ 149,000.00	
	7.9 Electrical system	1	LS	\$ 16,466.00 \$ 10,857.00 \$ 149,000.00 \$ 47,927.00 \$ 77,859.00	
	7.10 SCADA, instrumentation and	1	LS	\$ 77,859.00	
	controls	•		Φ 0.751.00	
	7.11 Commissioning	1	LS	\$ 8,651.00 \$ 93,265.00	
	7.12 Site and pavement restoration	1	LS	\$ 93,265.00	
	Subtotal	1	LS	\$ 609,607.00	



ltem No.	Description	Quantity	Unit	Extend	ed Amount
8.	Clara PRV:			<u>-</u>	
	8.1 Potholing	1	LS	\$	121,682.00
	8.2 Traffic control	1	LS	\$	21,457.00
	8.3 Abandonment of pipe	1	LS	\$	2,870.00
	8.4 Vault	1	LS	\$	38,807.00
	8.5 6" PRV	1	LS	\$	18,000.00
	8.6 10" PRV	1	LS	\$ \$ \$	48,615.00
	8.7 10" meter	1	LS		10,857.00
	8.8 Piping and connections	1	LS	\$ \$	53,347.00
	8.9 Electrical system	1	LS	\$	55,663.00
	8.10 SCADA, instrumentation and controls	1	LS	\$	76,201.00
	8.11 Commissioning	1	LS	\$	8,467.00
	8.12 Site and pavement restoration	1	LS	\$	35,865.00
	Subtotal	1	LS	\$	491,831.00
9.	Kaiser:			Φ.	0.054.00
	9.1 Potholing	1	LS	\$	9,254.00
	9.2 Traffic control	1	LS	\$	40,851.00
	9.3 Meter vaults	2	LS	\$	33,941.00
	9.4 12" meter	2	LS	\$	33,681.00
	9.5 Bypass PRV vault	1	LS	\$ \$ \$ \$ \$ \$ \$	36,238.00
	9.6 Bypass 12" PRV	1	LS	\$	76,327.00
	9.7 Kaiser PRV vault	1	LS	\$	63,718.00
	9.8 Kaiser 6" PRV	1	LS	\$	18,378.00
	9.9 Kaiser 10" PRV	1	LS	\$	72,498.00
	9.10 Kaiser 10" meter	1	LS		21,611.00
	9.11 Piping and connections	1	LS	\$	335,576.00
	9.12 Replace meters	3	LS	\$ \$ \$	43,022.00
	9.13 Control building	1	LS	\$	23,537.00
	9.14 Fencing	1	LS	\$	6,838.00
	9.15 Electrical system	1	LS	\$	127,120.00
	9.16 SCADA, instrumentation and controls	1	LS	\$	92,623.00
	9.17 Commissioning	1	LS	\$	10,365.00
	9.18 Site and pavement restoration	1	LS	\$ \$	157,146.00
	9.19 Property boundary survey sketch	1	LS	\$	5,687.00
	Subtotal	1	LS	\$	1,208,411.00
10.	Astumbo Reservoirs SCADA system for existing instrumentation	1	LS	\$	85,990.00
11.	Yigo Reservoirs SCADA system for	1	LS	\$	92,529.00

Section 00410 Bid Form



Item No.	Description	Quantity	Unit	Extended Amount
12.	Terao PRV (Additive Bid Item):			
	10.1 Traffic control	1	LS	\$ 28,097.00
	10.2 Meter vault	1	LS	\$ 33,820.00
	10.3 20" Meter	1	LS	\$ 37,949.00
	10.4 PRV vault	1	LS	\$ 61,228.00 \$ 18,527.00
	10.5 6" PRV	1	LS	
	10.6 12" PRV	1	LS	\$ 31,942.00 \$ 129,532.00 \$ 15,599.00 \$ 113,789.00
	10.7 Piping and connections	1	LS	\$ 129,532.00
	10.8 Demolish vault and piping	1	LS	\$ 15,599.00
	10.9 Electrical system	1	LS	
	10.10 SCADA, instrumentation and controls	1	LS	\$ 80,877.00
	10.11 Commissioning	1	LS	\$ 12,843.00
	10.12 Site and pavement restoration	1	LS	\$ 12,843.00 \$ 95,113.00
	Subtotal	1	LS	\$ 659,316.00
13.	Maimai PRV (Additive Bid Item):			
	11.1 Traffic control	1	LS	\$ 15,387.00 \$ 42,033.00
	11.2 Meter vault	1	LS	\$ 42,033.00
	11.3 10" Meter	1	LS	\$ 36,043.00
	11.4 Meter piping and connections	1	LS	\$ 14,101.00
	11.5 4" PRV	1	LS	\$ 4,867.00
	11.6 10" PRV	1	LS	\$ 11,742.00
	11.7 PRV piping and connections	1	LS	\$ 22,915.00
	11.8 Electrical system	1	LS	\$ 64,070.00
	11.9 SCADA, instrumentation and controls	1	LS	\$ 78,620.00
	11.10 Commissioning	1	LS	\$ 12,592.00
	11.11 Site and pavement restoration	1	LS	\$ 314.00
	Subtotal	1	LS	\$ 302,684.00
Table A	Base Bid Subtotal			\$ 4,120,000.00
Table A A	Additive Bid Subtotal			\$ 962,000.00
Table A B	Base Bid and Additive Bid Total			\$ 5,082,000.00



TOTAL BASE BID PRICE FOR THE BID SCHEDULE

For the lump sum of \$ 4,120,000.00 (Price in Figures)

FOUR MILLION, ONE HUNDRED TWENTY THOUSAND DOLLARS ONLY

(Price in Words)

This Contract will be awarded to the lowest responsive and responsible bidder based on the total Base Bid Schedule. Determination of the lowest responsive and responsible bidder will be in accordance with the provisions of the Bid Documents.



Bidder acknowledges that estimated quantities are not guaranteed, and are solely for the purpose of comparison of Bids, and final payment for all unit price Bid items will be based on actual quantities, determined as provided in the Contract Documents. Bidder also acknowledges that each unit price includes an amount considered by Bidder to be adequate to cover Bidder's overhead and profit for each separately identified item.

ARTICLE 6 - TIME OF COMPLETION

- 6.01 Bidder agrees that the furnishing of Goods and Special Services will conform to the schedule set forth in Article 5 of the Agreement.
- 6.02 Bidder accepts the provisions of the Agreement as to liquidated damages.

ARTICLE 7 - ATTACHMENTS TO THIS BID

7.01	The following docum	ents are attached to an	d made a	condition	of this	Bid:
------	---------------------	-------------------------	----------	-----------	---------	------

- A. Required Bid security in the form of BID BOND
- B. List of Proposed Major Suppliers;
- C. Required Bidder Qualification Statement with Supporting Data; and

ARTICLE 8 - DEFINED TERMS

8.01 The terms used in this Bid with initial capital letters have the meanings stated in the Instructions to Bidders, the General Conditions, and the Supplementary Conditions.

ARTICLE 9 - BID SUBMITTAL

9.01

This Bid submitted by:	
If Bidder is:	
An Individual	
Name (typed or printed): N/A	
By: <u>N/A</u>	
(Individual's signature)	
Doing business as: N/A	
Business address: N/A	
Phone: N/A	Facsimile: N/A
E-mail address: N/A	

Section 00410 Bid Form



<u>A Partnership</u>	
Partnership Name: N/A	(SEAL)
By: N/A	
(Signature of general partner - attach ev	ridence of authority to sign)
Name (typed or printed): N/A	
Business address: N/A	
Phone: N/A	Facsimile: N/A
E-mail address: N/A	
A Corporation	
Corporation Name: SUMITOMO MITSUI CONSTR	RUCTION CO., LTD
State of Incorporation: <u>JAPAN</u>	
Type (General Business, Professional, Service, other	r): GENERAL CONTRACTOR/ CONSTRUCTION
By:	
(Signature - attach evidence of authority	to sign)
Name (typed or printed): <u>TAKEYUKI SHIINO</u>	
Title: GENERAL MANAGER	
Attest (CORPORATE SEA (Signature of Corporate Secretary)	AL) Nanager
,,,	
Business address: PO BOX 9670 TAMUNING, GL	
PHYSICAL ADD: STE 105-107 IBC BLDG, J.L. BAKER S	
	Facsimile: <u>(671) 649-7550</u>
E-mail address: <u>tkshiino@smcon.co.jp</u>	_
A Limited Liability Company (LLC)	
LLC Name: _ N/A	
State in which organized: N/A	
By:N/A	
(Signature - attach evidence of authority	to sign)
Name (typed or printed): N/A	
Title:N/A	
Pusinoss address. N/A	
Phone: N/A	Facsimile: N/A
E-mail address: N/A	

Section 00410 Bid Form



A Joint Venture		
First Joint Venturer Name: N/A		(SEAL)
By: N/A		
(Signature - attach evidence of autl	hority to sign)	
Name (typed or printed): N/A		
Title: N/A		
Business address: N/A		
Phone: N/A	Facsimile: N/A	
E-mail address: N/A		
Second Joint Venturer Name: N/A		(SEAL)
By:N/A		
(Signature - attach evidence of auth	nority to sign)	
Name (typed or printed): N/A Title: N/A		
N/Λ		
Phone: N/A	Facsimile: N/A	
E-mail address: N/A		
Phone and Facsimile Number, and Address for N/A	receipt of official communication	ns to Joint Venture:
(Each joint venturer must sign. The manner of		
and limited liability company that is a party to	the joint venture should be in the	e manner indicated
above.)		



"Better Water, Better Lives."
Gloria B. Nelson Public Service Building 688 Route 15 | Mangilao, Guam 96913
Tel: (671) 300-6846

Issues for Decision

Resolution No. 12-FY2020

Relative to Approval of Change Oder No. 1 for the Pressure Zone Realignment and Tank Repair/Replacement Design Project

What is the project's objective and is it necessary and urgent?

The objective of this change order is to develop a water loss control program based on the island-wide implementation of the District Metered Area (DMA). The design services will include the development of a plan to implement Phase 3 of the DMA island-wide and the construction documents to execute four tested sites that resulted from the DMA conversion reports prepared during Phase 1 and 2. The pressure zone realignment and district metered areas work are complementary.

The following are part of this proposed change order:

- 1. Task 1: Review of Existing Plans and Models
- 2. Task 2: Identification of Potential DMAs
- 3. Task 3: Customer Identification per DMA
- 4. Task 4: Identification of DMA Infrastructure Requirements
- 5. Task 5: Prioritization of Proposed DMAs
- 6. Task 6: Develop DMA Implementation Plan
- 7. Task 7: Develop Draft Scopes for Implementation Project Contracting Elements

This project is necessary for GWA to improve it control of water losses by establishing proper pressure zones, zone metering, and a comprehensive water loss control program plan to guide GWA towards a properly functioning water system.

Where is the location?

Island-wide

How much will it cost?

The cost for the change order is \$373,670.00.

When will it be completed?

This phase of work will be completed within 6 months of Change Order No. 1 approval; however, the date may be adjusted depending on field investigations for the zoning.

What is the funding source?

- PW 09-04: Pressure Zone Realignment/ Development 2005 Improvements
- PW 09-10: Water Reservoir Internal/External Corrosion Rehabilitation Program
- PW 09-11: Water System Reservoir 2005 Improvements
- PW 12-01: Water Audit Program and Water Loss Control Plan



CONSOLIDATED COMMISSION ON UTILITIES

Guam Power Authority | Guam Waterworks Authority P.O. Box 2977 Hagatna, Guam 96932 | (671)649-3002 | guamccu.org

GWA RESOLUTION NO. 12-FY2020

RELATIVE TO APPROVAL OF CHANGE ORDER NO. 1 FOR THE PRESSURE ZONE REALIGNMENT AND TANK REPAIR/REPLACEMENT DESIGN PROJECT

WHEREAS, under 12 G.C.A. § 14105, the Consolidated Commission on Utilities ("CCU") has plenary authority over financial, contractual and policy matters relative to the Guam Waterworks Authority ("GWA"); and

WHEREAS, the Guam Waterworks Authority ("GWA") is a Guam Public Corporation established and existing under the laws of Guam; and

WHEREAS, GWA's PMO Brown and Caldwell has developed a pressure zone realignment plan as part of the Water Resources Master Plan; and

WHEREAS, CCU Resolution No. 36-FY2018 (Exhibit A-Resolution 36-FY2018) authorized a design contract with GHD with total funding of Two Million Five Hundred Thirty-Nine Thousand Nine Hundred Ninety-One Dollars (\$2,539,991.00) along with a ten percent (10%) contingency of Two Hundred Fifty-Three Thousand Nine Hundred Ninety-Nine Dollars and Ten Cents (\$253,999.10) for the design services of the Pressure Zone Realignment and Tank Repair/Replacement project; and

WHEREAS, GWA seeks to continue the design services of GHD and their subconsultant, Water Systems Optimization, Inc. (WSO) for the further development of an island-wide water loss control program and construction plans for program execution; and

WHEREAS, GWA and GHD have negotiated a price of Three Hundred Seventy-Three Thousand Six Hundred Seventy Dollars (\$373,670.00) for the design services described above (Exhibit B-Scope of Work and Fee); and

WHEREAS, GWA management is requesting authorization to increase the funding amount for the GHD contract by Ninety Thousand Seven Hundred Seventy Six Dollars and Ninety Cents (\$90,776.90) plus an additional Two Hundred Fifty Four Thousand Dollars (\$254,000.00) to replenish the original contract's contingency, bringing the total authorized funding to Three Million One Hundred Thirty-Eight Thousand Seven Hundred Sixty-Seven Dollars (\$3,138,767.00); and

WHEREAS, the funding source for the construction project will be from bond funds as detailed in the following CIP line items:

- PW 09-04: Pressure Zone Realignment/ Development 2005 Improvements
- PW 09-10: Water Reservoir Internal/External Corrosion Rehabilitation Program
- PW 09-11: Water System Reservoir 2005 Improvements
- PW 12-01: Water Audit Program and Water Loss Control Plan

NOW BE IT THEREFORE RESOLVED, the Consolidated Commission on Utilities does hereby approve and authorize the following:

- 1. The recitals set forth above hereby constitute the findings of the CCU.
- 2. The CCU finds that the terms of the fee proposal submitted by GHD are fair and reasonable.
- The CCU hereby authorizes the management of GWA to accept the fee proposal
 of Three Hundred Seventy-Three Thousand Six Hundred Seventy Dollars
 (\$373,670.00) from GHD, attached hereto as Exhibit B, and execute a Change
 Order.
- 4. The CCU hereby approves the total funding amount to Three Million One Hundred Thirty-Eight Thousand Seven Hundred Sixty-Seven Dollars (\$3,138,767.00).
- 5. The CCU approves the funding sources from the following bond funds:
 - PW 09-04: Pressure Zone Realignment/ Development 2005
 Improvements
 - PW 09-10: Water Reservoir Internal/External Corrosion Rehabilitation Program

	• PW 09-11: W	Vater System Reservoir 2005 Improvements
	• PW 12-01: W	Vater Audit Program and Water Loss Control Plan
	RESOLVED that the Chairma	n certified and the Board Secretary attests to the adoption
of th	is Resolution.	in certified and the Board Secretary attests to the adoption
	DULY AND REGULARLY A	DOPTED , this 28 th day of January 2020.
	Certified by:	Attested by:
	JOSEPH T. DUENAS	MICHAEL T. LIMTIACO
	Chairperson	Secretary
	SEC	RETARY'S CERTIFICATE
	SEC	NET INT S CENTIFICATE
	I, Michael T. Limtiaco, Board S evidenced by my signature abov	Secretary of the Consolidated Commission on Utilities as we do hereby certify as follows:
	meeting by the members of the	accurate copy of the resolution duly adopted at a regular e Guam Consolidated Commission on Utilities, duly and noticed and advertised at which meeting a quorum was were present voted as follows:
	AYES:	
	NAYS:	
	ABSTENTIONS:	
	ABSENT:	
.,,		
//		
///		
//		
///		
		3
		3



3

5 6 7

9

10 11 12

13 14

15 16

17

19 20

21

22

24 25 26

27 28

29 30

31

32



CONSOLIDATED COMMISSION ON UTILITIES

Guam Power Authority | Guam Waterworks Authority P.O. Box 2977 Hagatna, Guam 96932 | (671)649-3002 | guamccu.org

GWA RESOLUTION NO. 36-FY2018

RELATIVE TO APPROVAL OF THE DESIGN SERVICES FOR THE PRESSURE ZONE REALIGNMENT AND TANK REPAIR/REPLACEMENT CONTRACT

WHEREAS, under 12 G.C.A. § 14105, the Consolidated Commission on Utilities ("CCU") has plenary authority over financial, contractual and policy matters relative to the Guam Waterworks Authority ("GWA"); and

WHEREAS, the Guam Waterworks Authority ("GWA") is a Guam Public Corporation established and existing under the laws of Guam; and

WHEREAS, GWA is working on critical reservoir projects under the 2011 Court Order ("CO") Paragraph 29 – Storage Tank/Reservoir Repair, Replacement, and Relocation Program; and

WHEREAS, GWA's PMO Brown and Caldwell has developed a pressure zone realignment plan as part of the Water Resource Master Plan (2017 Draft WRMP); and

WHEREAS, engineering and design services are required to integrate the improvements needed for realigning pressure zones within the distribution system, and the on-going 2011 CO storage tank/reservoir program; and

WHEREAS, GWA has advertised the Request for Proposals (RFP-03-ENG-2018) soliciting statement of qualifications from experienced and qualified engineering firms to provide tank repair/replacement/modification design, pressure zone realignment and zone metering design, and limited construction management services for the implementation of the pressure zone realignment construction; and



 WHEREAS, RFP packages were picked up by twenty (20) interested parties, from which GWA received proposal submittals from five (5) firms before the RFP submittal deadline; and

WHEREAS, the GWA A-E Selection committee reviewed and evaluated the five (5) proposals (See Exhibit A – Score Summary) and generated a short list of the top 3 firms with a recommendation to award a contract to the firm GHD (See Exhibit B – GM's Determination); and

WHEREAS, GWA and GHD negotiated the price and scope of work for tank repair/replacement/modification design, the pressure zone realignment design (22 pressure zones), including zone metering, as recommended by the 2017 Draft WRMP, limited construction management services (estimated time & materials budget) for the implementation of the pressure zone realignment construction and an AWWA water audit, including three trial district metering areas (See Exhibit C – Scope of Work and Fee); and

WHEREAS, GWA management seeks approval of the estimated fee proposal amount of Two Million Five Hundred Thirty-Nine Thousand Nine Hundred Ninety-One Dollars (\$2,539,991.00), along with a ten percent (10%) contingency of Two Hundred Fifty-Three Thousand Nine Hundred Ninety-Nine Dollars and Ten Cents (\$253,999.10), to bring the total authorized funding amount to a maximum of Two Million Seven Hundred Ninety-Three Thousand Nine Hundred Ninety Dollars and Ten Cents (\$2,793,990.10); and

WHEREAS, funding for this project will be from the Bond Funds under the line items PW 09-04 Pressure Zone Realignment/Development 2005 Improvements, PW 09-10 Water Reservoir Internal/External Corrosion Rehabilitation Program, PW 09-11 Water System Reservoirs 2005 Improvements, and PW 12-01 Water Audit Program and Water Loss Control Plan; and

NOW BE IT THEREFORE RESOLVED, the Consolidated Commission on Utilities does hereby approve the following:

1. The recitals set forth above hereby constitute the findings of the CCU.



- 1 2 3
- 3 4 5
- 6
- 8 9
- 10
- 12 13
- 14
- 15 16
- 17
- 18 19
- 20
- 21
- 22
- 24 25
- 26 27
- 28 29
- 30 31
- 32

- The CCU finds that the terms of the fee proposal submitted by GHD are fair and reasonable.
- 3. The CCU hereby authorizes the management to accept the fee proposal from GHD (Exhibit C) inclusive of estimated time and material budget for limited CM services, which is also incorporated into this Resolution in its entirety.
- 4. The CCU hereby authorizes the management of GWA to enter into a contract with GHD, in the amount of Two Million Five Hundred Thirty-Nine Thousand Nine Hundred Ninety-One Dollars and Zero Cents (\$2,539,991.00).
- 5. The CCU hereby approves the total funding amount for this project of Two Million Five Hundred Thirty-Nine Thousand Nine Hundred Ninety-One Dollars (\$2,539,991.00), with a ten percent (10%) contingency of Two Hundred Fifty-Three Thousand Nine Hundred Ninety-Nine Dollars and Ten Cents (\$253,999.10), to bring the total authorized funding amount to Two Million Seven Hundred Ninety-Three Thousand Nine Hundred Ninety Dollars and Ten Cents (\$2,793,990.10).
- 6. The CCU hereby further approved the funding source shall be the following:
 - PW 09-04: Pressure Zone Realignment/Development 2005 Improvements
 - PW 09-10: Water Reservoir Internal/External Corrosion Rehabilitation Program
 - PW 09-11: Water System Reservoirs 2005 Improvements
 - PW 12-01: Water Audit Program and Water Loss Control Plan

RESOLVED, that the Chairman certified and the Board Secretary attests to the adoption of this Resolution.

DULY AND REGULARLY ADOPTED, this 5th day of June 2018.

Certified by:

JOSEPH T. DUENAS

Chairperson

Attested by:

I/GEORGE BAMBA

Secretary



SECRETARY'S CERTIFICATE

I, J. George Bamba, Board Secretary of the Consolidated Commission on Utilities as evidenced by my signature above do hereby certify as follows:

The foregoing is a full, true and accurate copy of the resolution duly adopted at a regular meeting by the members of the Guam Consolidated Commission on Utilities, duly and legally held at a place properly noticed and advertised at which meeting a quorum was present and the members who were present voted as follows:

AYES:	5
NAYS:	0
ABSTENTIONS:	0
ABSENT:	D



1 2

///

///

**



Exhibit B

December 24, 2019

Mauryn McDonald, PE Chief Engineer Guam Waterworks Authority Gloria B. Nelson Public Service Building 688 Route 15 Mangilao, Guam 96913

Attention: Garrett Yeoh

RE: Change Proposal 02 for Design Services for GWA's Pressure Zone Realignment and Tank Repair/Replacement, GWA Project W18-001-BND Water Loss Control Program Development

Dear Ms. McDonald:

GHD is pleased to submit this change proposal to amend our Scope of Work and Fee for the Pressure Zone Realignment and Tank Repair/Replacement (Pressure Zone Realignment) project. This scope of work defines the additional design services GHD and our subconsultant, Water Systems Optimization, Inc. (WSO), will provide for Phase 3 of the Water Loss Control Program. More specifically, the design services will include the development of a plan to implement District Metered Areas (DMA) island-wide and the construction documents to execute four sites that resulted from the DMA Conversion report prepared by WSO and delivered to GWA November 2019. The original project scope will be amended on a lump sum basis per the fees in the table below.

SCOPE OF WORK

The first step will be the Phase 3 Water Loss Control Program Development to be prepared by WSO. The detailed scope of work, dated October 2019, is attached. The plan will include identification of DMA infrastructure requirements to implement the DMAs in Task 4 of the attached scope of work. GHD will provide project oversight and coordination between the original Pressure Zone Realignment scope of work. Efforts will be coordinated with the design and construction documents of the Pressure Zone Realignment in the determination of DMAs. GHD will review the infrastructure requirements identified under Task 4 of the WSO scope of work for suitability with GWA's water system and the climate on Guam.

Secondly, GHD will prepare construction documents to execute the infrastructure requirements to convert four temporary DMAs under Phase 2 of the WSO original scope to permanent DMAs. The design will follow the recommendations in the report "DMA Conversion – Recommendations for Conversion of the

Page 1 of 3



Temporary DMAs to Permanent DMAs." The four DMAs are Asan-Piti, Mataguac, Nimitz Estates, and Windward-Talafofo. These recommendations included battery-powered flow meters, data loggers and M2M data transmission that do not communicate with GWA's SCADA system. No electrical or SCADA design will be provided under this scope of work. The documents will include specifications, plans, cost estimates, and bid forms necessary for bidding and permit submittal to DPW. The documents will be integrated with construction documents for a phase of the Pressure Zone Realignment. GHD will prepare and submit the following:

- Multidiscipline plans at 30%, 60%, 90%, and Final completion levels per the requirements for Pressure Zone Realignment.
- Construction cost estimate based on the 60% and 100% design plans and specifications. These estimates will be Class 3 and 2 respectively in accordance with the AACE International Cost Estimate Classification System.

GHD shall coordinate with Guam Environmental Protection Agency and Department of Public Works at the 90% submittal. This includes submitting 11x17 plans, one meeting with each, and incorporating any relevant regulation requirements in the design.

ASSUMPTIONS AND EXCEPTIONS

- This change proposal only applies to the scope of work and contract amount. The terms of the
 original executed agreement still apply.
- The scope to prepare construction documents for the execution of the infrastructure improvements for permanent DMAs is limited to the specific sites listed above. If infrastructure requirements are needed for more sites, GHD will negotiate a fee adjustment.
- GHD's scope of work assumes that existing conditions are accurately defined by WSO and SCADA and electrical design are excluded. The fee will be renegotiated for design changes based on differing conditions from those defined by WSO.
- Property and right-of-way research and acquisition will be provided by GWA.
- Survey services are excluded. It is assumed that the existing site conditions can be prepared based on field hand measurements, utility locations from aboveground utility appurtenances, and asbuilt drawings.
- Construction Bid Support Services are excluded.
- Construction Management Services are excluded.

The fee will be adjusted accordingly if designs are needed at less than 30 sites or less than four different sets of contract documents are prepared for bidding. The fees for specifications and bid plans apply if the documents are combined into a set with improvements from the original Pressure Zone Realignment scope of work.

FEE SCHEDULE FOR ADDITIONAL DESIGN SERVICES

TASKS	TOTALS
Original Contract Amount	\$2,511,097
WSO fee and GHD markup	\$287,500



GHD Project Management and Coordination	\$14,800
GHD Construction Documents	\$52,900
• 4 sites at \$11,000 each	
 Enclosure Detailing \$4,000 	
 Specifications Additions \$2,500 	
• Cost Estimates \$2,400	
Subtotal Cost	\$355,200
Guam GRT (at 5.2%)	\$18,470
TOTAL CHANGE PROPOSAL COST	\$373,670
AMENDED CONTRACT AMOUNT	\$2,884,767

Work that exceeds the scope of this proposal will be brought to your attention for review, approval and fee adjustment. Work performed will be billed monthly based on the estimated percent complete. We stand ready to provide the professional services necessary to assist GWA in this endeavor.

Sincerely,

Aaron Sutton, PE, ENV SP

C Low

Project Manager

Attachments: WSO Phase 3 Water Loss Control Program Development Proposal, October, 2019

Cc: file

GUAM WATERWORKS AUTHORITY Phase 3 Water Loss Control Program Development

WATER SYSTEMS OPTIMIZATION, INC.



PROPOSAL SUBMISSION

OCTOBER, 2019

ELECTRONICALLY SUBMITTED

COVER LETTER

October 18, 2019

TO: GHD - Guam

Attn: Mr. Aaron Sutton, P. E. GHD Guam Office Manager

WSO

FROM: Water Systems Optimization, Inc.

131 Kissling Street San Francisco, CA 94103 Tel: 415-533-0419

Dear Mr. Sutton,

After successful completion of Phase 1 and 2 of the Guam Waterworks Authority (GWA) Water Loss Control Program we are pleased to submit this scope for Phase 3 as requested during recent meetings with GWA stakeholders.

Phases 1 and 2 have confirmed that there is a strong case for substantial cost recovery through the implementation of a comprehensive water loss reduction project in GWAs distribution network.

In Phase 3, WSO will develop a water loss control program for GWA based on the island-wide implementation of District Metered Areas, an approach proven successful during Phase 2. The aim is to provide a long-term, sustainable and holistic approach to monitoring and managing water losses within the GWA water supply and distribution network.

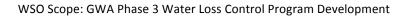
Our project team wholeheartedly believes that we are uniquely positioned to provide the best service to GWA and its customers. Water Systems Optimization (WSO) respectfully submits the enclosed scope with the intention that all of the required information is supplied. WSO will happily provide any further clarification if needed.

If you have any questions, please do not hesitate to contact me at (786) 877-5752 or by email at reinhard.sturm@wsoglobal.com.

Sincerely,

Reinhard Sturm

CEO/President – WSO





Contents

C	over Letter	. 2
1	Phase 3: Water Loss Control Program Development	. 3
	Project Approach & Understanding	. 3
2	Phase 3: Scope of Work	. 4
	Task 1: Review of Existing Plans and Models	. 4
	Task 1A: Zone Realignment Plan and Phasing	. 4
	Task 1B: Hydraulic Model	
	Task 1C: GIS	
	Task 1D: Pressure Reducing Valve (PRV) Rehabilitation / Replacement Plans and any other relevances	
	CIP projects	
	Task 2A: Desk Study	
	Task 2B: Site Visit to Potential DMA Inlet Locations	
	Task 2C: Site Visit to Potential DMA Boundary Locations	
	Task 2D: Site Visit all above-ground infrastructure in each potential DMA	
	Task 2E: Non-intrusive DMA Inflow Measurement and Preliminary Water Loss Assessment	. 6
	Task 2F: DMA Pressure Data Collection	. 6
	Task 2G: Zero Pressure Tests	. 6
	Task 3: Customer Identification per DMA	. 6
	Task 4: Identification of DMA Infrastructure Requirements	. 7
	Task 5: Prioritization of Proposed DMAs	. 7
	Task 6: Develop DMA Implementation Plan	. 7
	Task 7: Develop Draft Scopes for Implementation Project Contracting Elements	. 7
3	Project Management and Reporting	. 8
4	Project Schedule and Cost	. 9
	Project Schedule	. 9
	Project Cost	10
Α	ppendix A – Project Organizational Chart	11
_	AND OF TARKES	
	ABLE OF TABLES	
Ta	ble 1: Proposed Project Schedule, Organized by Task	. 9





1 Phase 3: Water Loss Control Program Development

Exhibit B

Project Approach & Understanding

During the Phase 2 Pilot Project, the direct measurement of water losses in three pilot temporary District Metered Areas (DMAs) supported and confirmed the results from the Phase 1 top-down water audit - that physical water loss from leaking pipes is the major component of water loss for GWA.

In Phase 3 WSO will develop a water loss control program for GWA based on the island-wide implementation of DMAs. The aim is to provide a long-term, sustainable and holistic approach to monitoring and managing water losses within the GWA water supply and distribution network.

DMAs allow the direct measurement of water losses within the water network and can be used to set targets for water loss reduction at the DMA, supply zone and system-wide level. Within each DMA, leak detection and repair will be carried out to reduce water losses from detectable leaks and, where necessary, pressure within the DMA will be managed downwards to further reduce losses from background leaks. A DMA monitoring system will provide for the automated calculation of monthly water loss volume within each DMA. This allows DMAs to be ranked in priority order according to their volume of water loss. The long-term aim will be to reduce the water loss volume in each DMA to the optimum economic level and to focus water loss control activity in those DMAs where water loss increases above the economic level. This approach will ensure that GWA reduces the current markedly high water-loss level and has in place a system to manage future water loss levels at the most economic level.

The requested services include the development of a DMA implementation program that takes into account the ongoing pressure zone realignment program and other relevant CIP and operational programs.

WSO proposes the following steps to develop a DMA-based water loss water management program for GWA.

- 1. Review existing zone realignment and CIP plans and hydraulic models.
- 2. Identify potential DMAs to provide maximum coverage of the water supply and distribution network.
- 3. Identify the GWA customers inside each potential DMA to assess for DMA size and water demand.
- 4. Identify DMA infrastructure requirements and costs including requirements for DMA meter points, chambers, boundary valves, telemetry/SCADA and pressure management.
- 5. Produce a prioritized ranking of potential DMAs by ease / least cost implementation.
- 6. Develop a phased DMA implementation plan (3 to 5-year plan).
- 7. Produce draft scopes for the various project implementation elements (design, construction and management).



2 Phase 3: Scope of Work

Exhibit B

Task 1: Review of Existing Plans and Models

Task 1A: Zone Realignment Plan and Phasing

Review Zone Realignment Plan

WSO will review the ongoing zone realignment plan to understand the current and proposed network configuration, as well as the associated realignment tasks (new PRVs etc.). WSO will also review the phasing of the zone realignment work in order to understand the sequence in which the zones are being realigned. This will feed into the later task where the DMA Implementation Plan is developed.

Task 1A outcomes:

- Understanding of the current and proposed network configuration
- Understanding of the order in which the pressure zones are being realigned

Task 1B: Hydraulic Model

Review Hydraulic Model Output

WSO will review the current hydraulic model of the GWA network, including the future scenarios that cover the pressure zone realignment. This will improve the understanding of how the current network configuration is performing and what effects the proposed pressure zone realignment work will have. The model can also be used to test the proposed DMAs that are identified in Task 2.

Task 1B outcomes:

- Utilization of the hydraulic model to assist in understanding the performance of the current network configuration
- Utilization of the hydraulic model to assist in understanding the performance improvements being brought about by the proposed pressure zone realignment work
- Prepare for utilization of the hydraulic model to test potential DMAs

Task 1C: GIS

Review current GIS records

Obtain latest GIS records for the pipe network and customer locations for DMA design.

Task 1C outcomes:

Utilization of GIS records for DMA design

Task 1D: Pressure Reducing Valve (PRV) Rehabilitation / Replacement Plans and any other relevant CIP projects

Review the PRV Rehabilitation / Replacement Plans

WSO will review GWAs plans for rehabilitation and/or replacement of PRVs and all other relevant CIP projects (pump station upgrades, new wells, etc.) to ensure these are taken into account in the DMA identification phase.



Task 1D outcomes:

Exhibit B

- Understanding of GWAs PRV rehabilitation / replacement plans
- Understanding of relevant CIP projects

Task 2: Identification of Potential DMAs

Task 2A: Desk Study

WSO will carry out a desk study utilizing the data and understanding gained in Task 1 to identify all the potential DMAs, including the potential DMA inlet points and boundaries. Each potential DMA will be tested using the hydraulic model to ensure that it can be implemented without impacting on service levels.

Task 2A outcomes:

Draft list of potential DMAs with inlet points and boundaries

Task 2B: Site Visit to Potential DMA Inlet Locations

WSO will carry out a site visit to all potential DMA inlet locations to identify the optimal DMA inlet meter point location.

Task 2B outcomes:

• DMA Inlet meter Location Point Plans.

Task 2C: Site Visit to Potential DMA Boundary Locations

The extent of each DMA boundary will be determined by inspection of the pressure zone details and the distribution network records. The location of any boundary valve will be identified. All boundary valves will be located and tested for operation including whether it can provide a water-tight shut when closed off and tested for operation. Should a boundary valve be found to be inoperable or passing, it will need to be replaced with a new boundary valve. Any boundary valve that cannot be located will need excavating to enable testing.

Task 2C outcomes:

 DMA boundary valve plans, including list of valves that need to be replaced and new valves that need to be installed

Task 2D: Site Visit all above-ground infrastructure in each potential DMA

The above-ground infrastructure (water tanks and pumping stations) in each DMA will be inspected to determine what additional measurement devices (water level, inlet and outlet flow) are required to ensure that the DMA water balance can be correctly calculated. This is particularly relevant for water tanks within a DMA where water storage increases / decreases must be recognized to correctly calculate water losses.

Task 2D outcomes:

 Identification of additional measurement requirements at above-ground infrastructure in each DMA



Exhibit B

Task 2E: Non-intrusive DMA Inflow Measurement and Preliminary Water Loss Assessment

Where possible, the DMA inflow will be measured using non-intrusive techniques (logging of existing meters and/or use of clamp-on ultrasonic flow meters). This will enable a preliminary water loss assessment for the potential DMA to be carried out.

Task 2E outcomes:

- DMA Inlet flow measurement (where possible)
- DMA Water Loss Assessment where inflow measurement is possible

Task 2F: DMA Pressure Data Collection

Pressure data will be collected in each potential DMA using both normal and high-frequency data loggers to assess the pressure profile and determine the scope for pressure management in the DMA.

Task 2E outcomes:

- DMA pressure data
- Identification of scope for pressure management in the DMA

Task 2G: Zero Pressure Tests

Where possible, a Zero Pressure Test (ZPT) will be carried out in the potential DMA. This entails closing the main inlet supply valve for the zone and recording the pressure at selected locations within the zone. All boundary valves will be manually sounded during the ZPT to make sure they close tightly and are not allowing water to pass into the zone. Should the zone fail the ZPT (positive pressure remains within the zone) then extensive investigations will be needed to locate the zone breach. Additional boundary valves may be required if zone breaches are identified.

Task 2E outcomes:

- Confirmed DMA boundary
- Need for additional boundary valves

Task 3: Customer Identification per DMA

WSO will utilize the existing GWA customer billing data to identify the number of customers and the current customer demand within each potential DMA. This will be used in the assessment of DMA water losses for those DMAs where temporary inflow measurement has been possible.

Task 3 outcomes:

- Number of customers in each potential DMA
- Current customer demand in each potential DMA



Exhibit B

Task 4: Identification of DMA Infrastructure Requirements

For each potential DMA, the infrastructure requirements needed to implement the DMA will be identified, catalogued and provisionally costed. These will include:

- Preliminary DMA meter point pipework design and costing
- Preliminary DMA meter point chamber design and costing
- DMA boundary valve locations, including preliminary design for additional vales, where necessary.
- Preliminary DMA telemetry / SCADA requirements
- Additional pressure management requirements

Task 4 outcomes:

Complete list of all DMA infrastructure requirements with preliminary design and costings

Task 5: Prioritization of Proposed DMAs

WSO will produce a priority ranking of the potential DMAs by ease of implementation and capital investment needed (least cost first). This will drive the DMA Implementation Plan with the DMAs that are easiest to implement and have lowest capital cost requirement being done first.

Task 5 outcomes:

Prioritized list of potential DMAs ranked by ease of implementation

Task 6: Develop DMA Implementation Plan

The prioritized list of potential DMAs will be used to develop a 3-year to 5-year DMA implementation plan. The plan will take into account the pressure zone realignment work. The plan will set out in detail the requirements for each DMA in terms of construction requirements, boundary valve operation, telemetry and SCADA requirements, and additional pressure management requirements.

Task 6 outcomes:

DMA implementation Plan

Task 7: Develop Draft Scopes for Implementation Project Contracting Elements

WSO will develop draft scope of works for the Implementation Project contracting elements.

Task 7 outcomes:

- Draft Scope for Construction Design and Specifications
- Draft Scope for Water Loss Control Management including DMA boundary implementation, leak detection, pressure management and ongoing monitoring of DMA water loss levels
- Draft Scope for Leak Repair works



3 PROJECT MANAGEMENT AND REPORTING

Exhibit B

In order to ensure that the project meets GWA WSD's expectations and timeline, the project team will schedule appropriate milestone meetings to discuss project findings and scheduling. In addition to the project milestone meetings, the project team will schedule individual meetings with various departments and stakeholders as necessary. Monthly progress reports will accompany the monthly invoice that WSO will prepare.

After completing all tasks, the project team will develop a final report that includes an executive summary, a description of the study process, all analyses conducted, and findings and recommendations for implementing GWA's water loss control program. Prior to submittal of the final report, WSO will prepare a draft report for GWA staff review and incorporate comments received from GWA in preparing the final report.

- Monthly invoicing and progress update
- Brief program report on water loss program recommendations
- Slide deck for presenting water loss program

4 Project Schedule and Cost

Project Schedule

WSO understands that time is of the essence for GWA, and we can guarantee that the project will be completed in the expected timeframe with all deliverables by June 30, 2020 assuming a project start date no later than January 1, 2020.

WSO will update GWA staff regularly with project findings and the status of each task underway. WSO will conduct milestone meetings to present and discuss project findings and adjust task schedules where necessary. WSO prides itself on being accessible and responsive – we will be in close communication to ensure the on-time and complete delivery of the project's objectives.

Additionally, WSO will schedule an in-person results presentation to discuss findings and recommendations.

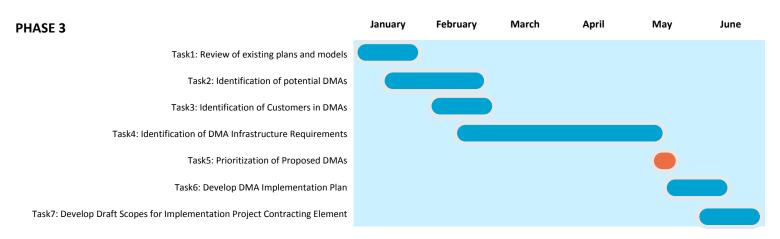


Table 1: Proposed Project Schedule, Organized by Task

Project Cost

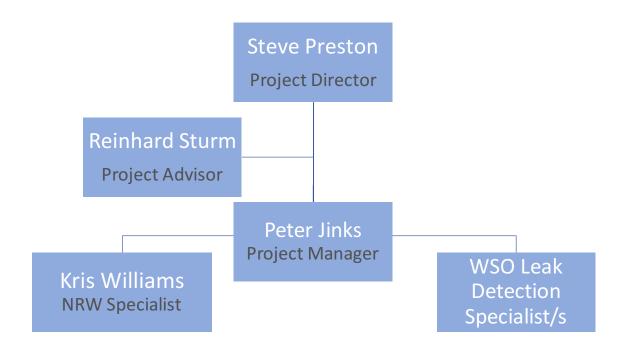
Phase 3 lump sum cost is \$250,000.

WSO will submit monthly invoices based on task percentage completion.

APPENDIX A – PROJECT ORGANIZATIONAL CHART

PHASE 3:

This phase of the project will be led by Steve Preston. Reinhard Sturm will assist in a project advisory role. Peter Jinks of WSO will serve as the project manager for this phase of the project. Peter will be based in Guam for the duration of the project. Peter will be assisted by Kris Williams on data intake and management. Kris Williams will mostly work remotely but it is planned for Kris or one of WSOs Leak Detection Specialists to be on site to assist Peter Jinks during the DMA pressure data collection task.





Gloria B. Nelson Public Service Building | 688 Route 15 | Mangilao, Guam 96913

Tel: (671) 300-6846

Issues for Decision

Resolution No. 13-FY2020

Relative to Authorizing the Modernizations of the Guam Waterworks Authority Enterprise Resource Planning System

What is the project's objective and is it necessary and urgent?

GWA first implemented JD Edwards (JDE) Enterprise Resource Planning system (ERP) in 1998 to manage day-to-day accounting, procurement and human resources business activities. The JDE World ERP will no longer be supported or enhanced by the vendor in April 2022. Over the years, GWA employees have developed manual workarounds using stand-alone software applications to perform tasks and create reports because of JDE World's limitations and its complicated and inefficient legacy green screen "command line interface. GWA requires a transformational ERP upgrade to automate and integrate business systems and processes that will improve employee productivity, more efficiently streamline operations and provide timely decision support information in order to achieve the objectives in the 2018 Water Resource Master Plan. GWA has evaluated JDE EnterpriseOne (E1) and determined it is a state-of-the-art ERP that provides all the tools necessary to transform to paperless digital business processes and integrate with other GWA business systems.

Where is the location?

The project will have two JD Edwards E1 database environments. One environment will reside in the Oracle Cloud in an Arizona data center and the second environment will reside in the Fadian data center. Toward the end of the project implementation, GWA will determine whether the production environment will reside in the Cloud or on-premise at Fadian. The disaster recovery environment will be located at the other location. The disaster recovery design will guarantee a Recovery Point Objective of 1 hour or less. The data replication between the production and backup environment is estimated to be a 15-minute delay.

How much will it cost? The proposal to modernize the GWA Enterprise Resource Planning system is ______. When will it be completed? The estimated project length is approximately seven months after PUC approval. If the contract is approved as part of the February 27, 2020 docket then the completion date would be January 2021. What is the funding source? GWA received a \$______ grant and will apply for an additional \$______ grant in April 2020 from the Office of Insular Affairs Technical Assistance Program. The terms of the

grant require GWA contribute not less than a 50% cost share toward the project. The source for the grant matching requirement is bond funds.

The RFP/BID responses (if applicable):

GWA was directed by Oracle to work with DXC Redrock, the only Platinum Partner contractor in the Western Pacific with a proprietary pre-built JDE E1 configuration and implementation plan for engineering and construction firms, to upgrade to E1. In December 2018, a sole source procurement was awarded for first phase of the E1 upgrade implementation labeled the "Discovery Phase." The Discovery Phase included defining scope for both a technical and transformational upgrade and provided several key project planning deliverables including pricing. In October 2019, DXC Red Rock provided pricing for their proprietary product Red Projects to implement a transformational upgrade that could be completed within (7) seven months.

CONSOLIDATED COMMISSION ON UTILITIES

Guam Power Authority | Guam Waterworks Authority P.O. Box 2977 Hagatna, Guam 96932 | (671)649-3002 | guamccu.org

GWA RESOLUTION NO. 13-FY2020

RELATIVE TO AUTHORIZING THE MODERNIZATIONS OF THE GUAM WATERWORKS AUTHORITY ENTERPRISE RESOURCE PLANNING SYSTEM

WHEREAS, under 12 G.C.A. § 14105, the Consolidated Commission on Utilities ("CCU") has plenary authority over financial, contractual, and policy matters relative to the Guam Waterworks Authority ("GWA"); and

WHEREAS, the Guam Waterworks Authority ("GWA") is a Guam Public Corporation established and existing under the laws of Guam; and

WHEREAS, GWA first implemented JD Edwards (JDE) Enterprise Resource Planning system (ERP) in 1998 and continues to use the JDE World ERP which will no longer be supported or enhanced by the vendor in April 2022; and

WHEREAS, over the years, GWA employees have developed manual workarounds using stand-alone software applications to perform tasks because of JDE World's limitations and its complicated and inefficient legacy green screen "command line interface;" and

WHEREAS, GWA requires a transformational ERP upgrade to automate and integrate business systems and processes that will improve employee productivity, more efficiently streamline operations and provide timely decision support information in order to achieve the objectives in the 2018 Water Resource Master Plan; and

WHEREAS, Oracle Corporation purchased JDE and agreed to allow GWA to migrate JDE World licenses to its new, modern, browser-based digital platform, JDE EnterpriseOne, with

1	enhanced features and functions including mobility, robotics processing and user defined
2	customization; and
3	
4	WHEREAS, GWA has evaluated JDE EnterpriseOne and determined it is a state-of-the
5	art ERP that provides all the tools necessary to transform to paperless digital business processe
6	and integrate with other GWA business systems; and
7	
8	WHEREAS, independent 3rd party research estimates the typical cost for a mid-size
9	business transformational ERP upgrade is between 3% and 6% of annual revenue. For GWA
10	this is \$3.3 to \$7.4 million; and
11	
12	WHEREAS, GWA is requesting authorization for expenditure to purchase additiona
13	licenses, support, infrastructure and professional services from Oracle Corporation and Rec
14	Rock; and
15	WHEREAS, GWA is anticipating the cost of the implementation of the upgrade and
16	licenses at a total cost of \$; and
17	,
18	WHEREAS, GWA received a \$ grant and will apply for an additiona
19	\$ grant in April 2020 from the Office of Insular Affairs Technical Assistance Progran
21	for the JDE EnterpriseOne upgrade; and
22	
23	WHEREAS, the terms of the grant require GWA contribute not less than a 50% cos
24	share toward the project. The source of the grant matching requirement is bond funds; and
25	
26	NOW BE IT THEREFORE RESOLVED, the Consolidated Commission on Utilitie
27	does hereby approve the following:
28	1. The recitals set forth above hereby constitute the findings of the CCU.
29	2. The CCU finds that the terms of the proposal submitted by Red Rock
30	Consulting Pty Ltd are fair and reasonable.
31	3. The CCU hereby authorizes the management of GWA to accept the bid from
32	Red Rock Consulting Pty Ltd.

1	4. The CCU hereby further contract with Red Rock	er authorizes the management of GWA to enter into a
2		er authorizes the management of GWA to enter into a
4		Rock Consulting Pty Ltd. In the amount of
5		S ,
6	6. The CCU hereby appro	ves the funding total of
7	7. The CCU hereby appro	oves the use of funding sources from the following CIP
8	line items and Office of	f Insular Affairs Grants:
9	• CIP PW	XX-XX:
10	• CDFA N	Number 15.875, Technical Assistance Program
11		
12		ertified and the Board Secretary attests to the adoption
13	of this Resolution.	
14	DIII V AND DECIH ADI V ADO	OPTED , this 28 th day of January, 2020.
15	DOLI AND REGULARLI ADO	of TED, this 28 day of January, 2020.
16	Certified by:	Attested by:
17		
18		
20	JOSEPH T. DUENAS	MICHAEL T. LIMTIACO
21	Chairperson	Secretary
22		
23		
24		
25		
26		
27		
28		
29		
30		
31		
32		
		3

		C	CO Regular Meeting January 28, 2020 - GWA
1			SECRETARY'S CERTIFICATE
2			
3			o, Board Secretary of the Consolidated Commission on Utilities a ature above do hereby certify as follows:
5			l, true and accurate copy of the resolution duly adopted at a regula
6			pers of the Guam Consolidated Commission on Utilities, duly and properly noticed and advertised at which meeting a quorum was
7			ers who were present voted as follows:
8			
9			
10		AYES:	
11		NAYS:	
12 13		ABSTENTIONS:	
14		ABSENT:	
15	///		
16			
17	///		
18			
19			
20	///		
21			
22			
23			
24			
25			
26			
27			
28 29			
30			
31			
32			
			4



Gloria B. Nelson Public Service Building | 688 Route 15 | Mangilao, Guam 96913
Tel: (671) 300-6846

Issues for Decision

Resolution No. 14-FY2020

Relative to Approval of fund increase to the Construction Management Contract for the Route 4 Relief Sewerline Rehabilitation and Replacement Construction Contract with EMPSCO Engineering Consultants.

What is the project's objective and is it necessary and urgent?

The objective of this project is to improve the sewer collection system, which included repairing and/or replacing sewer manholes and over 4,200 linear feet of gravity sewer line along Route 4 and Route 1 in the village of Agana. These sewer infrastructure elements have been identified by GWA, through an SSES investigation, to be subjected to either inactivity due to incomplete construction work or excessive infiltration and inflow (I&I). Successful completion of this project will result in proper maintenance and operation of the sewer collection system and USEPA agree that efforts to rehabilitate, repair or replace the sewer line are necessary. The construction management services are required for the duration of the project which is expected to be completed in June 2020.

Where is the project located?

This project is located along Route 4 and Route 1, from the base of the hill near well A-23 in Agana to the Agana Main Pump Station. Construction activities will be limited to the government easements of the sewer infrastructure elements.

How much will it cost?

GWA management is seeking funding increase for the construction management services contract with EMPSCO for an additional not-to-exceed amount of Two Hundred Thirty Thousand Seven Hundred Fifty-Nine Dollars and Sixty-Two Cents (\$230,759.62), which brings the total authorized funding to a maximum not-to-exceed amount of Nine Hundred Thirty-Three Thousand Four Hundred Thirty-Seven Dollars and Seventy-Five Cents (\$933,437.75).

When will it be completed?

The construction is estimated to be completed by June 2020.

What is the funding source?

The funding for this project will be from USEPA SRF Grant Funds and, if necessary, GWA Bond Funds with a maximum project budget of Nine Hundred Thirty-Three Thousand Four Hundred Thirty-Seven Dollars and Seventy-Five Cents (\$933,437.75).



GWA RESOLUTION NO. 14-FY2020

RELATIVE TO APPROVAL OF FUND INCREASE TO THE CONSTRUCTION MANAGEMENT CONTRACT FOR THE ROUTE 4 RELIEF SEWERLINE REHABILITATION AND REPLACEMENT PROJECT S15-006-EPA

WHEREAS, under 12 G.C.A. § 14105, the Consolidated Commission on Utilities ("CCU") has plenary authority over financial, contractual and policy matters relative to the Guam Waterworks Authority ("GWA"); and

WHEREAS, the Guam Waterworks Authority is a Guam Public Corporation established and existing under the laws of Guam; and

WHEREAS, GWA has received a grant from USEPA under the State Revolving Fund program to improve the sewer collection system, which included over 4,200 linear feet of gravity sewer line along Route 4 and Route 1, from the base of the hill near well A-23 in Agana to the Agana Main Pump Station; and

WHEREAS, the gravity sewer line noted above has a section that has been inactive since its original installation due to incomplete construction work, and sections that need repair due to high infiltration and inflow (I/I), and the intent of this project is to rehabilitate, repair or replace these sections; and

WHEREAS, in September 2018 GWA management executed two (2) separate construction contracts (Exhibit A and Exhibit B) to rehabilitate the Route 4 Relief Sewerline, the first (Exhibit A) with ProPacific Builder Corporation (PPBC), and the second (Exhibit B) with Insituform Technologies LLC (Insituform); and

WHEREAS, to provide construction management (CM) services on both construction contracts, in June 2018 GWA management entered into a contract with EMPSCO Engineering Consultants (EMPSCO) (Exhibit C) in the amount of Seven Hundred Two Thousand Six Hundred Seventy-Eight Dollars and Thirteen Cents (\$702,678.13); and

WHEREAS, while both construction contractors received the Notice to Proceed by September 2018 (Exhibit D), the start of construction was delayed due to complications with obtaining approvals during the permitting process; and

WHEREAS, due to permitting delays, time restrictions enforced on construction work hours, and coordination between contractors, the estimated time to construction completion has extended to June 2020, and as such the CM services are anticipated to be required through June 2020; and

WHEREAS, GWA has negotiated with EPMSCO for a fee proposal to provide continued construction management services on both construction contracts through June 2020 on a Time and Materials basis; and

WHEREAS, GWA Management seeks CCU approval of EMPSCO's bid proposal for additional construction management services funding with a not-to-exceed amount of Two Hundred Thirty Thousand Seven Hundred Fifty-Nine Dollars and Sixty-Two Cents (\$230,759.62), to bring the total authorized funding amount to Nine Hundred Thirty-Three Thousand Four Hundred Thirty-Seven Dollars and Seventy-Five Cents (\$933,437.75) (Exhibit E); and

WHEREAS, funding for this project will be from the USEPA State Revolving Fund and, if necessary, GWA Bond funds with an estimated project budget Nine Hundred Thirty-Three Thousand Four Hundred Thirty-Seven Dollars and Seventy-Five Cents (\$933,437.75); and

NOW BE IT THEREFORE RESOLVED, the Consolidated Commission on Utilities does hereby approve the following:

1. The recitals set forth above hereby constitute the findings of the CCU.

AGREEMENT BETWEEN OWNER AND CONTRACTOR FOR CONSTRUCTION CONTRACT (STIPULATED PRICE)

THIS AGREEMENT is by and between the Guam Waterworks Authority ("Owner") and ProPacific Builder Corporation ("Contractor").

Owner and Contractor hereby agree as follows:

ARTICLE 1 - WORK

1.01 Contractor shall complete all Work as specified or indicated in the Contract Documents. The Work is generally described as follows:

Work under Schedule A consists of replacing 24" Spirolite pipe with 30" PVC pipe, installation of new 18" PVC pipe intertie, construction of precast concrete manholes, sewer manhole rehabilitation with epoxy coating, channel construction, disconnection and reconnection of lateral sewer pipes, abandoning existing sewer pipes and providing temporary bypass and traffic control as necessary to complete the rehabilitation and replacement work.

ARTICLE 2 – THE PROJECT

2.01 The Project, of which the Work under the Contract Documents is a part, is generally described as follows: Route 4 Relief Sewer Line Rehabilitation and Replacement (Re-Bid); GWA Project No. S15-006-EPA.

ARTICLE 3 - ENGINEER

- 3.01 The part of the Project that pertains to the Work has been designed by AECOM.
- 3.02 The Owner has retained EMPSCO Engineering Consultants ("Engineer") to act as Owner's representative, assume all duties and responsibilities, and have the rights and authority assigned to Engineer in the Contract Documents in connection with the completion of the Work in accordance with the Contract Documents.

ARTICLE 4 – CONTRACT TIMES

- 4.01 Time of the Essence
 - A. All time limits for Milestones, if any, Substantial Completion, and completion and readiness for final payment as stated in the Contract Documents are of the essence of the Contract.
- 4.02 Contract Times: Days
 - A. The Work for the Base Bid contains two schedules, Schedule A and Schedule B. Contract Times will be awarded separately as indicated below under Schedule A and Schedule B. One contract will be awarded to the lowest responsive and responsible bidder for Schedule A and one contract will be awarded to the lowest responsive and responsible bidder for Schedule B. If the same contractor is the lowest responsive and responsible bidder for both Schedules A and B, one contract will be awarded for all the work under Schedules A and B.

Section 00520 Agreement

- For a separate contract for Schedule A, the Work for the Schedule A Base Bid will be substantially completed within 450 days after the date when the Contract Times commence to run as provided in Paragraph 4.01 of the General Conditions and completed and ready for final payment in accordance with Paragraph 15.06 of the General Conditions within 480 days after the date when the Contract Times commence to run.
- B. Parts of the Work shall be substantially completed on or before the following Milestone(s):
 - Milestone 1 [event & date/days] NA
 - 2. Milestone 2 [event & date/days] NA
 - Milestone 3 [event & date/days] NA

4.03 Liquidated Damages

- A. Contractor and Owner recognize that time is of the essence as stated in Paragraph 4.01 above and that Owner will suffer financial and other losses if the Work is not completed and Milestones not achieved within the times specified in Paragraph 4.02 above, plus any extensions thereof allowed in accordance with the Contract. The parties also recognize the delays, expense, and difficulties involved in proving in a legal or arbitration proceeding the actual loss suffered by Owner if the Work is not completed on time. Accordingly, instead of requiring any such proof, Owner and Contractor agree that as liquidated damages for delay (but not as a penalty):
 - Substantial Completion: Contractor shall pay Owner \$3,000.00 for each day that expires after the time (as duly adjusted pursuant to the Contract) specified in Paragraph 4.02.A above for Substantial Completion until the Work is substantially complete.
 - Completion of Remaining Work: After Substantial Completion, if Contractor shall neglect, refuse, or fail to complete the remaining Work within the Contract Times (as duly adjusted pursuant to the Contract) for completion and readiness for final payment, Contractor shall pay Owner \$3,000.00 for each day that expires after such time until the Work is completed and ready for final payment.
 - 3. Liquidated damages shall be assessed against the Contractor(s) separately for the work performed under Schedule A and the work performed under Schedule B.
 - 4. Liquidated damages for failing to timely attain Substantial Completion and final completion are not additive and will not be imposed concurrently.
 - 5. Milestones: Contractor shall pay Owner \$ NA for each day that expires after the time (as duly adjusted pursuant to the Contract) specified above for achievement of Milestone 1, until Milestone 1 is achieved.

4.04 Special Damages

A. In addition to the amount provided for liquidated damages, Contractor shall reimburse Owner (1) for any fines or penalties imposed on Owner as a direct result of the Contractor's failure to attain Substantial Completion according to the Contract Times, and (2) for the actual costs reasonably incurred by Owner for engineering, construction observation, inspection, and administrative services needed after the time specified in Paragraph 4.02 for Substantial Completion (as duly adjusted pursuant to the Contract), until the Work is substantially complete.

Section 00520 Agreement B. After Contractor achieves Substantial Completion, if Contractor shall neglect, refuse, or fail to complete the remaining Work within the Contract Times, Contractor shall reimburse Owner for the actual costs reasonably incurred by Owner for engineering, construction observation, inspection, and administrative services needed after the time specified in Paragraph 4.02 for Work to be completed and ready for final payment (as duly adjusted pursuant to the Contract), until the Work is completed and ready for final payment.

ARTICLE 5 - CONTRACT PRICE

- 5.01 Owner shall pay Contractor for completion of the Work in accordance with the Contract Documents the amounts that follow, subject to adjustment under the Contract:
 - A. For all Work under Schedule A Base Bid other than Unit Price Work, a lump sum of: \$Three Million Four Hundred Seven Thousand Eight Hundred Forty Eight US Dollars (\$3,407,848.00).

All specific cash allowances are included in the above price in accordance with Paragraph 13.02 of the General Conditions.

B. For all Unit Price Work, an amount equal to the sum of the extended prices (established for each separately identified item of Unit Price Work by multiplying the unit price times the actual quantity of that item):

Unit Price Work					
Item No.	Description	Unit	Estimated Quantity	Unit Price	Extended Price
	l Extended Prices for Unit Price actual quantities)	Work (subj	ect to final adju	ıstment	\$

The extended prices for Unit Price Work set forth as of the Effective Date of the Contract are based on estimated quantities. As provided in Paragraph 13.03 of the General Conditions, estimated quantities are not guaranteed, and determinations of actual quantities and classifications are to be made by Engineer.

- C. Total of Schedule A Lump Sum Amount and Unit Price Work (subject to final Unit Price adjustment) \$3,407,848.00.
- D. For all Work, at the prices stated in Contractor's Bid, attached hereto as an exhibit.

ARTICLE 6 – PAYMENT PROCEDURES

- 6.01 Submittal and Processing of Payments
 - A. Contractor shall submit Applications for Payment in accordance with Article 15 of the General Conditions. Applications for Payment will be processed by Engineer as provided in the General Conditions.

Section 00520 Agreement Page 3

6.02 Progress Payments; Retainage

- A. Owner shall make progress payments on account of the Contract Price on the basis of Contractor's Applications for Payment on or about the 15th day of each month during performance of the Work as provided in Paragraph 6.02.A.1 below, provided that such Applications for Payment have been submitted in a timely manner and otherwise meet the requirements of the Contract. All such payments will be measured by the Schedule of Values established as provided in the General Conditions (and in the case of Unit Price Work based on the number of units completed) or, in the event there is no Schedule of Values, as provided elsewhere in the Contract.
 - Prior to Substantial Completion, progress payments will be made in an amount equal
 to the percentage indicated below but, in each case, less the aggregate of payments
 previously made and less such amounts as Owner may withhold, including but not
 limited to liquidated damages, in accordance with the Contract
 - a. 90 percent of Work completed (with the balance being retainage). And
 - b. <u>90</u> percent of cost of materials and equipment not incorporated in the Work (with the balance being retainage).
- B. Upon Substantial Completion, Owner shall pay an amount sufficient to increase total payments to Contractor to 100 percent of the Work completed, less such amounts set off by Owner pursuant to Paragraph 15.01.E of the General Conditions, and less 200 percent of Engineer's estimate of the value of Work to be completed or corrected as shown on the punch list of items to be completed or corrected prior to final payment.

6.03 Final Payment

A. Upon final completion and acceptance of the Work in accordance with Paragraph 15.06 of the General Conditions, Owner shall pay the remainder of the Contract Price as recommended by Engineer as provided in said Paragraph 15.06.

ARTICLE 7 - INTEREST

7.01 All amounts not paid when due shall bear interest at the rate of 6 percent per annum.

ARTICLE 8 – CONTRACTOR'S REPRESENTATIONS

- 8.01 In order to induce Owner to enter into this Contract, Contractor makes the following representations:
 - A. Contractor has examined and carefully studied the Contract Documents, and any data and reference items identified in the Contract Documents.
 - B. Contractor has visited the Site, conducted a thorough, alert visual examination of the Site and adjacent areas, and become familiar with and is satisfied as to the general, local, and Site conditions that may affect cost, progress, and performance of the Work.
 - C. Contractor is familiar with and is satisfied as to all Laws and Regulations that may affect cost, progress, and performance of the Work.
 - D. Contractor has carefully studied all: (1) reports of explorations and tests of subsurface conditions at or adjacent to the Site and all drawings of physical conditions relating to existing surface or subsurface structures at the Site that have been identified in the

Section 00520 Agreement Page 4

Supplementary Conditions, especially with respect to Technical Data in such reports and drawings, and (2) reports and drawings relating to Hazardous Environmental Conditions, if any, at or adjacent to the Site that have been identified in the Supplementary Conditions, especially with respect to Technical Data in such reports and drawings.

- E. Contractor has considered the information known to Contractor itself; information commonly known to contractors doing business in the locality of the Site; information and observations obtained from visits to the Site; the Contract Documents; and the Site-related reports and drawings identified in the Contract Documents, with respect to the effect of such information, observations, and documents on (1) the cost, progress, and performance of the Work; (2) the means, methods, techniques, sequences, and procedures of construction to be employed by Contractor; and (3) Contractor's safety precautions and programs.
- F. Based on the information and observations referred to in the preceding paragraph, Contractor agrees that no further examinations, investigations, explorations, tests, studies, or data are necessary for the performance of the Work at the Contract Price, within the Contract Times, and in accordance with the other terms and conditions of the Contract.
- G. Contractor is aware of the general nature of work to be performed by Owner and others at the Site that relates to the Work as indicated in the Contract Documents.
- H. Contractor has given Engineer written notice of all conflicts, errors, ambiguities, or discrepancies that Contractor has discovered in the Contract Documents, and the written resolution thereof by Engineer is acceptable to Contractor.
- I. The Contract Documents are generally sufficient to indicate and convey understanding of all terms and conditions for performance and furnishing of the Work.
- J. Contractor's entry into this Contract constitutes an incontrovertible representation by Contractor that without exception all prices in the Agreement are premised upon performing and furnishing the Work required by the Contract Documents.

ARTICLE 9 – CONTRACT DOCUMENTS

۵	Λ1	Contante

A.

The	The Contract Documents consist of the following:	
1.	This Agreement (pages 1 to <u>8</u> , inclusive).	
2.	Performance bond (pages 1 to 3 , inclusive).	
3.	Payment bond (pages <u>1</u> to <u>3</u> , inclusive).	
4.	Other bonds.	
	a (pages to, inclusive).	
5.	General Conditions (pages <u>1</u> to <u>65</u> , inclusive).	
6.	Supplementary Conditions (pages <u>1</u> to <u>18</u> , inclusive).	
7.	Specifications as listed in the table of contents of the Project Manual. $\label{eq:project} % \begin{center} $	
8.	The Drawings listed on the attached sheet index.	
9.	Addenda (numbers <u>1</u> to <u>4</u> , inclusive).	
10.	Exhibits to this Agreement (enumerated as follows):	

Section 00520 Agreement Contractor's Bid (pages <u>1</u> to <u>10</u>, inclusive).

NOTE(S) TO USER:

- 11. The following which may be delivered or issued on or after the Effective Date of the Contract and are not attached hereto:
 - a. Notice to Proceed.
 - b. Work Change Directives.
 - c. Change Orders.
 - d. Field Orders.
- B. The documents listed in Paragraph 9.01.A are attached to this Agreement (except as expressly noted otherwise above).
- C. There are no Contract Documents other than those listed above in this Article 9.
- D. The Contract Documents may only be amended, modified, or supplemented as provided in the General Conditions.

ARTICLE 10 - MISCELLANEOUS

10.01 Terms

A. Terms used in this Agreement will have the meanings stated in the General Conditions and the Supplementary Conditions.

10.02 Assignment of Contract

A. Unless expressly agreed to elsewhere in the Contract, no assignment by a party hereto of any rights under or interests in the Contract will be binding on another party hereto without the written consent of the party sought to be bound; and, specifically but without limitation, money that may become due and money that is due may not be assigned without such consent (except to the extent that the effect of this restriction may be limited by law), and unless specifically stated to the contrary in any written consent to an assignment, no assignment will release or discharge the assignor from any duty or responsibility under the Contract Documents.

10.03 Successors and Assigns

A. Owner and Contractor each binds itself, its successors, assigns, and legal representatives to the other party hereto, its successors, assigns, and legal representatives in respect to all covenants, agreements, and obligations contained in the Contract Documents.

10.04 Severability

A. Any provision or part of the Contract Documents held to be void or unenforceable under any Law or Regulation shall be deemed stricken, and all remaining provisions shall continue to be valid and binding upon Owner and Contractor, who agree that the Contract Documents shall be reformed to replace such stricken provision or part thereof with a valid and enforceable provision that comes as close as possible to expressing the intention of the stricken provision.

10.05 Contractor's Certifications

- A. Contractor certifies that it has not engaged in corrupt, fraudulent, collusive, or coercive practices in competing for or in executing the Contract. For the purposes of this Paragraph 10.05:
 - 1. "corrupt practice" means the offering, giving, receiving, or soliciting of any thing of value likely to influence the action of a public official in the bidding process or in the Contract execution;
 - "fraudulent practice" means an intentional misrepresentation of facts made (a) to
 influence the bidding process or the execution of the Contract to the detriment of
 Owner, (b) to establish Bid or Contract prices at artificial non-competitive levels, or (c)
 to deprive Owner of the benefits of free and open competition;
 - 3. "collusive practice" means a scheme or arrangement between two or more Bidders, with or without the knowledge of Owner, a purpose of which is to establish Bid prices at artificial, non-competitive levels; and
 - 4. "coercive practice" means harming or threatening to harm, directly or indirectly, persons or their property to influence their participation in the bidding process or affect the execution of the Contract.

10.06 Other Provisions

A. Owner stipulates that if the General Conditions that are made a part of this Contract are based on EJCDC® C-700, Standard General Conditions for the Construction Contract, published by the Engineers Joint Contract Documents Committee®, and if Owner is the party that has furnished said General Conditions, then Owner has plainly shown all modifications to the standard wording of such published document to the Contractor, through a process such as highlighting or "track changes" (redline/strikeout), or in the Supplementary Conditions.

OWNER:		CONTRACTOR:
Guam Waterworks	Authority //	ProPacific Builder Corporation
By: MIGUEL . B	ORDALLO, P.E.	By: JEAN YEON YU
Title: General Mar	nager	Title: President
		(If Contractor is a corporation, a partnership venture, attach evidence of auth@rity to sign
Attest:	2 span	Attest: Kate Tusi kyroni
Title: Legal	sect etary II	Title: <u>office Manager</u>
Address for giving no	tices:	Address for giving notices:
Gloria B Nelson Pub	lic Service Building	750 Route 8
688 Route 15		Suite 202, Hanam Plaza
Mangilao Guam 969	13	Barrigada, Guam 96913
		License No.: 5135 Certificate No.: C-0518-0147
		(where applicable)
to sign. If Owner is a pu	on, attach evidence of autho blic body, attach evidence o solution or other document f this Agreement.)	f
to sign. If Owner is a pu authority to sign and re	blic body, attach evidence o solution or other document f this Agreement.)	ority of
to sign. If Owner is a pu authority to sign and re authorizing execution o CERTIFIED FUNDS AV By:	blic body, attach evidence of solution or other document of this Agreement.) AILABLE:	APPROVED AS TO FORM: By:
to sign. If Owner is a pu authority to sign and re authorizing execution o CERTIFIED FUNDS AV By: GREG P. CRU	blic body, attach evidence of solution or other document of this Agreement.) AILABLE:	APPROVED AS TO FORM: By: KELLY O. CLARK
to sign. If Owner is a pu authority to sign and re authorizing execution o CERTIFIED FUNDS AV By: GREG P. CRU	blic body, attach evidence of solution or other document of this Agreement.) AILABLE:	APPROVED AS TO FORM: By:
to sign. If Owner is a pu authority to sign and re authorizing execution o CERTIFIED FUNDS AV By: GREG P. CRU	blic body, attach evidence of solution or other document of this Agreement.) AILABLE:	APPROVED AS TO FORM: By: KELLY O. CLARK
to sign. If Owner is a purauthority to sign and reauthorizing execution of CERTIFIED FUNDS AV. By: GREG P. CRU GWA Chief Fi	blic body, attach evidence of solution or other document of this Agreement.) AILABLE:	APPROVED AS TO FORM: By: KELLY O. CLARK GWA General Counsel
to sign. If Owner is a purauthority to sign and reauthority to sign and reauthorizing execution of CERTIFIED FUNDS AVBY: GREG P. CRU GWA Chief Fi	blic body, attach evidence of solution or other document of this Agreement.) AILABLE: Z Inancial Officer	APPROVED AS TO FORM: By: KELLY O. CLARK GWA General Counsel
to sign. If Owner is a purauthority to sign and reauthority to sign and reauthorizing execution of CERTIFIED FUNDS AVBY: GREG P. CRUGWA Chief Finance: Contract Amount:	solution or other document f this Agreement.) AILABLE: Inancial Officer \$3,407,848.00	APPROVED AS TO FORM: By: KELLY O. CLARK GWA General Counsel
to sign. If Owner is a purauthority to sign and reauthority to sign and reauthorizing execution of CERTIFIED FUNDS AVBY: GREG P. CRUGWA Chief Fith Contract Amount: Contingency:	solution or other document f this Agreement.) AILABLE: inancial Officer \$3,407,848.00 \$340,784.80 \$3,748,632.80	APPROVED AS TO FORM: By: KELLY O. CLARK GWA General Counsel

205

Agreement

EXHIBIT A

BID FORM

ARTICLE 1 - BID RECIPIENT

1.01 This Bid is submitted to:

Guam Waterworks Authority
Engineering Division, Room 202
Gloria B. Nelson Public Service Building
688 Route 15
Mangilao, Guam 96913

1.02 The undersigned Bidder proposes and agrees, if this Bid is accepted, to enter into a Contract with Buyer in the form included in the Bidding Documents to furnish the Goods and Special Services as specified or indicated in the Bidding Documents, for the prices and within the times indicated in this Bid, and in accordance with the other terms and conditions of the Bidding Documents.

ARTICLE 2 - BIDDER'S ACKNOWLEDGMENTS

2.01 Bidder accepts all of the terms and conditions of the Instructions to Bidders, including without limitation those dealing with the disposition of Bid security. This Bid will remain subject to acceptance for 60 days after the Bid opening, or for such longer period of time that Bidder may agree to in writing upon request of Buyer.

ARTICLE 3 - BIDDER'S REPRESENTATIONS

- 3.01 In submitting this Bid, Bidder represents that:
 - A. Bidder has examined and carefully studied the Bidding Documents, the related data identified in the Bidding Documents, and the following Addenda, receipt of which is hereby acknowledged:

Addendum No.	Addendum Date		
Addendum No. 1	April 19, 2018		
Addendum No. 2	April 26, 2018		
Addendum No. 3	May 15, 2018		
Addendum No. 4	May 18, 2018		

B. Bidder has visited the Point of Destination and site where the Goods are to be installed or Special Services will be provided and become familiar with and is satisfied as to the <u>observable</u> local conditions that may affect cost, progress, or the furnishing of Goods and Special Services, if required to do so by the Bidding Documents, or if, in Bidder's judgment, any local condition may affect cost, progress, or the furnishing of Goods and Special Services.

EJCDC P-400, Suggested Bid Form for Procurement Contracts.

Copyright © 2010 National Society of Professional Engineers, American Council of Engineering Companies,
American Society of Civil Engineers, and Associated General Contractors of America. All rights reserved.

Page 2

- C. Bidder is familiar with and is satisfied as to all Laws and Regulations in effect as of the date of the Bid that may affect cost, progress, and the furnishing of Goods and Special Services.
- D. Bidder has carefully studied, considered, and correlated the information known to Bidder; information commonly known to sellers of similar goods doing business in the locality of the Point of Destination and the site where the Goods will be installed or where Special Services will be provided; information and observations obtained from Bidder's visits, if any, to the Point of Destination and the site where the Goods will be installed or Special Services will be provided; and any reports and drawings identified in the Bidding Documents regarding the Point of Destination and the site where the Goods will be installed or where Special Services will be provided, with respect to the effect of such information, observations, and documents on the cost, progress, and performance of Seller's obligations under the Bidding Documents.
- E. Bidder has given Engineer written notice of all conflicts, errors, ambiguities, and discrepancies that Bidder has discovered in the Bidding Documents, and the written resolution (if any) thereof by Engineer is acceptable to Bidder.
- F. The Bidding Documents are generally sufficient to indicate and convey understanding of all terms and conditions for furnishing the Goods and Special Services for which this Bid is submitted.

ARTICLE 4 - BIDDER'S CERTIFICATIONS

4.01 Bidder certifies that:

- A. This Bid is genuine and not made in the interest of or on behalf of any undisclosed individual or entity and is not submitted in conformity with any collusive agreement or rules of any group, association, organization, or corporation;
- Bidder has not directly or indirectly induced or solicited any other Bidder to submit a false or sham Bid;
- C. Bidder has not solicited or induced any individual or entity to refrain from bidding; and
- D. Bidder has not engaged in corrupt, fraudulent, collusive, or coercive practices in competing for the Contract. For the purposes of this Paragraph 4.01.D:
 - "corrupt practice" means the offering, giving, receiving, or soliciting of anything of value likely to influence the action of a public official in the bidding process;
 - "fraudulent practice" means an intentional misrepresentation of facts made (a) to influence the bidding process to the detriment of Buyer, (b) to establish bid prices at artificial non-competitive levels, or (c) to deprive Buyer of the benefits of free and open competition;
 - 3. "collusive practice" means a scheme or arrangement between two or more Bidders, with or without the knowledge of Buyer, a purpose of which is to establish bid prices at artificial, non-competitive levels; and

EJCDC P-400, Suggested Bid Form for Procurement Contracts.

Copyright © 2010 National Society of Professional Engineers, American Council of Engineering Companies, American Society of Civil Engineers, and Associated General Contractors of America. All rights reserved.

Page 3

4. "coercive practice" means harming or threatening to harm, directly or indirectly, persons or their property to influence their participation in the bidding process.

ARTICLE 5 - BASIS OF BID AND AWARD OF CONTRACTS

This contract is a multi-award contract through which more than one contract may be awarded through this solicitation. The Bid Schedule contains two schedules, Schedule A and Schedule B. Bidder will furnish the Goods and Special Services in accordance with the Contract Documents for the prices indicated under this article. The Bidder can elect to provide prices under Schedule A or Schedule B or both schedules. Bids must include all items under Schedule A or Schedule B, or both Schedule A and B. Each of Schedules A and B comprise Base Bid items and Additive Bid items. The Bidder shall provide base bid and additive bid(s) prices under each elected schedule.

Bids shall be evaluated by Schedule. Each of Schedules A and B shall be evaluated separately. The lowest responsive and responsible bidder shall be determined for each of Schedule A and Schedule B. Separate contracts will be awarded under Schedule A and Schedule B. One contract will be awarded to the lowest responsive and responsible bidder for Schedule A and one contract will be awarded to the lowest responsive and responsible bidder for Schedule B. If the same contractor is the lowest responsive and responsible bidder for both Schedules A and B, one contract for all the work under Schedules A and B will be awarded.

SCHEDULE A - Base Bid

Description of Work: Work consists of replacing 24" Spirolite pipe with 30" PVC pipe, installation of new 18" PVC pipe intertie, construction of precast concrete manholes, sewer manhole rehabilitation with epoxy coating, channel construction, disconnection and re-connection of lateral sewer pipes, abandoning existing sewer pipes and providing temporary bypass and traffic control as necessary to complete the rehabilitation and replacement work.

provid	providing temporary bypass and tranic control as necessary to complete the renabilitation and rep		EDULE A – Base Bid		
Item No.	Description	Unit	Unit Price	Qty	Bid Amount
1	Mobilization and Demobilization	LS	\$ <u>293,780.</u> 00		\$ 293,780.00
2	Insurance and Bonds	LS	\$132,201.00	1	\$ 132,201.00
3	Permits	LS	\$44,067.00	1	\$ 44,067.00
4	12" PVC pipe, installed by open trench, including PVC pipe, fittings, warning/identification tape, cleaning, connections to manholes, adjustment existing channel and bench, testing, and all incidentals, in place complete.	LF	\$ <u>1,500.00</u>	22	\$_33,000.00
5	18" PVC pipe, installed by open trench, including PVC pipe, fittings, warning/identification tape, cleaning, connections to existing manholes, adjustment existing channel and bench, testing, and all incidentals, in place complete.	LF	\$1,800.00	12	\$ 21,600.00
6	30" PVC pipe, installed by open trench, including existing pipe removal, pipe, fittings, warning/identification tape, cleaning, manhole connections, testing, and all incidentals, in place complete.	LF	\$ 2,000.00	461	\$_922,000.00
7	Unclassified Trench Excavation and Backfill, including protection of existing utilities if necessary, excavation, installation of sheet piles, cutting and removal of sheet piles, shoring, groundwater cutoff wall, dewatering and dewatering effluent disposal, muck handling and disposal, backfill, pipe bedding, CLSM, temporary erosion control measures, traffic control work, miscellaneous restoration work, and all incidentals required to complete the work.	СУ	\$ <u>600.00</u>	913	\$_547,800.00
8	Precast Sewer Manhole, SMH-6901A and 493A, including reinforced concrete base, precast concrete riser and cone, flexible pipe seals and connectors, grade adjustment ring(s), frame and cover, epoxy-coating, channelized inverts, testing, CLSM, temporary erosion control measures, traffic control work, incidentals, and all necessary labor, materials and equipment, in place complete.	EA	\$ 30,000.00	2	\$60,000.00

SCHEDULE A - Base Bid

Description of Work: Work consists of replacing 24" Spirolite pipe with 30" PVC pipe, installation of new 18" PVC pipe intertie, construction of precast concrete manholes, sewer manhole rehabilitation with epoxy coating, channel construction, disconnection and re-connection of lateral sewer pipes, abandoning existing sewer pipes and providing temporary bypass and traffic control as necessary to complete the rehabilitation and replacement work.

٠.٥٠.۵	ing temporary bypass and trame control as necessary			SCHEDULE A – Base Bid	
item No.	Description	Unit	Unit Price	Qty	Bid Amount
9	Drop Precast Sewer Manhole, SMH-6908B, including demolition of existing SMH-10312, reinforced concrete base, precast concrete riser and cone, chimney, flexible pipe seals and connectors, grade adjustment ring(s), frame and cover, epoxy-coating, channelized inverts, testing, CLSM, temporary erosion control measures, traffic control work, incidentals, and all necessary labor, materials and equipment, in place complete.	EA	\$ <u>30,000.</u> 00	1	\$ 30,000.00
10	Rehabilitation of sewer manhole with epoxy coating, including cleaning, surface preparation, cementitious underlayment, concrete channel and bench construction, existing pipe cut & connection, plugging existing pipe, epoxy topcoat, grout injection for leak repair, traffic control work, and all incidentals, in place complete.	EA	\$_22,500.00	14	\$ <u>315,000.00</u>
11	Abandon existing sewer pipes including plugging and filling with CLSM, all incidentals, in place complete.	LF	\$ 250.00	280	\$ 70,000.00
12	Unplug 21" existing pipe, plug 15" existing SL-9650 and channel & bench reconstruction at SMH-6897	LS	\$ 30,000.00	1	\$ 30,000.00
13	Sewer Flow Control, including diversion and bypass pumping plan, temporary bypass piping and pumps, pipe plugs, bypassing at sewer laterals (including locating and exposing cleanouts), temporary trenches (including pavement demolition, excavation, backfill, trench covers, temporary and permanent asphalt concrete (AC) pavement, muck handling and disposal), electrical and standby power/pumps, monitoring, spill containment/mitigation, traffic control work, temporary erosion control measures, all related restoration work, in place complete.	LS	\$ <u>300,000.</u> 0	0 1	\$_300,000.00
14	Removal of existing pavement including all necessary labor, materials and equipment, in place complete	SY	\$_50.00	2,867	\$_143,350.00

SCHEDULE A - Base Bid

Description of Work: Work consists of replacing 24" Spirolite pipe with 30" PVC pipe, installation of new 18" PVC pipe intertie, construction of precast concrete manholes, sewer manhole rehabilitation with epoxy coating, channel construction, disconnection and re-connection of lateral sewer pipes, abandoning existing sewer pipes and providing temporary bypass and traffic control as necessary to complete the rehabilitation and replacement work.

_ '	, , ,			SCH	EDULE A – Base Bid
Item No.	Description	Unit	Unit Price	Qty	Bid Amount
15	AC Pavement Resurfacing, including asphalt concrete base, cold planing, pavement transitions, prime coat, tack coat, traffic striping, miscellaneous restoration, and all necessary labor, materials and equipment, in place complete	SY	\$ <u>150.00</u>	2,867	\$ <u>430,050.00</u>
16	Pavement marking including all necessary labor, materials and equipment, in place complete	LS	\$25,000.00	1	\$ 25,000.00
17	As-Built drawings	LS	\$10,000.00	1	\$ 10,000.00
	SCHEDULE A – Base Bid (TOTA	AL Item	s 1 through 17, inc	:lusive)	\$\\\3,407,848.00\\\

escrip	<u>ULE A – Additive Bid No. 1</u> ption of Work: Archaeological monitoring.				
•				A	SCHEDULE A – additive Bid No. 1
1	Archaeological and cultural resource services to add new laydown staging areas outside of the suggested areas or outside of the area of potential effect as defined the Archaeological Monitoring and Data Recovery Plan for the project and resubmit to the Department of Parks and Recreation, Guam Historic Resources Division/State Historic Preservation Office for approval and acceptance.	LS	\$ <u>150,000.</u> 0	0 1	\$ <u>150,000.00</u>

CHEDULE B - Additive Bid No. 2 Description of Work: Archaeological monitoring.			
rescription of work. Archaeological monitoring.		Δ	SCHEDULE B – additive Bid No. 2
Archaeological and cultural resource services to add new laydown staging areas outside of the suggested areas or outside of the area of potential effect as defined the Archaeological Monitoring and Data Recovery Plan for the project and resubmit to the Department of Parks and Recreation, Guam Historic Resources Division/State Historic Preservation Office for approval and acceptance.	LS	\$ _ 1	\$

Bidder acknowledges that estimated quantities are not guaranteed and are solely for the purpose of comparison of Bids, and final payment for all unit price Bid items will be based on actual quantities, determined as provided in the Contract Documents. Bidder also acknowledges that each unit price includes an amount considered by Bidder to be adequate to cover Bidder's overhead and profit for each separately identified item.

ARTICLE 6 - TIME OF COMPLETION

- 6.01 Bidder agrees that the furnishing of Goods and Special Services will conform to the schedule set forth in Article 5 of the Agreement.
- 6.02 Bidder accepts the provisions of the Agreement as to liquidated damages.

ARTICLE 7 - ATTACHMENTS TO THIS BID

- 7.01 The following documents are attached to and made a condition of this Bid:
 - A. Required Bid security in the form of _____ Bid Bond
 - B. List of Proposed Major Suppliers;
 - C. Required Bidder Qualification Statement with Supporting Data.

ARTICLE 8 - DEFINED TERMS

8.01 The terms used in this Bid with initial capital letters have the meanings stated in the Instructions to Bidders, the General Conditions, and the Supplementary Conditions.

AGREEMENT BETWEEN GUAM WATERWORKS AUTHORITY AND INSITUFORM TECHNOLOGIES, LLC FOR CONSTRUCTION CONTRACT (STIPULATED PRICE)

THIS AGREEMENT is by and between the Guam Waterworks Authority ("Owner") and Insituform Technologies, LLC ("Contractor").

Owner and Contractor hereby agree as follows:

ARTICLE 1 - WORK

1.01 Contractor shall complete all Work as specified or indicated in the Contract Documents. The Work is generally described as follows:

Work under Schedule B consists of CIPP lining 21", 24", 30" and 36" existing sewer pipes and providing temporary bypass and traffic control as necessary to complete the rehabilitation work.

ARTICLE 2 - THE PROJECT

2.01 The Project, of which the Work under the Contract Documents is a part, is generally described as follows: Route 4 Relief Sewer Line Rehabilitation and Replacement (Re-Bid); GWA Project No. S15-006-EPA.

ARTICLE 3 - ENGINEER

- 3.01 The part of the Project that pertains to the Work has been designed by AECOM.
- 3.02 The Owner has retained EMPSCO Engineering Consultants ("Engineer") to act as Owner's representative, assume all duties and responsibilities, and have the rights and authority assigned to Engineer in the Contract Documents in connection with the completion of the Work in accordance with the Contract Documents.

ARTICLE 4 - CONTRACT TIMES

- 4.01 Time of the Essence
 - A. All time limits for Milestones, if any, Substantial Completion, and completion and readiness for final payment as stated in the Contract Documents are of the essence of the Contract.
- 4.02 Contract Times: Days
 - A. The Work for the Base Bid contains two schedules, Schedule A and Schedule B. Contract Times will be awarded separately as indicated below under Schedule A and Schedule B. One contract will be awarded to the lowest responsive and responsible bidder for Schedule A and one contract will be awarded to the lowest responsive and responsible bidder for Schedule B. If the same contractor is the lowest responsive and responsible bidder for both Schedules A and B, one contract will be awarded for all the work under Schedules A and B.
 - For a separate contract for Schedule B, the Work for the Schedule B Base Bid will be substantially completed within <u>450</u> days after the date when the Contract Times

Section 00520 Agreement

commence to run as provided in Paragraph 4.01 of the General Conditions and completed and ready for final payment in accordance with Paragraph 15.06 of the General Conditions within <u>480</u> days after the date when the Contract Times commence to run.

- B. Parts of the Work shall be substantially completed on or before the following Milestone(s):
 - Milestone 1 [event & date/days] NA
 - 2. Milestone 2 [event & date/days] NA
 - Milestone 3 [event & date/days] NA

4.03 Liquidated Damages

- A. Contractor and Owner recognize that time is of the essence as stated in Paragraph 4.01 above and that Owner will suffer financial and other losses if the Work is not completed and Milestones not achieved within the times specified in Paragraph 4.02 above, plus any extensions thereof allowed in accordance with the Contract. The parties also recognize the delays, expense, and difficulties involved in proving in a legal or arbitration proceeding the actual loss suffered by Owner if the Work is not completed on time. Accordingly, instead of requiring any such proof, Owner and Contractor agree that as liquidated damages for delay (but not as a penalty):
 - Substantial Completion: Contractor shall pay Owner \$3,000.00 for each day that
 expires after the time (as duly adjusted pursuant to the Contract) specified in
 Paragraph 4.02.A above for Substantial Completion until the Work is substantially
 complete.
 - Completion of Remaining Work: After Substantial Completion, if Contractor shall neglect, refuse, or fail to complete the remaining Work within the Contract Times (as duly adjusted pursuant to the Contract) for completion and readiness for final payment, Contractor shall pay Owner \$3,000.00 for each day that expires after such time until the Work is completed and ready for final payment.
 - Liquidated damages shall be assessed against the Contractor(s) separately for the work performed under Schedule A and the work performed under Schedule B.
 - Liquidated damages for failing to timely attain Substantial Completion and final completion are not additive and will not be imposed concurrently.
 - Milestones: Contractor shall pay Owner \$ NA for each day that expires after
 the time (as duly adjusted pursuant to the Contract) specified above for achievement
 of Milestone 1, until Milestone 1 is achieved.

4.04 Special Damages

A. In addition to the amount provided for liquidated damages, Contractor shall reimburse Owner (1) for any fines or penalties imposed on Owner as a direct result of the Contractor's failure to attain Substantial Completion according to the Contract Times, and (2) for the actual costs reasonably incurred by Owner for engineering, construction observation, inspection, and administrative services needed after the time specified in Paragraph 4.02 for Substantial Completion (as duly adjusted pursuant to the Contract), until the Work is substantially complete.

Section 00520 Agreement

B. After Contractor achieves Substantial Completion, if Contractor shall neglect, refuse, or fail to complete the remaining Work within the Contract Times, Contractor shall reimburse Owner for the actual costs reasonably incurred by Owner for engineering, construction observation, inspection, and administrative services needed after the time specified in Paragraph 4.02 for Work to be completed and ready for final payment (as duly adjusted pursuant to the Contract), until the Work is completed and ready for final payment.

ARTICLE 5 - CONTRACT PRICE

- 5.01 Owner shall pay Contractor for completion of the Work in accordance with the Contract Documents the amounts that follow, subject to adjustment under the Contract:
 - A. For all Work under Schedule B Base Bid other than Unit Price Work, a lump sum of: \$Three Million Nine Hundred Ninety Eight Thousand Si Hundred Eighty Eight US Dollars (\$3,998,688.00).
 - All specific cash allowances are included in the above price in accordance with Paragraph 13.02 of the General Conditions.
 - B. For all Unit Price Work, an amount equal to the sum of the extended prices (established for each separately identified item of Unit Price Work by multiplying the unit price times the actual quantity of that item):

Unit Price Work					
Item No.	Description	Unit	Estimated Quantity	Unit Price	Extended Price
	Extended Prices for Unit Potual quantities)	rice Work (subj	ect to final adju	stment	\$

The extended prices for Unit Price Work set forth as of the Effective Date of the Contract are based on estimated quantities. As provided in Paragraph 13.03 of the General Conditions, estimated quantities are not guaranteed, and determinations of actual quantities and classifications are to be made by Engineer.

- C. Total of Lump Sum Amount and Unit Price Work (subject to final Unit Price adjustment) \$\$3,998,688.00.
- D. For all Work, at the prices stated in Contractor's Bid, attached hereto as an exhibit.

ARTICLE 6 – PAYMENT PROCEDURES

- 6.01 Submittal and Processing of Payments
 - A. Contractor shall submit Applications for Payment in accordance with Article 15 of the General Conditions. Applications for Payment will be processed by Engineer as provided in the General Conditions.

Section 00520 Agreement

6.02 Pr	ogress Pa	ıyments;	Retainage
---------	-----------	----------	-----------

- A. Owner shall make progress payments on account of the Contract Price on the basis of Contractor's Applications for Payment on or about the 15th day of each month during performance of the Work as provided in Paragraph 6.02.A.1 below, provided that such Applications for Payment have been submitted in a timely manner and otherwise meet the requirements of the Contract. All such payments will be measured by the Schedule of Values established as provided in the General Conditions (and in the case of Unit Price Work based on the number of units completed) or, in the event there is no Schedule of Values, as provided elsewhere in the Contract.
 - Prior to Substantial Completion, progress payments will be made in an amount equal
 to the percentage indicated below but, in each case, less the aggregate of payments
 previously made and less such amounts as Owner may withhold, including but not
 limited to liquidated damages, in accordance with the Contract
 - a. 90 percent of Work completed (with the balance being retainage). And
 - 90 percent of cost of materials and equipment not incorporated in the Work (with the balance being retainage).
- B. Upon Substantial Completion, Owner shall pay an amount sufficient to increase total payments to Contractor to 100 percent of the Work completed, less such amounts set off by Owner pursuant to Paragraph 15.01.E of the General Conditions, and less 200 percent of Engineer's estimate of the value of Work to be completed or corrected as shown on the punch list of items to be completed or corrected prior to final payment.

6.03 Final Payment

A. Upon final completion and acceptance of the Work in accordance with Paragraph 15.06 of the General Conditions, Owner shall pay the remainder of the Contract Price as recommended by Engineer as provided in said Paragraph 15.06.

ARTICLE 7 - INTEREST

7.01 All amounts not paid when due shall bear interest at the rate of 6 percent per annum.

ARTICLE 8 - CONTRACTOR'S REPRESENTATIONS

- 8.01 In order to induce Owner to enter into this Contract, Contractor makes the following representations:
 - A. Contractor has examined and carefully studied the Contract Documents, and any data and reference items identified in the Contract Documents.
 - B. Contractor has visited the Site, conducted a thorough, alert visual examination of the Site and adjacent areas, and become familiar with and is satisfied as to the general, local, and Site conditions that may affect cost, progress, and performance of the Work.
 - C. Contractor is familiar with and is satisfied as to all Laws and Regulations that may affect cost, progress, and performance of the Work.
 - D. Contractor has carefully studied all: (1) reports of explorations and tests of subsurface conditions at or adjacent to the Site and all drawings of physical conditions relating to existing surface or subsurface structures at the Site that have been identified in the

Section 00520 Agreement

Supplementary Conditions, especially with respect to Technical Data in such reports and drawings, and (2) reports and drawings relating to Hazardous Environmental Conditions, if any, at or adjacent to the Site that have been identified in the Supplementary Conditions, especially with respect to Technical Data in such reports and drawings.

- E. Contractor has considered the information known to Contractor itself; information commonly known to contractors doing business in the locality of the Site; information and observations obtained from visits to the Site; the Contract Documents; and the Site-related reports and drawings identified in the Contract Documents, with respect to the effect of such information, observations, and documents on (1) the cost, progress, and performance of the Work; (2) the means, methods, techniques, sequences, and procedures of construction to be employed by Contractor; and (3) Contractor's safety precautions and programs.
- F. Based on the information and observations referred to in the preceding paragraph, Contractor agrees that no further examinations, investigations, explorations, tests, studies, or data are necessary for the performance of the Work at the Contract Price, within the Contract Times, and in accordance with the other terms and conditions of the Contract.
- G. Contractor is aware of the general nature of work to be performed by Owner and others at the Site that relates to the Work as indicated in the Contract Documents.
- H. Contractor has given Engineer written notice of all conflicts, errors, ambiguities, or discrepancies that Contractor has discovered in the Contract Documents, and the written resolution thereof by Engineer is acceptable to Contractor.
- I. The Contract Documents are generally sufficient to indicate and convey understanding of all terms and conditions for performance and furnishing of the Work.
- J. Contractor's entry into this Contract constitutes an incontrovertible representation by Contractor that without exception all prices in the Agreement are premised upon performing and furnishing the Work required by the Contract Documents.

ARTICLE 9 – CONTRACT DOCUMENTS

9.01	Contents

COII	tents	
A.	The	Contract Documents consist of the following:
	1.	This Agreement (pages 1 to <u>8</u> , inclusive).
	2.	Performance bond (pages <u>1</u> to <u>3</u> , inclusive).
	3.	Payment bond (pages <u>1</u> to <u>3</u> , inclusive).
	4.	Other bonds.
		a (pages to, inclusive).
	5.	General Conditions (pages <u>1</u> to <u>65</u> , inclusive).
	6.	Supplementary Conditions (pages <u>1</u> to <u>18</u> , inclusive).
	7.	Specifications as listed in the table of contents of the Project Manual.
	8.	The Drawings listed on the attached sheet index.
	9.	Addenda (numbers <u>1</u> to <u>4</u> inclusive).
	10.	Exhibits to this Agreement (enumerated as follows):

Section 00520 Agreement

. Contractor's Bid (pages <u>1</u> to <u>13</u>, inclusive).

NOTE(S) TO USER:

- 11. The following which may be delivered or issued on or after the Effective Date of the Contract and are not attached hereto:
 - Notice to Proceed.
 - b. Work Change Directives.
 - c. Change Orders.
 - d. Field Orders.
- B. The documents listed in Paragraph 9.01.A are attached to this Agreement (except as expressly noted otherwise above).
- C. There are no Contract Documents other than those listed above in this Article 9.
- The Contract Documents may only be amended, modified, or supplemented as provided in the General Conditions.

ARTICLE 10 - MISCELLANEOUS

10.01 Terms

A. Terms used in this Agreement will have the meanings stated in the General Conditions and the Supplementary Conditions.

10.02 Assignment of Contract

A. Unless expressly agreed to elsewhere in the Contract, no assignment by a party hereto of any rights under or interests in the Contract will be binding on another party hereto without the written consent of the party sought to be bound; and, specifically but without limitation, money that may become due and money that is due may not be assigned without such consent (except to the extent that the effect of this restriction may be limited by law), and unless specifically stated to the contrary in any written consent to an assignment, no assignment will release or discharge the assignor from any duty or responsibility under the Contract Documents.

10.03 Successors and Assigns

A. Owner and Contractor each binds itself, its successors, assigns, and legal representatives to the other party hereto, its successors, assigns, and legal representatives in respect to all covenants, agreements, and obligations contained in the Contract Documents.

10.04 Severability

A. Any provision or part of the Contract Documents held to be void or unenforceable under any Law or Regulation shall be deemed stricken, and all remaining provisions shall continue to be valid and binding upon Owner and Contractor, who agree that the Contract Documents shall be reformed to replace such stricken provision or part thereof with a valid and enforceable provision that comes as close as possible to expressing the intention of the stricken provision.

Section 00520 Agreement

10.05 Contractor's Certifications

- A. Contractor certifies that it has not engaged in corrupt, fraudulent, collusive, or coercive practices in competing for or in executing the Contract. For the purposes of this Paragraph 10.05:
 - "corrupt practice" means the offering, giving, receiving, or soliciting of any thing of value likely to influence the action of a public official in the bidding process or in the Contract execution;
 - "fraudulent practice" means an intentional misrepresentation of facts made (a) to influence the bidding process or the execution of the Contract to the detriment of Owner, (b) to establish Bid or Contract prices at artificial non-competitive levels, or (c) to deprive Owner of the benefits of free and open competition;
 - "collusive practice" means a scheme or arrangement between two or more Bidders, with or without the knowledge of Owner, a purpose of which is to establish Bid prices at artificial, non-competitive levels; and
 - "coercive practice" means harming or threatening to harm, directly or indirectly, persons or their property to influence their participation in the bidding process or affect the execution of the Contract.

10.06 Other Provisions

A. Owner stipulates that if the General Conditions that are made a part of this Contract are based on EJCDC® C-700, Standard General Conditions for the Construction Contract, published by the Engineers Joint Contract Documents Committee®, and if Owner is the party that has furnished said General Conditions, then Owner has plainly shown all modifications to the standard wording of such published document to the Contractor, through a process such as highlighting or "track changes" (redline/strikeout), or in the Supplementary Conditions.

IN WITNESS WHERE	OF, Owner and Contractor have si	gned this Agreement.			
This Agreement will	be effective on $8.29.18$ (which	ch is the Effective Date of the Contract).			
OWNER:		CONTRACTOR:			
Guam Waterworks	Authority	_Insituform Technologies, LLC			
By: MIGUEL C. E	BORDALLO, P.E. WID	By: WHITTNEY SCHULTE USLUTTING Solu			
Title: General Ma	nager	Title: Contracting & Attesting Officer			
		(If Contractor is a corporation, a partnership, or a joint venture, attach evidence of authority to sign.)			
Attest:	Clare	Attest: Mallanda Maria			
Title: Kely	Clark	Title: Laura M. Andreald Contracting & Attesting Office;			
Address for giving no	etices:	Address for giving notices:			
Gloria B Nelson Pub	lic Service Building	17988 Edison Avenue			
688 Route 15		Chesterfield, MO 63005			
Mangilao Guam 969	913				
		License No.: CLB18-1402 Certificate No.: C-0318-0016 (where applicable)			
to sign. If Owner is a pu	on, attach evidence of authority ublic body, attach evidence of esolution or other documents of this Agreement.)	4			
CERTIFIED FUNDS AV	AILABLE:	APPROVED AS TO FORM:			
Ву:		By: Kall			
GREG P. CRU	Z	KELLY O. CLARK			
GWA Chief Fi	inancial Officer	GWA General Counsel			
Date: 8.	28.18	Date:818			
Contract Amount:	\$3,998,688.00	200			
Contingency:	\$ 399,868.80	ماعيا			
Amount Certified:	\$4,398,556.80				
Funding Source:	USEPA State Revolving Fund				
	\$1,963,124.11 - M96902615	\$399,868.80 - System Development Charge			
	\$2,035,563.89- M96902617	180			
Section 00520 Agreement		Page 8			

Agreement



Insituform Technologies LLC is a subsidiary of Aegion Corporation

INSITUFORM TECHNOLOGIES, LLC BOARD OF MANAGERS AND OFFICERS (Current as of May 18, 2018)

	BOARD OF MANAGERS
Charles R. Gordon	
Member, Board of Managers	
David F. Morris	
Member, Board of Managers	

<u>Officers</u>			
Name	Office		
Frank R. Firsching	- President		
David F. Morris	- Executive Vice President		
Stephen Callahan	- Senior Vice President		
Kenneth L. Young	- Senior Vice President and Treasurer		
Mark A. Menghini	- Senior Vice President and Secretary		
Dawn Landmann	- Senior Vice President - Tax		
Ralph Western	Senior Vice President – Manufacturing		
Chuck Delaney	- Vice President - Operations		
Daniel P. Schoenekase	- Vice President, General Counsel and Assistant Secretary		
Dennis Pivin	- Vice President - Safety		
Larry Mangels	Vice President and Chief Financial Officer		
April A. Greer	- Vice President and Assistant Secretary		

	CONTRACTING AND ATTESTING OFFICERS	
Christlanda Adkins		
Laura M. Andreski		
Janet Hass		
Jana Lause		
Diane Partridge		
Whittney Schulte		
Ursula Youngblood		

<u>Business Address for Officers and Board of Managers:</u>
17988 Edison Avenue
Chesterfield, MO 63005



Report of Independent Auditors

To the Management of Institutorm Technologies, LLC:

We have audited the accompanying balance sheet of Institutorm Technologies LLC as of December 31, 2017.

Management's Responsibility for the Balance Sheet

Management is responsible for the preparation and fair presentation of the balance sheet in accordance with accounting principles generally accepted in the United States of America; this includes the design, implementation, and maintenance of internal control relevant to the preparation and fair presentation of balance sheet that is free from material misstatement, whether due to fraud or error.

Auditors' Responsibility

Our responsibility is to express an opinion on the balance sheet based on our audit. We conducted our audit in accordance with auditing standards generally accepted in the United States of America. Those standards require that we plan and perform the audit to obtain reasonable assurance about whether the balance sheet is free from material misstatement.

An audit involves performing procedures to obtain audit evidence about the amounts and disclosures in the balance sheet. The procedures selected depend on our judgment, including the assessment of the risks of material misstatement of the balance sheet, whether due to fraud or error. In making those risk assessments, we consider internal control relevant to the Company's preparation and fair presentation of the balance sheet in order to design audit procedures that are appropriate in the circumstances, but not for the purpose of expressing an opinion on the effectiveness of the Company's internal control. Accordingly, we express no such opinion. An audit also includes evaluating the appropriateness of accounting policies used and the reasonableness of significant accounting estimates made by management, as well as evaluating the overall presentation of the balance sheet. We believe that the audit evidence we have obtained is sufficient and appropriate to provide a basis for our audit opinion.

Opinion

In our opinion, the accompanying balance sheet presents fairly, in all material respects, the financial position of Institutorm Technologies, LLC as of December 31, 2017 in accordance with accounting principles generally accepted in the United States of America.

Prientehowe Coopers LLP

Saint Louis, Missouri March 1, 2018

PricewaterhouseCoopers LLP, 800 Market Street, Suite 1900, St. Louis, MO 63101-2695 T: (314) 206 8500, F: (314) 206 8514, www.pwc.com/us

Insituform Technologies, LLC Balance Sheet

(in thousands)

(เก ขางของเนอ)	Dec	ember 31, 2017
Assets		
Current assets		
Cash and cash equivalents	\$	2,265
Receivables, net		31,385
Retainage		11,530
Costs and estimated earnings in excess of billings		20,185
Inventories		10,507
Prepaid expenses and other		2,704
Assets held for sale		-
Total current assets		78,576
Property, plant and equipment, net		40,390
Non-current assets		
Goodwill		88,527
Intangibles		2,200
Deferrred income taxes		3,358
Other long-term assets		8,824
Total non-current assets		102,909
Total assets	\$	221,875
Liabilities and stockholders' equity		
Current liabilities		
Accounts payable and accrued expenses	\$	38,341
Billings in excess of costs and estimated earnings		8,900
Current maturities of long-term debt		
Liabilities held for sale		-
Total current liabilities		47,241
Non-current liabilities		
Deferred income taxes		6,425
Other long-term liabilities		58
Total non-current liabilities		6,483
Stockholders' equity		
Common stock		_
Additional paid-in capital		154,594
Currency translation adjustment		-
Retained earnings		13,557
Non-controlling interest		,
Total stockholders' equity		168,151
Total liabilities and stockholders' equity	\$	221,875



1798B Edison Chesterfield, MO 63005 Tel: 636-530-8000 Fax: 636-530-8744 www.insituform.com

CERTIFICATE OF COMPLIANCE

March 8, 2018

To Whom It May Concern:

This letter certifies that Insituform tubes are manufactured in Batesville, Mississippi, USA, by Insituform Technologies, LLC and meet all relevant specifications for a cured-in-place pipe product: ASTM D 5813, ASTM F 1216, and ASTM F 1743. Insituform tubes have been manufactured in the USA since 1981.

The finished tube is manufactured using multiple layers of polyester felt, with one layer coated with Polypropylene plastic. The layers are cut/slit to the desired width and sewn concentrically to form the final tube. The coated layer is also sealed at the seam, using an extrusion or taping process. The extrusion process is used on the standard (inverted) tubes, and the taping process is used on the pull-in tubes (also known as ILS or iPlus Infusion). The standard (inverted) tubes are manufactured with the coated layer on the outside, and the pull-in tubes are manufactured with the coated layer on the inside. After wet out, the pull-in tubes are placed in a plastic wrap to contain the resin.

Felt production is achieved by a non-woven needle punch process using Polyester fiber. The finished product is tested for thickness under a specified load and for tensile strength in accordance with ASTM D 5813. The fabric tube has a minimum tensile strength of 750 psi (5 MPa) in both the longitudinal and the transverse direction. The seam strength of the tube is also tested on a regular basis and also meets or exceeds the minimum tensile strength of 750 psi (5 MPa) in both longitudinal and transverse direction. For Quality Assurance purposes, the material is also tested for weight and thickness.

All standard (inverted) tubes are run through a dye bath prior to shipment to ensure there are no leaks. Following the inspection process all tubes (except InsituMain, which are used in water lines) are printed with yard marks.

All tubes with tapers, transitions, or any change in tube diameter or thickness are produced under the same specifications, with the same materials, and meet the same material testing requirements as the standard tube.

The quality system used by Insituform Technologies, LLC is ISO 9001:2015 certified.

The end use of the Insituform tube is to rehabilitate sewer and drainage pipes to increase the life of the pipe and prevent a dig and replacement of a pipe.

Please contact us directly with any questions you may have.

Sincerely,

INSITUFORM TECHNOLOGIES, LLC

Eugene Zaltsman

Sr. Applications Engineer



17988 Edison Chesterfield, MO 63005 Tel: 636-530-8000 Fax: 636-530-8744 www.insituform.com

INSTALLER CERTIFICATION

Date: March 8, 2018

To Whom It May Concern:

Insituform Technologies, LLC is a vertically integrated pipeline rehabilitation company. As such, Insituform is not only the manufacturer of the cured-in-place pipeline rehabilitation system of the same name, but also offers the benefits of a full research and development department, licensed engineers on staff for design of products to suit each individual situation, and regional contracting offices that perform all field services including installation.

This letter shall serve to certify that Insituform Technologies, LLC is authorized to install Insituform products supplied by Insituform Technologies, LLC.

Sincerely,

INSITUFORM TECHNOLOGIES, LLC

Eugene Zaltsman

Sr. Applications Engineer

EXHIBIT "A"

SCHEDULE B -Base Bid

Description of Work: CIPP lining 21", 24", 30" and 36" existing sewer pipes, providing temporary bypass and traffic control as necessary to complete the rehabilitation and replacement work.

				Sch	nedule B – Base Bid
ltem No.	Description	Unit	Unit Price	Qty	Bid Amount
1	Mobilization and Demobilization	LS	\$ 800,000	1	\$ 800,000
2	Insurance and Bonds	LS	\$ 100,000	1	\$100,000
3	Permits	LS	\$ 34,300	1	\$34,300
4	Installation of cured in place pipe (CIPP) lining in existing 21" sewer line, including all labor, materials, supplies, equipment, tools, and incidentals for the complete installation of the liner, cleaning, wet out, preparation, leak repair, transition sections, removal and restoration of sewer manhole cone (if required for access), restoration of pavement and landscaping, removal of protruding laterals, liner termination at manholes, reworking manhole inverts and benches, testing of installed liner, Closed Circuit Television (CCTV) inspection for pre- and post- rehabilitation, traffic control work, and for all other related work.	LF	\$310.00	674	\$20B,940
5	Installation of cured in place pipe (CIPP) lining in existing 24" sewer line, including all labor, materials, supplies, equipment, tools, and incidentals for the complete installation of the liner, cleaning, wet out, preparation, leak repair, transition sections, removal and restoration of sewer manhole cone (if required for access), restoration of pavement and landscaping, removal of protruding laterals, liner termination at manholes, reworking manhole inverts and benches, testing of installed liner, Closed Circuit Television (CCTV) inspection for pre- and post- rehabilitation, traffic control work, and for all other related work.	LF	<u>\$412</u> °°	723	\$297 876

SCHEDULE B -Base Bid

Description of Work: CIPP lining 21", 24", 30" and 36" existing sewer pipes, providing temporary bypass and traffic control as necessary to complete the rehabilitation and replacement work.

				Schedule B – Base Bid	
Item No.	Description	Unit	Unit Price	Qty	Bid Amount
6	Installation of cured in place pipe (CIPP) lining in existing 30" sewer line, including all labor, materials, supplies, equipment, tools, and incidentals for the complete installation of the liner, cleaning, wet out, preparation, leak repair, transition sections, removal and restoration of sewer manhole cone (if required for access), restoration of pavement and landscaping, removal of protruding laterals, liner termination at manholes, reworking manhole inverts and benches, testing of installed liner, Closed Circuit Television (CCTV) inspection for pre- and post- rehabilitation, traffic control work, and for all other related work.	LF	<u>\$ 667</u> °°	1,590	_{\$} 1,060,530
7	Installation of cured in place pipe (CIPP) lining in existing 36" sewer line, including all labor, materials, supplies, equipment, tools, and incidentals for the complete installation of the liner, cleaning, wet out, preparation, leak repair, transition sections, removal and restoration of sewer manhole cone (if required for access), restoration of pavement and landscaping, removal of protruding laterals, liner termination at manholes, reworking manhole inverts and benches, testing of installed liner, Closed Circuit Television (CCTV) inspection for pre- and post- rehabilitation, traffic control work, and for all other related work.	LF	\$929°°	798	s741,342
8	Sewer Flow Control, including diversion and bypass pumping plan, temporary bypass piping and pumps, pipe plugs, bypassing at sewer laterals (including locating and exposing cleanouts), temporary trenches (including pavement demolition, excavation, backfill, trench covers, temporary and permanent AC pavement, muck handling and disposal), electrical and standby power/pumps, monitoring, spill containment/mitigation, traffic control work, temporary erosion control measures, all related restoration work, in place complete.	LS	\$ <u>755,70</u> 0	1	\$755,700

	Route 4 Relief Sewer Line	Rehabilitation and	d Replacement (Re-Bid)	
	Base Bid Work: CIPP lining 21", 24", 30" and ssary to complete the rehabilitation			g tempor	ary bypass and traffic
				Sch	nedule B – Base Bid
Item No.	Description	Unit	Unit Price	Qty	Bid Amount
Schedule B – BASE BID (TOTAL Items 1 through 8, inclusive) \$3,998,688					

Route 4 Relief Sewer Line Rehabilitation and Replacement (Re-Bid)						
	DULE B - Additive Bid No. 1					
Description of Work: CIPP part-liner or chemical grouting to control infiltration/inflow prior to CIPP lining. Schedule B —						
				Α	dditive Bid No. 1	
1	CIPP part-liner or grouting to control infiltration on the existing 21" sewer line, where approved by the Owner, including full compensation for all labor, materials, supplies, equipment, tools, and all incidentals for completed work.	LF	\$ <u>2330</u>	70	\$163,100°°	
2	CIPP part-liner or grouting to control infiltration on the existing 24" sewer line, where approved by the Owner, including full compensation for all labor, materials, supplies, equipment, tools, and all incidentals for completed work.	LF	\$ 2330°C	80	\$186, 400°°	
3	CIPP part-liner or grouting to control infiltration on the existing 30" sewer line, where approved by the Owner, including full compensation for all labor, materials, supplies, equipment, tools, and all incidentals for completed work.	LF	\$2960°	160	\$473,600°°	
4	CIPP part-liner or grouting to control infiltration on the existing 36" sewer line, where approved by the Owner, including full compensation for all labor, materials, supplies, equipment, tools, and all incidentals for completed work.	LF	\$ <u>2</u> 960	160	\$ 473,600°	
SCHEDULE B – Additive Bid No. 1 (TOTAL Items 1 through 4, inclusive)					\$5,295,388	

-	Route 4 Relief Sewer Line Rehabilita	ation a	nd Replacement (F	Re-Bid)	
SCHE	DULE B - Additive Bid No. 2				
Descr	iption of Work: Archaeological monitoring.				
				ρ	SCHEDULE B – Additive Bid No. 2
1	Archaeological and cultural resource services to add new laydown staging areas outside of the suggested areas or outside of the area of potential effect as defined the Archaeological Monitoring and Data Recovery Plan for the project and resubmit to the Department of Parks and Recreation, Guam Historic Resources Division/State Historic Preservation Office for approval and acceptance.	LS	\$ 35,000	1	\$35,000
	SCHEDULE B - Additive Bid	No. 2 (TOTAL Items 1, inc	lusive)	\$5,330,388

Bidder acknowledges that estimated quantities are not guaranteed and are solely for the purpose of comparison of Bids, and final payment for all unit price Bid items will be based on actual quantities, determined as provided in the Contract Documents. Bidder also acknowledges that each unit price includes an amount considered by Bidder to be adequate to cover Bidder's overhead and profit for each separately identified item.

ARTICLE 6 - TIME OF COMPLETION

- 6.01 Bidder agrees that the furnishing of Goods and Special Services will conform to the schedule set forth in Article 5 of the Agreement.
- 6.02 Bidder accepts the provisions of the Agreement as to liquidated damages.

ARTICLE 7 - ATTACHMENTS TO THIS BID

- 7.01 The following documents are attached to and made a condition of this Bid:
 - A. Required Bid security in the form of <u>bidder's bond</u>
 - B. List of Proposed Major Suppliers;
 - C. Required Bidder Qualification Statement with Supporting Data.

ARTICLE 8 - DEFINED TERMS

8.01 The terms used in this Bid with initial capital letters have the meanings stated in the Instructions to Bidders, the General Conditions, and the Supplementary Conditions.



World HQ: 17988 Edison Avenue

636-530-8000 Chesterfield MO 63005 Fax: 636-530-8701

Local Off: 9654 Titan Court Littleton CO 80125

303-791-7199 Fax: 303-791-7399

GWA Route 4 Releif Sewer Line Rehabilitation and Replacement, Project No. S15-006-EPA

LIST OF SUBCONTRACTORS Selection for Insituform

1	/CL	EARING	7 - 1×1	0001
BYPAS	<u> </u>	mocs	9	
				
	3YPAS	3YPASŚ-	3YPASS - Mocs	CCTV/CLEARING-M 3YPASS-MOCON

EXHIBIT C

CONSTRUCTION MANAGEMENT SERVICES CONTRACT BETWEEN THE GUAM WATERWORKS AUTHORITY

AND EMPSCO ENGINEERING CONSULTANTS

THIS AGREEMENT is made this _______ day of ________, 2018, by and between the Guam Waterworks Authority ("GWA"), whose business address is Gloria B. Nelson Public Service Building, 688 Route 15, Mangilao, Guam, 96913, and EMPSCO Engineering Consultants ("Consultant") whose business address is 2/F EMPSCO Building, 1998 Route 16, Army Drive, Dededo, Guam 96929 and whose Guam business license number (PEALS No.) is 108 for Construction Management Services.

WHEREAS, GWA intends to engage the professional services of the Consultant to provide Construction Management Services to GWA for the following project: Route 4 Relief Sewerline Rehabilitation and Replacement; GWA Project No. S15-006-EPA.

WHEREAS, the services to be rendered are of a special and temporary nature which has been determined to be in the best public interest to be performed under contract by professional personnel other than employee in the service of GWA; and

WHEREAS, the Procurement Officer has provided adequate public announcement of the need for such services through a Request for Proposals describing the type of services required and specifying the type of information and data required of each offeror and the relative importance of particular qualifications; and

WHEREAS, the Consultant has submitted a statement of qualifications and an interest in providing such services; and

WHEREAS, the award of this contract to the Consultant has been made pursuant to a written finding by the purchasing agent that the Consultant is the best qualified based upon evaluation factors set forth in the request for proposals, and the negotiations of compensation has been determined to be fair and reasonable;

WITNESSETH, GWA and the Consultant, in consideration of mutual covenants hereinafter set

forth, agree as follows:

SECTION I. PURPOSE:

To engage the professional services of the Consultant to provide Construction Management Services to GWA for the following project: Route 4 Relief Sewerline Rehabilitation and Replacement; GWA Project No. S15-006-EPA.

SECTION II. SCOPE OF SERVICES:

The Consultant agrees to accept appointment as a Consultant to the Guam Waterworks Authority providing his best efforts to the performance of duties and responsibilities as outlined in the GWA Request for Proposals No. RFP-06-ENG-2017, and the Consultant's Scope of Work and fee proposal dated March 23, 2018 (attached hereto as Exhibit A) all of which are incorporated herein by reference in their entirety and in accordance with all local and federal laws, rules, regulations and policies applicable hereto. For the purposes of this Contract, the Consultant shall be an independent Contracting Consultant.

SECTION III. CONTRACT TERM:

Subject to Section IV, the Consultant shall perform work provided in the Scope of Work after Consultant's receipt of Notice to Proceed from the Guam Waterworks Authority. The Consultant shall provide the services called for in the Scope of Work in accordance with a schedule acceptable to GWA. No extension of services will be granted, unless there will be additional work added to the Scope of Work dated March 23, 2018.

SECTION IV. CONSULTANT'S COMPENSATION FOR SERVICES:

The Guam Waterworks Authority will compensate the Consultant for all services performed pursuant to Section II, <u>supra</u>, in the maximum amount of <u>Seven Hundred Two Thousand Six Hundred Seventy-Eight U.S. Dollars and Thirteen Cents (\$702,678.13)</u>. This figure may be increased or decreased only after the scope of work has been substantially increased or decreased. GWA shall compensate the Consultant upon the receipt and approval of a monthly invoice for work completed. GWA reserves the right to withhold payment of part or the entire amount due to if the Consultant's performance is not in accordance with the Scope of Work or is otherwise deemed unsatisfactory by GWA. GWA will make payments within 30 days from the date GWA received the invoice and has approved the work provided

therein. GWA's Approval for work performed shall be prompt and shall not be unreasonably withheld or detained. GWA further agrees to pay 6% interest on invoices more than 60 days late under the timeframes set forth in this Section.

Final payment shall be made upon satisfactory delivery and acceptance of all services as herein specified and performed under this agreement. Prior to making the final payment, and as a condition precedent thereto, the Consultant shall execute and deliver to GWA a release, in a form approved by GWA, of claims against GWA arising under and by virtue of this Agreement.

SECTION V. CONSULTANT AGREES:

That Consultant agrees that he/she is an independent contractor and that there shall be no employee status or benefits arising from this Contract, which includes but is not limited to:

- a. GWA providing any type of insurance for Consultant, Consultant's employees, Consultant's Equipment, Buildings and Vehicles, or any other type of insurance required by this contract or by law, policy or rule.
- b. Participation in the Government of Guam retirement system;
- c. Accumulation of vacation leave, or sick leave;
- d. GWA paying any tax owed by Consultant for any reason, nor shall GWA be responsible for withholding of any taxes for Consultant or its employees.
- e. Payment by GWA for travel or any other benefit afforded to GWA employees.
- f. GWA making any payment to Consultant for any reason not explicitly provided for herein.

That he/she will, within thirty (30) days after any claim accrues arising out of or in connection with the contract as provided herein, give written notice to GWA and the Attorney General of Guam of such claim, and that he will not institute any suit of action against GWA in any court or tribunal in any jurisdiction based on any such claim later than one (1) year after such filing. Any action or suit on any claim shall not include any item or matter not specifically mentioned in the proof of claim above specified. It is agreed that if such action or suit is instituted proof by the Consultant of his compliance with the provisions of this paragraph shall a condition precedent to any recovery; and that this paragraph does not constitute a waiver of any applicable statutes of limitations.

SECTION VI. GOVERNMENT PROVIDED SERVICES OR EQUIPMENT:

GWA shall place at the disposal of the Consultant all available information pertinent to the

project upon which the Consultant can rely, including previous reports, survey information and any other data relative to the project. GWA will provide access to and make all provisions for the Consultant to enter upon public lands as required by the Consultant to perform his work.

SECTION VII. SCOPE OF AGREEMENT:

This agreement supersedes any and all other agreements, either oral or in writing, between the parties hereto with respect to retaining the services of the Consultant by GWA and contains all of the covenants and agreements between the parties with respect to such retainment in any manner whatsoever. Each party to this agreement acknowledges that no representation, inducements, promises or agreements, orally or otherwise, have been made by any party, or anyone acting on behalf of any party which are not embodied herein, and that no other agreement, statement, or promise not contained in this agreement and addenda will be effective only if it is in writing signed by the party to be charged. For the purposes of this paragraph and of the entire agreement, the signature of the General Manager (or his/her authorized designee) is the only signature that will bind GWA.

SECTION VIII. RESPONSIBILITY OF CONSULTANT:

The Consultant shall be responsible for the professional and technical accuracy of all work and materials furnished under this contract. The Consultant shall, without additional cost to GWA, correct or revise all errors or deficiencies in his/her work.

GWA review, approval, acceptance of, and payment of fees for services required under this contract, shall not be construed to operate as a waiver of any rights under this contract or of any cause of action arising out of the Consultant's failure in performance of this contract and the Consultant shall be and remain liable to GWA for all costs of any kind which may be incurred by GWA as a result of the Consultant's negligent performance of any of the services performed under this contract, or for any intentional act which contravenes the terms and conditions of this agreement and the spirit and intent of such. Consultant also agrees that it shall secure GWA's written approval before engaging the services of any subcontractor.

SECTION IX. ASSIGNMENT OF AGREEMENT:

The Consultant may not assign this agreement, or any sum becoming due the Consultant under the provisions of this agreement, without the prior written consent of GWA.

SECTION X. GENERAL COMPLIANCE WITH LAWS:

The Consultant is required to comply with all Federal and territorial laws and ordinances applicable to the work and it is the responsibility of the Consultant to examine all necessary laws, rules, regulations and guidelines to determine its duties thereunder. Consultant shall attach a copy of their business license or an affidavit executed under penalty of perjury that indicates that Consultant is exempt under Guam law (must include legal citations proving exemption).

SECTION XI. ACCESS TO RECORDS AND OTHER REVIEW:

The Consultant, including his subcontractors, if any, shall maintain all books, documents, papers, accounting records and other evidence pertaining to costs incurred and to make such materials available at their respective offices at all reasonable times during the contract period and for three (3) years from the date of the final payment under the contract, for inspection by the Government of Guam. Each subcontract by Consultant pursuant to this agreement shall include a provision containing the conditions of this Section.

SECTION XII. OWNERSHIP OF DOCUMENTS:

All briefs, memoranda and other incidental Consultant work or materials furnished hereunder shall be and remain the property of GWA including all publication rights and copyright interests and may be used by GWA without any additional cost to GWA.

SECTION XIII. INDEMNITY:

Consultant agrees to save and hold harmless the CCU, GWA, its officers, agents, representatives, successors and assigns and other governmental agencies from any and all suits or actions of every nature and kind, which may be brought for or on account of any injury, death, or damage to the extent arising or growing out of the negligent acts or omissions of the Consultant, Consultant's officers, agents (including subcontractors), servants or employees under this agreement.

SECTION XIV. CHANGES:

GWA may at any time, by written order make any change in the services to be performed hereunder. If such changes cause a material increase or decrease in the costs of doing the work under this agreement, or in the time required for this performance, an equitable adjustment shall be made and the agreement shall be modified in writing accordingly to the provisions of Section XX below pertaining

to price adjustments.

SECTION XV. TERMINATION:

Section 15.1 TERMINATION FOR DEFAULT:

- (1). Default. If the Consultant refuses or fails to perform any of the provisions of this contract with such diligence as will ensure its completion within the time specified in this contract, or any extension thereof, otherwise fails to timely satisfy the contract provisions, or commits any other substantial breach of this contract as determined by GWA, then GWA may notify the Consultant in writing of the delay or non-performance and if not cured in ten days or any longer time specified in writing by GWA. GWA may terminate the Consultant's right to proceed with the contract or such part of the contract as to which there has been delay or a failure to properly perform. In the event of termination in whole or in part GWA may procure similar services in a manner and upon terms deemed appropriate by GWA. The Consultant shall continue performance of the contract to the extent it is not terminated and shall be liable for excess costs incurred in procuring similar services.
- (2) Consultant's Duties. Notwithstanding termination of the contract and subject to any directions from GWA, the Consultant shall take timely, reasonable, and necessary action to protect and preserve property in the possession of the Consultant in which GWA has an interest.
- (3) Compensation. Payment for completed services delivered and accepted by GWA shall be at the contract price. Payment for the protection and preservation of property shall be in an amount agreed upon by the Consultant and GWA; if the parties fail to agree, GWA shall set an amount subject to the Consultant's rights under Chapter 9 (Legal and Contractual Remedies) of the Guam Procurement Regulations. GWA may withhold from amounts due the Consultant such sums as GWA deems to be necessary to protect GWA against loss because of outstanding liens or claims of former lien holders and to reimburse GWA for the excess costs incurred in procuring similar goods and services.
- (4) Excuse for Nonperformance or Delayed Performance. Except with respect to defaults of sub-contractor(s) of Consultant, the Consultant shall not be in default by reason of any failure in performance of this contract in accordance with its terms (including any failure by the Consultant to make progress in the prosecution of the work hereunder which endangers such performance) if the Consultant has notified GWA within 15 days after the cause of the delay and the failure arises out of causes such as: acts of God; acts of the public enemy; acts of the government of Guam and any other governmental entity in its sovereign or contractual capacity; fires; floods; epidemics; quarantine restrictions; strikes or other labor disputes; freight embargoes; or unusually severe weather. If the

failure to perform or to make progress due to such causes similar to those set forth above, the Consultant shall not be deemed to be in default, unless the services to be furnished by the sub-contractor were reasonably obtainable from other sources in sufficient time to permit the Consultant to meet the contract requirements. Failure of the sub-contractor to perform for reasons other than cited above shall constitute a default of the Consultant unless cured by Consultant with a reasonable time. Upon request of the Consultant, GWA shall ascertain the facts and extent of such failure, and, if GWA determines that any failure to perform was occasioned by any one or more of the excusable causes, and that, but for the excusable cause, the Consultant's progress and performance would have met the terms of the contract, the delivery schedule shall be revised accordingly, subject to the rights of GWA and the government of Guam under the laws of Guam.

- (5) Erroneous Termination for Default. If, after notice of termination of the Consultant's right to proceed under the provisions of this clause, it is determined for any reason that the Consultant was not in default under the provisions of this clause, or that the delay was excusable under the provisions of Paragraph (4) (Excuse for Nonperformance or Delayed Performance) of this clause, the rights and obligations of the parties shall be the same as if the notice of termination had been issued pursuant to Subsection C, below.
- (6) Additional Rights and Remedies. The rights and remedies provided in this clause are in addition to any other rights and remedies provided by law or under this contract.

15.2 TERMINATION FOR CONVENIENCE:

- (1) <u>Termination</u>. GWA may, when the interest of GWA so requires, terminate this contract in whole or in part, for the convenience of GWA. GWA shall give written notice of the termination to the Consultant specifying the part of the contract terminated and when termination becomes effective.
- (2) <u>Consultant's Obligations</u>. The Consultant shall incur no further obligations in connection with the terminated work and on the dated set in the notice of termination the Consultant will stop work to the extent specified. The Consultant shall also terminate outstanding orders and subcontracts as they relate to the terminated work. The Consultant shall settle the liabilities and claims arising out of the termination of subcontracts and orders connected with the terminated work. GWA may direct the Consultant to assign the Consultant's right, title, and interest under terminated orders or subcontracts to GWA. The Consultant must still complete the work not terminated by the notice of termination and may incur obligations as are necessary to do so.
 - (3) Right to Work Product. Upon termination of the contract for the convenience of GWA or

for any other reason, Consultant shall transfer title and deliver to GWA all documents and reports, plans, drawings, information and other material produced by Consultant or any of its sub-contractors in connection with the performance of this contract. The Consultant shall protect and preserve property in its possession or in the possession of any of its sub-contractors in which GWA has an interest.

(4) <u>Compensation</u>.

- (a) The Consultant shall submit a termination claim specifying the amount due because of the termination for convenience together with cost or pricing data to the extent required by 2 G.A.R. § 3118 (Cost or Pricing Data) of the Guam Procurement Regulations bearing on such claim. If the Consultant fails to file a termination claim within one year from the effective date of termination, GWA may pay the Consultant, if at all, an amount set in accordance with Subparagraph (c) of this Paragraph.
- (b) GWA and the Consultant may agree to a settlement provided the Consultant has filed a termination claim supported by cost or pricing data to the extent required by 2 G.A.R. § 3118 (Cost or Pricing Data) of the Guam Procurement Regulations and that the settlement does not exceed the total contract price plus settlement costs reduced by payments previously made by GWA and the contract price of the work not terminated.
- (c) Absent complete agreement under Subparagraph (2) of this Paragraph, GWA shall pay the Consultant the following amounts, provided payments agreed to under Subparagraph (2) shall not duplicate payments under this Subparagraph:
 - (i) contract prices for services accepted under the contract;
 - (ii) costs incurred in preparing to perform and performing the terminated portion of the work plus a fair and reasonable profit on such portion of the work (such profit shall not include anticipatory profit or consequential damages) less amounts paid or to be paid for accepted supplies or services; provided, however, that if it appears that the Consultant would have sustained a loss if the entire contract would have been completed, no profit shall be allowed or included and the amount of compensation shall be reduced to reflect the anticipated rate of loss;
 - (iii) costs of settling and paying claims arising out of the termination of subcontracts or orders pursuant to Subparagraph (b) of this clause;
 - (iv) the reasonable settlement costs of the Consultant including accounting, clerical, and other expenses reasonably necessary for the preparation of settlement claims and supporting data with respect to the terminated portion of the contract for the termination and settlement of subcontracts hereunder, together with reasonable

storage, transportation, and other costs incurred in connection with the protection or disposition of property allocable to the terminated portion of this contract. Attorney's fees if for any reason it files suit against the government must be paid by the Consultant. The total sum to be paid the Consultant under this Subparagraph shall not exceed the total contract price plus the reasonable settlement costs of the Consultant reduced by the amount of payments otherwise made, the proceeds of any sales of supplies and manufacturing materials under Subparagraph (b) of this Paragraph, and the contract price of work not terminated.

(d) Cost claimed, agreed to, or established under Subparagraph (b) and (c) of this Paragraph shall be in accordance with Chapter 7 (Cost Principles) of the Guam Procurement Regulations.

SECTION XVI. SEVERABLE PROVISIONS:

If any provision of this agreement shall be deemed by a court of competent jurisdiction to be invalid, then such provision shall be deemed stricken from the agreement and the agreement shall be enforced according to its valid and subsisting terms and provisions.

SECTION XVII. GOVERNING LAW AND VENUE:

The validity of this agreement and any of its terms or provisions, as well as the rights and duties of the parties to this agreement, shall be governed by the laws of Guam.

- A. All claims or controversies subject to final resolution under this Article will be submitted to mediation in accordance with the rules of the American Arbitration Association, subject to the conditions and limitations of this paragraph. This agreement to mediate is authorized under 5 GCA 5427 (b) and 2 GAR 9103 (a)(1). The parties shall each pay one-half of the mediation expenses.
- B. In the event the matter or controversy is not resolved through mediation, the GWA General Manager shall, after written request by the Contractor for a final decision, issue a written decision within 30 days. A copy of the decision shall be immediately transmitted to the Contractor by a method that provides evidence of receipt.
- C. Any such decision shall be final and conclusive unless the Contractor files an appeal with the Guam Office of Public Accountability within sixty (60) days of the receipt of the decision. In the event the dispute is not resolved by the OPA, the Contractor may seek redress through the Guam Government Claims Act and/or the Superior Court of Guam.

SECTION XVIII. EFFECTIVE DATE OF AGREEMENT:

This agreement shall take effect upon the date it is signed by the General Manger and the Consultant and the date of this agreement shall be the date upon which the GWA General Manager affixes his signature.

SECTION XIX. GOVERNMENT NOT LIABLE:

- A. GWA assumes no liability for any accident or injury that may occur to the Consultant, his or her agents, dependents, or personal property while en route to or from Guam or during any travel mandated by the terms of this agreement.
- B. GWA shall not be liable to Consultant for any work performed by the Consultant prior to the written and signed approval of this Agreement by the General Manager for GWA and the Consultant hereby expressly waives any and all claims for service performed in expectation of this agreement prior to its signature of the General Manager.

SECTION XX. PRICE ADJUSTMENTS:

Any adjustment in contract price pursuant to clauses in this contract shall be made in one or more of the following ways:

- (a) by agreement on a fixed price adjustment before commencement of the pertinent performance or as soon thereafter as practicable;
- (b) by unit prices specified in the contract or subsequently agreed upon;
- (c) by the costs attributable to the event or situation covered by the clause, plus appropriate profit or fee, all as specified in the contract or subsequently agreed upon;
- (d) in such other manner as the parties may mutually agree; or
- (e) in the absence of an agreement between the parties, by a unilateral determination by the GWA General Manager of costs attributable to the event or situation covered by the clause, plus appropriate profit or fee, all as computed by the GWA General Manager in accordance with generally accepted accounting principles and applicable sections under Chapter 7 (Cost Principles) of the Guam Procurement Regulations and subject to the provisions under Title 5, Chapter 5 of the Guam Code Annotated (Legal and Contractual Remedies).

For any request for a price adjustment, the contractor shall submit cost or pricing data for any price adjustments subject to the provisions of 2 G.A.R. § 3118 of the Guam Procurement Regulations.

SECTION XXI. WARRANTIES UNDER GUAM PROCUREMENT LAW:

- A. Contractor hereby warrants that it will abide by 5 GCA Section 5630 prohibiting gratuities kickbacks and favors in relation to the solicitation and execution of this Contract;
- B. Contractor hereby warrants that it has not retained any person or entity to solicit or secure this Contract, or paid a contingent fee, commission or brokerage fee as proscribed in 5 GCA Section 5631(a).
- Contractor hereby warrants that it has not knowingly influenced a government employee to breach any of the ethical standards set forth in 5 GCA Chapter 5 Article 11 and in Chapter 11 of the Guam Procurement Regulations.
- D. Contractor hereby warrants that no person, providing services on behalf of the Contractor has been convicted of a sex offense under the provisions of Chapter of Title 9 GCA or any offense as defined in Article 2 of Chapter 28, Title 9 GCA; and should any person providing services on behalf of the Contractor be convicted during the course of this Contract, such person shall be immediately removed from GWA projects and GWA will be informed of the conviction within twenty-four (24) hours.

SECTION XXII. INSURANCE:

- A. Engineer shall procure and maintain insurance as set forth in Exhibit A. Engineer shall cause Owner to be listed as an additional insured on any applicable general liability insurance policy carried by Engineer.
- B. Owner shall require Contractor to purchase and maintain policies of insurance covering workers' compensation, general liability, motor vehicle damage and injuries, and other insurance necessary to protect Owner's and Engineer's interests in the Project. Owner shall require Contractor to cause Engineer and its Consultants to be listed as additional insureds with respect to such liability insurance purchased and maintained by Contractor for the Project.
- C. Engineer shall each deliver to Owner certificates of insurance evidencing the coverages indicated in Exhibit A. Such certificates shall be furnished prior to commencement of Engineer's services and at renewals thereafter during the life of the Agreement.
- D. All policies of property insurance relating to the Project, including but not limited to any builder's risk policy, shall allow for waiver of subrogation rights and contain provisions to the effect that in the event of payment of any loss or damage the insurers will have no rights of recovery against any insured thereunder or against Engineer or its Consultants. Owner and Engineer waive all rights against each other, Contractor, the Consultants, and the respective officers, directors, members, partners, employees, agents, consultants, and subcontractors of each and any of them, for all losses and damages caused by, arising out of, or resulting from any of the perils or causes of loss covered by any builder's risk policy and any other

property insurance relating to the Project. Owner and Engineer shall take appropriate measures in other Project-related contracts to secure waivers of rights consistent with those set forth in this paragraph.

- E. All policies of insurance shall contain a provision or endorsement that the coverage afforded will not be canceled or reduced in limits by endorsement, and that renewal will not be refused, until at least 10 days prior written notice has been given to the primary insured. Upon receipt of such notice, the receiving party shall promptly forward a copy of the notice to the other party to this Agreement.
- F. At any time, Owner may request that Engineer or its Consultants, at Owner's sole expense, provide additional insurance coverage, increased limits, or revised deductibles that are more protective than those specified in Exhibit A. If so requested by Owner, and if commercially available, Engineer shall obtain and shall require its Consultants to obtain such additional insurance coverage, different limits, or revised deductibles for such periods of time as requested by Owner, and Exhibit A will be supplemented to incorporate these requirements.

IN WITNESS WHEREOF, the parties have entered into this agreement on the dates indicated by their respective names.

EMPSCO Engineering Consultants	Guam Waterworks Authority:
By:	By: Mison of
PETRONILO Q. VILLALUZ, P.E.	MIGUEL C. BORDALLO, P.E.
President	General Manager
Date: 04 May 2018	Date: 6-1-18
Certified Funds Available:	Approved as to Form
By:	By: UEClas
GREG P. CRUZ	KELLY O. CLARK
GWA Chief Financial Officer	GWA General Counsel
Date:	Date: 5/21/18
Contract Amount: \$702,678.13 Amount Certified: \$702,678.13	

USEPA SRF - Grant No. M96902617

Source of Funding

CORPORATE OR PARTNERSHIP CERTIFICATION AS TO AUTHORIZATION TO BIND

I, REYNALDO M.C. ARCEcertify that I	am the Secretary of the corpora	ation or
managing partner named as Contractor herein; thatPET	RONILO Q. VILLALUZ who	signed
this contract on behalf of the Contractor, was then	President	of said
corporation/partnership by authority of said corporation of its g	governing body, and is within the s	cope of
its corporate/partnership powers to bind said corporation/partn	nership to the terms and conditions	s of this
Signed: May 17, 2018		

(CORPORATE/PARTNERSHIP SEAL)

* * * * * * * END OF CONTRACT * * * * * *

EXHIBIT A



ENGINEERING MANAGEMENT & PLANNING SERVICES CORPORATION

1998 ARMY DRIVE, ROUTE 16, 2/F EMPSCO BLDG., DEDEDO, GUAM 96929 @ PO BOX 21794 GMF, BARRIGADA, GU 96921 TEL (671) 6384716 /6385716 @ FAX (671) 6382136

March 23, 2018

Miguel C. Bordallo, P.E.

General Manager Guam Waterworks Authority Gloria B. Nelson Public Service Building 688 Route 15 Mangilao, Guam 96913

Attention: Thomas F. Cruz, P.E.

Chief Engineer

Subject: Construction Management Services for

Route 4 Relief Sewerline Rehabilitation and Replacement

GWA Project No. \$15-006-EPA

Gentlemen,

We are pleased to submit our estimated fee proposal as follows for the subject based on the proposed scope of work and as specified or indicated in the RFP documents:

I. One Contractor for Schedule A and Schedule B

Note: No change in our negotiated fee

1) Preconstruction	\$ - 0-
2) Construction Phase	\$ 605,683.40
3) Post-Construction Phase	
4) Misc. Expense Items	\$ 17,513.00

Total Estimated fees for Item I\$646,890.22

II. Additive fees, two different Contractors for Schedule A and Schedule B.

Note: Schedule A & Schedule B notice to proceed (NTP) start date shall be commenced at the same time.

1) Preconstruction\$	- 0-
2) Construction Phase\$	55,787.91
3) Post-Construction Phase\$	
4) Misc. Expense Items\$	- 0-

Total Additive fees for Item II \$ 55,787.91

Summary and Details of these fee estimates are attached herewith. Estimates are based on the following:

1) Rehabilitation of sewer system in the villages of Hagatna, Along Route 4 and Route 1, from McDonald's on Route 4, to the Agana Main Sewer Pump Station on Route 1.

Page 1 of 2



ENGINEERING MANAGEMENT & PLANNING SERVICES CORPORATION

1998 ARMY DRIVE, ROUTE 16, 2/F EMPSCO BLOG., DEDEDO, GUAM 96929 € PO BOX 21794 GMF, BARRIGADA, GU 96921 TEL (671) 6384716 /6385716 € FAX (671) 6382136

- 2) Work under "Schedule A" consist of replacing of 24" Spirolite pipe with 30" PVC pipe, install new 18" PVC intertie, construction of precast concrete manholes, sewer manhole rehabilitation with epoxy coating, channel construction, disconnection and re-connection of lateral sewer pipes, abandoning existing sewer pipes and providing temporary bypass and traffic control as necessary to complete the rehabilitation and replacement work.
- 3) Work under "Schedule B" consist of CIPP lining 21", 24", 30" and 36" existing sewer pipes and providing temporary bypass and traffic control as necessary to complete the rehabilitation work.
- 4) Construction phase: 450 consecutive calendar days.
- 5) Scope of Work (See attached SOW from RFP document) including paragraph E.3, Testing
- 6) Contract will be on a time and material (T&M) basis.
- 7) Project meetings included for this project based on 15 monthly meetings and 60 weekly meetings.

Please give us a call or contact us via email if you have questions regarding this proposal. Thank you very much.

Sincerely,

Al Tyrone A. de Guzman, P.E.

Project Manager

EMPSCO Engineering Consultants

Attachments:

- 1) GWA CM Fee Summary One Contractor for Schedule A&B
- 2) GWA CM Fee Breakdown cost One Contractor for Schedule A&B
- 3) GWA CM Man-hour Breakdown One Contractor for Schedule A&B
- 4) GWA CM Fee Summary_Additive Two Contractor under Schedule A&B
- 5) GWA CM Fee Breakdown cost_Additive Two Contractor under Schedule A&B
- 6) GWA CM Man-hour Breakdown_Additive Two Contractor under Schedule A&B
- 7) Scope of work for RFP-09-ENG-2017

CONSTRUCTION MANAGEMENT SERVICE FOR ROUTE 4 RELIEF SEWERLINE REHABILITATION & REPLACEMENT GWA PROJECT NO. \$15-006-EPA

	PAYMENT		Lump sum	Т	T&M		Total
Α	PRECONSTRUCTION						-10-10
_	Selection of Design Team	\$	-			\$	
_	Cost Estimating	\$	-			\$	
	Constructability Review	\$	-			\$	
	Document Review	\$	-			\$	
5	Value Engineering	\$				\$	
	Contract Bidding	\$	-			\$	
	SUBTOTAL A PRECONSTRUCTION	\$	-	\$		\$	
3	CONSTRUCTION PHASE						
	Project Controls						
1	Project Correspondence				27,158.28	\$	27,158
2	Submittals				25,078.88	\$	25,078
3	Payment Requests				31,477.28	\$	31,47
4	Project Meetings				38,972.00		38,972
5	Requests for Information			_	25,078.88	\$	25,078
6	Claims and Disputes				25,078.88	_	25,07
7	Project Records				26,898.08	\$	26,898
	subtotal	\$	•	\$	199,742.28	_	199,742
	Construction Inspection			_		\$	
_	Onsite Inspector			_	291,834.88	\$	291,83
_	Acceptance of Work		- 17	_	11,569.28	\$	11,569
10	Stop Work Orders			ļ.,		\$	
	subtotal	\$	-	\$	303,404.16	\$	303,404
	Change Orders	_		_			
_	Change Order Review			⊢	13,717.12	_	13,71
_	Design Change			-	12,539,44	\$	12,539
_	DCVR			-	12,539.44	_	12,539
15 (Negotiations			_	12,539.44	\$	12,539
	Change Order Documents	_			14,358.64	\$	14,358
	subtotal	\$	•	\$	65,694.08	\$	65,694
	Construction Survey			-	4.042.02	_	4.040
	Pipeline Alignments	_			4,842.92	\$	4,842
1/	Elevations	4		Ś	4,842.92 9,685.84	\$	4,842 9,685
_	subtotal Project Closeout	3		-	3,003.04	3	3,00.
_	Timely Completion				12,002.58	\$	12,002
_	Punchlist Development			-	6,529.38	_	6,529
_	Inspections	_			8,625.08	\$	8,625
_	Training and Warranty				0.00	\$	0,0
	subtotal	Ś		\$	27,157.04	\$	27,157
	SUBTOTAL B CONSTRUCTION PHASE	\$		\$	605,683.40	\$	605,683
_	POST CONSTRUCTION	_		-	7 620 00	^	7.636
_	Final Report	_		-	7,620.90 7,257.06	\$	7,620
$\overline{}$	Project Records			-		\$	
3	Record Drawings SUBTOTAL C POST CONSTRUCTION	Ś		\$	8,815.86 23,693.82	\$ \$	8,815 23,69 3
	SOBTOTAL C POST CONSTRUCTION	à.		3	23,033.02	3	25,053
	EXPENSE ITEM						
	Mailing & expediting		0.00	_		\$	
	Report Reproduction				2,800.00		2,800
_	Drawing and Construction docs Reproduction		1,000.00			\$	1,000
	Photo film & development		0.00	_		\$	
	Fuel				4,000.00	\$	4,000
	Office Supplies		600.00			\$	600
-	Digital Cameras		0.00			\$	
_	Testing				8,363.00	\$	8,363
-	POST CONSTRUCTION						
	Mailing & expediting		0.00		9	\$	
	Report Reproduction		250.00			\$	250
	Record Drawing Reproduction		500.00	_		\$	500
- 4	SUBTOTAL D EXPENSE ITEMS	\$	2,350.00	5	15,163.00	\$	17,513
-							

CONSTRUCTION MANAGEMENT SERVICE FOR ROUTE 4 RELIEF SEWERLINE REHABILITATION AND REPLACEMENT GWA PROJECT NO. \$15-006-EPA

Phase Letter and Task Number	Task Description	Principal Engineer	Project Manager	Project Engineer	Project Inspector	Secretary/Clerk	CADD Operator	3- Man Survey Crew	Geo. Subcontract	Amou
	HOURLY LABOR RATES	\$ 147.21	\$ 147.21	\$ 112.58	\$ 95.27	\$ 45.48	\$ 57.42	\$ 1,210.73		
	ONSTRUCTION		EARCH.					THE RESERVE		
	tion of Contractor		_			_				
	stimating ructability Review									
	ment Review									
_	Engineering									
	act Bidding									
	OTAL A. PRECONSTRUCTION						0.49			15
Contract of the last	ENTROPIC TURBLE	10 to 10	11/19-25		12. W	TO CHANGE	A STORY			
	STRUCTION PHASE et Controls		-							
	ct Correspondence	8	60	120		80				27,
2 Subm		8	40	160			- 39			25,
	ent Requests	8	40	160	60	15				31,4
	ct Meetings		40	160	120	80				38,
5 Requ	ests for Information	8	40	160						25,
6 Claim:	s and Disputes	8	40	160						25,
7 Proje	ct Records	8	40	160		40				26,
	truction Inspection									
	e Inspector	8	40	160	2800					291,
	tance of Work	8	40	40	0	_	_			11,
	Work Orders	3				-	_		_	
	ge Orders Managements	8	24	80						13,
	ge Order Review	8	24	80						12,
13 DCVR	n Change		24	80			- 1			12,5
	tiations		24	80						12,
	ge Order Documents		24	80		40				14,3
	truction Survey	8 -	, a				- 3			
16 Pipeli	ne Alignments							4		4,3
17 Eleva	tions							4		4,1
Proje	ct Closeout / Completion									
18 Timel	y/Substantial Completion	8	30	40	20					12,
	nlist Development	8	18	24						6,:
20 Inspe		8	20	40					_	8,0
	ing and Warranty JBTOTAL B. CONSTRUCTION PHASE	_		_			_			605,6
30	DETOTAL B. CONSTRUCTION PHASE									555,5
C POST	CONSTRUCTION									
	Report	2	24	24		24				7,6
	ct Records	2	24	24		16				7,2
	rd Drawings	2	24	24	24	-	_			23,6
	SUBTOTAL C. POST CONSTRUCTION									23,0
D EXPE	NSE ITEMS									
	g & expediting						100			
	t Reproduction									2,8
3 Dwg 8	construction does Reproduction									1,0
	film & development	8								
5 Fuel										4,0
	Supplies									
	Cameras									8,3
8 Testin										8,:
	CONSTRUCTION a & expedition									
	g & expediting t Reproduction									
	d Drawing Reproduction									
, necon	SUBTOTAL D. EXPENSE ITEMS									17,5
		10			1	-			3	
	AL FEE (A+B+C+D)									646,89

CONSTRUCTION MANAGEMENT SERVICE FOR ROUTE 4 RELIEF SEWERLINE REHABILITATION AND REPLACEMENT GWA PROJECT NO. S15-006-EPA

MAN-HOURS CALCULATION

	per 30 CI			months			
		ITEM DESCRIPTION	Qty	Unit	Multiplier	Unit	Manhour
B. CON	STRUCTION	PHASE					
Project							
1. Proje	ct Correspo						
	Project Er		60.0	wks	2	hr/wks	120.0
	60.0	wks		-			
	Project M	anager	60	wks	1	hr/wks	60
	60.0	wks					
	Principal I		1.0	Is	8	hr	8
	1.0	lpsm		1			
	Secretary	/Clerk	60.0	wks	1.333	hr/wks	80.0
	60.0	wks					
2. Subm	ittals						
	Project Er	ngineer	54.0	sub	3	ave.hr/sub	162.0
	54.0	submittals					
	Project M	00000	54.0	sub	0.75	hr/sub	41
	54.0	submittals	34,0	Sub	0.70	THITSUD	71
	Principal I	Engineer	1.0	Is	8	hr	8
	1.0	lpsm					
3 Pavm	ent Request						
o. i ayın	Project In:	spector	15.0	months	4	ave.hr/mo	60.0
	15,0	months					
	D		15.0	months	10.667	hr/mo	160.0
	Project Er	months	15.0	monus	10,667	Пілпо	100.0
	15,0	8 hrs plus review time with PM					
	Project Ma	anager	15.0	months	2.667	hr/mo	40.0
	15.0	months	10.0				
	Determinal	- Carlonar	1.0	Is	8	hr	8.0
	Principal E	ingineer Ipsm	1,0	13	0	111	0.0
	1.0	likani					
	Secretary	/Clerk	15.0	months	1	hr/mo	15.0
	15.0	months					Fish 1
4. Projec	Project In:	operator	60.0	wks	2	hr/wks	120.0
	Project ins	Speciof	0.00	WKS	4	THI/WKS	120,0

	ITEM DESCRIPTION		Qty	Unit	Multiplier	Unit	Manhour
F	roject En		60.0	wks	2	hr/wks	120.0
	60.0	wks	60	wks	0.6667	hr/wks	40.0
		plus, 40mins prep of meeting minutes	-	_		-	400.0
-	No14 B B a	total manhours	15	montho	2.6667	hr/ma	160.0
F	roject Ma	months	15	months	2.6667	hr/mo	40.0
	15.0	monus	1	-			-
S	ecretary/	Clerk	60.0	wks	1.3333	hr/wks	80.0
	60.0	wks					
		prep docs related to the progress meetings					
5. Request f	or Inforn	nation					
	roject En		60.0	wks	2.667	hr/wk	160.0
	60.0	wks	0.0				
F	roject Ma		15	months	2.6667	hr/wks	40.0
	15,0	months		-			
TE.	rincipal E	ngineer	1.0	Is	8	hr/wks	8.0
-	1.0	lpsm	1,0	10		Timwww	0.0
					- / -		
6. Claims ar							
ĮP	roject En		60.0	wks	2,667	hr/wks	160.0
	60.0	wks					
IP	roject Ma	nager	15	months	2.6667	hr/mo	40.0
<u>'</u>	15.0	months	10	month	2,0001	111711110	10.0
P	rincipal E	ngineer	1.0	Is	8	hr	8.0
	1.0	lpsm					
			-			1	
7. Project Re	e cords roject En	ainoar	60.0	wks	2.667	hr/wks	160.0
	60.0	wks	00.0	WAYS	2.007	TIITYVKS	100.0
	00.0	l who					
P	roject Ma	nager	15	months	2.6667	hr/mo	40.0
	15.0	months					
P	rincipal E		1.0	Is	8	hr	8.0
	1.0	lpsm		-		-	+ 15
	ecretary/	 Clerk	15.0	wks	2.667	hr/mo	40.0
	15.0	months	10,0	***************************************	2.507	111110	10.0
Constructio		tion					
8. Onsite Ins		CO states C states and control of the control of th	200	welchous	0	bridaya	2880
P	roject Ins	pector 60 wks x 6 wrkdays minus holiday, 10 days holiday a yr	360 10	wrkdays days	8	hr/days hr/days	-80
		total manhours	10	uays	0	iliruays	2800
		total mailliours					2000
P	roject En	gineer	40.0	visit	4	hr/visit	160.0
	40.0	visit on a 15 months proj sched					
				1			
P	roject Ma		15	visit	2.667	hr/visit	40
	15.0	visit on a 15 months proj sched					

Page 4 of 9

ITEM DESCRIPTION Principal Engineer	Qty	Unit	Multiplier	Unit	Manhou
1.0 Ipsm, case basis	1	Is	8	hr	8
iponi, casa pagis	-	1.0		6	
9. Acceptance of Work					
Project Inspector					
0	0				0
	45.0		0.007	1 () (40
Project Engineer	15.0	visit	2.667	hr/visit	40
15.0 visit on a 15 months proj sched		-			_
Project Manager	15.0	visit	2.667	hr/visit	40
15.0 visit on a 15 months proj sched	10.0	TTOIL TOIL	2,001	THIS VIOL	
role file and to morning projection					
Principal Engineer					
1.0 Ipsm, case basis	1	ls	8	hr	8
	1/				
10. Stop Work Order					
01					
Change Order Managements 11. Change Order Review	- 10	-	21	-	
Project Engineer	4.0	ch order	20	hr/co	80
4.0 change order	4.0	CIT OF GCT	20	111700	- 00
incl, evaluation, negotiation and recom.	-				
mon ordination, nogentation and restrict					
Project Manager	4.0	ch order	6	hr/co	24
4.0 change order					
Principal Engineer			_		1
1.0 lpsm	1	ls	8	hr	8
40 Pasien Channe				1000	1
12. Design Change Project Engineer	1.0	Is	80	hr	80
1.0 lpsm	1,0	13	00	100	- 00
prep changes to the Contract docs					
proportioning of the Contract was					
Project Manager	1.0	ls	24	hr	24
1.0 lpsm					
13. DCVR					
Project Engineer	1.0	Is	80	hr/co	80
1.0 Ipsm				-	1
coor, w/ doR, ammendments & solicit fe	7				
Project Manager	1.0	Is	24	hr/co	24
1.0 lpsm	1.0	,5	27	111700	
The point					
14. Negotiations					
Project Engineer	4.0	ch order	20	hr/co	80
4.0 prep independent cost estimate					
Project Manager	4.0	ch order	6	hr/co	24
4.0 review prep independent cost estimate					
45 Change Order Desuments				-	
15. Change Order Documents Project Engineer	4.0	ch order	20	hr/co	80
4.0 change order docs	4.0	on order	20	111/00	00
1 4.0 Grange order docs					

Page 5 of 9

-		ITEM DESCRIPTION	Qty	Unit	Multiplier	Unit	Manhour
	Project M		4.0	ch order	6	hr/co	24
	4.0	change order docs					
	Secretary	/ / Clerk	4.0	ch order	10	hr/co	40
	4.0	prep change order docs					
		ompletion within 30 CD					
18. Sub		nely Completion					
	Project In		10.0	wrkdays	2	hr/days	20
	10.0	wrkdays					
)D :		40.0	i a sel cel es re	4	bridayo	40
	Project E		10.0	wrkdays	4	hr/days	40
	10.0	wrkdays				-	
	Project M	anager	10.0	wrkdays	3	hr/days	30
	10.0		10.0	Wilkdays	0	Tillradys	- 00
	10.0	wrkdays	-			-	
	Principal	Engineer				1	
	1.0	lpsm	1	Is	8	hr	8
	1,0	ppoin		1.0		1	1
19. Pun	chlist Docu	ments					
	Project In		0.0		=		0
	0.0	io positor					
	1 0.0						
	Project E	ngineer	6,0	wrkdays	4	hr/days	24
	6.0	wrkdays					
	Project M	lanager	6.0	wrkdays	3	hr/days	18
	6.0	wrkdays					
	- per						
		Engineer					
	1.0	lpsm	1	Is	8	hr	8
		T. 10 F. 1				-	
20. Insp		-Final, & Final	0.0				0
	Project In	spector	0.0			1	U
	0.0						
	Project E	nginoore	10.0	wrkdays	4	hr/days	40
	10.0	wrkdays	10.0	WINGays	4	Til/days	70
	10.0	windays					
	Project M	anager	10.0	wrkdays	2	hr/days	20
	10.0	wrkdays	10.0	day o			
	10.0	,Nady					
	Principal	Engineer					
	1.0	lpsm	1	Is	8	hr	8
	-						
21. Trair	ning and War	ranty					
	CHILD						
	T CONSTRU	CTION					
22. Fina	Report				0.4	budge : : : d	
	Project E		1.0	report	24	hr/report	24
382774	1.0	final report					
	In		4.0	unment.	0.4	brirenant	24
	Project M		1.0	report	24	hr/report	24
	1.0	final report				1	

Page 6 of 9

		ITEM DESCRIPTION	Qty	Unit	Multiplier	Unit	Manhours
	Principal E	ngineer	1.0	report	2	hr/report	2
	1.0	Final report					
	Secretary	/ Clerk	1.0	report	24	hr/report	24
	1.0	Final report					
23. Pr	oject Records						
	Project En	gineers	1,0	report	24	hr/report	24
	1.0	final report		-			
	Project Ma	anager	1.0	report	24	hr/report	24
	1.0	final report					
	Principal E	Engineer	1.0	report	2	hr/report	2
	1.0	Final report					
	Secretary	/ Clerk	1.0	report	16	hr/report	16
	1.0	Final report					
24. Re	cord Drawings						
	Project En		1.0	lot	24	hr	24
	1.0	As-built review and coordination w/ KTR					
	Project Ma	anager	1.0	lot	24	hr	24
	1.0	As-built review and coordination w/ KTR					
	Principal E	Engineer	1.0	lot	2	hr	2
	1.0	As-built review					
	Project Ins	spector	1.0	lot	24	hr	24
	1.0	As-built review					

Fuel Consumption Summary:

No. of trips to Proj Site 2 trip per day

Miles per trip 16.2 miles from Route 16 (office) to the project site (2 vechicle)

Total no. of Miles

Miles per gallon of vehicle

Total gallon

U/C

32.4 miles

12

2.700

4.12

Calendar days 360 workdays

Total Fuel Cost \$4,004.64

Report Reproduction

 colored sheets
 40 sheets
 \$ 1.00 per sheet
 =
 \$ 40.00

 B/W sheets
 210 sheets
 \$ 0.70 per sheet
 =
 \$ 147.00

 Total sheet per report
 250 sheets
 \$ 187.00

\$ 187.00 x 15 months = \$ 2,805.00

Office Supply

Tabs, Com Bind spine, CD/DVD, index card 1 Lpsm x \$ 600 \$ 600,00

CD sleeves, etc.

Page 7 of 9

ITEM DESCRIPTION	Qty	Unit	Mul	tiplier	Unit Manhours
Drawing and Construction docs reproduction print of additional copy of drawings, specs, and other related docs on the project	1 Lpsm	x	\$	1,000	\$ 1,000
Post Construction Report Reproduction print final report and addtl document related to the proj	1 Lpsm	x	\$	250	\$ 250,00
Record Drawing Reproduction print As-built drawings and related documents related to the proj	1 Lpsm	x	\$	500	\$ 500.00
Testing i. concrete cylinder testing					
a. Concrete collar for paved area 3 MH x \$100 per cylinder sample (laboratory test) x 3 sample 3 MH x \$ 60/hr (stand by time) x 1 hour = Laboratory technician = 3MH x \$52/hr x 1hr =	=	\$900 \$180 \$156			
b. Controlled Low Strength material (CLSM) @ every 100 ft 5 test x \$100 per cylinder sample (laboratory test) x 3 sample : 5 test x \$60 hr (stand by time) x 1 hr = Laboratory technician = 5 test x \$52/hr x 1 hr =	=	\$1,500 \$300 \$260			
i. Total concrete cylinder testing = \$3,296					
iii. Grout testing					
a. Rehabilitation of sewer manhole 7 MH x \$50/test MH = 7 MH x \$60/hr (stand by time) x 1hr = Laboratory technician = 7 MH x \$52/hr x 1 hr =		\$350 \$420 \$364			
iii. Total grout testing = \$1,134					
iv. Field density for compaction control					
15 test x \$115/test = \$1,725 Field technician, per hour = 15 test x \$52/hr =		\$780			
iv. Total field density for compaction control = \$2,505					
v. Soil Density test and reports a. Particle size distribution - Sieve analysis 2 test x \$65 = \$130					

Page 8 of 9

b. Maximum Dry Density - Proctor Analysis 4 test x \$135 = \$540 ITEM DESCRIPTION Qty Unit Multiplier Unit Manhours

c. LL, PL PI - Plasticity Limits

1 test x \$205 = \$205

d. Field technician= 4 test x \$52/hr x 1 hr = \$208
e. Senior Engineer = 3 test x \$115/hr x 1 hr = \$345

v. Total soil density test and reports

\$1,428

Total Testing cost =

\$8,363

Notes:

All testing unit cost includes;

a. 10% - Profit, Admin Fee

b. 4,17% - Gross Receipt Tax (GRT)

CONSTRUCTION MANAGEMENT SERVICE FOR ROUTE 4 RELIEF SEWERLINE REHABILITATION AND REPLACEMENT GWA PROJECT NO. S15-006-EPA

	PAYMENT		Lump sum		T&M		Total
Α	PRECONSTRUCTION	Г					
_	Selection of Design Team	\$	-			\$	
	Cost Estimating	\$	-			\$	-
	Constructability Review	\$	-			\$	
_	Document Review	\$	-	-		\$	
	Value Engineering	\$	-			\$	
_	Contract Bidding	\$				\$	
-	SUBTOTAL A PRECONSTRUCTION	\$		\$		\$	
	30BTOTAL A PRECONSTRUCTION	Ť		Ť		-	
3	CONSTRUCTION PHASE						
	Project Controls						
1	Project Correspondence				0.00	\$	
2	Submittals				9,551.79	_	9,551
3	Payment Requests	9		9	0.00	_	
4	Project Meetings				19,486.00	\$	19,486
5	Requests for Information			8	0.00	\$	
6	Claims and Disputes				0.00	\$	
7	Project Records				0.00	\$	
	subtotal	\$	-	\$	29,037.79	\$	29,037
	Construction Inspection	<u> </u>				\$	
ρ	Onsite Inspector				0.00	\$	
_		-			0.00	\$	
_	Acceptance of Work	-			0.00	\$	
10	Stop Work Orders	_				_	
_	subtotal	>	·	\$	-	\$	
_	Change Orders	_				-	
	Change Order Review				3,576.49	\$	3,576
12	Design Change				1,195.06		1,195
13	DCVR	8			1,342.27	\$	1,342
14	Negotiations				2,078.32	\$	2,078
15	Change Order Documents	Ĭ.		1	1,671.40	\$	1,671
	subtotal	\$	-	\$	9,863.54	\$	9,863
	Construction Survey						
16	Pipeline Alignments				0.00	\$	
_	Elevations				0.00	\$	
	subtotal	Ś		\$		\$	
	Project Closeout	_					
18	Timely Completion				7,690.04	S	7,690
	Punchlist Development				3,411.90	_	3,411
	Inspections	-			5,784.64		5,784
_		_			0.00	_	3,,01
21	Training and Warranty			-		_	10 000
-	subtotal			\$	16,886.58	\$	16,886
-	SUBTOTAL B CONSTRUCTION PHASE	\$	-	>	55,787.91	\$	55,787
	POST CONSTRUCTION		7,77	9			
1	Final Report				0.00	\$	
2	Project Records			7	0.00	\$	
-	Record Drawings				0.00	\$	
	SUBTOTAL C POST CONSTRUCTION	\$		\$	- 1	\$	
	EVDENIES ITEMA			8			
-	EXPENSE ITEM	-	0.00	-	-	ė	
$\overline{}$	Mailing & expediting		0,00	-	0.00	\$	
	Report Reproduction		2.55	_	0.00	\$	
	Drawing and Construction docs Reproduction		0.00			\$	
	Photo film & development		0.00		- 2	\$	-
	Fuel				0.00	\$	
	Office Supplies		0.00			\$	
7	Digital Cameras		0.00		10	\$	
$\overline{}$	Testing		i i		0.00	\$	
	POST CONSTRUCTION						
	Mailing & expediting		0.00			\$	
	Report Reproduction		0.00			\$	
_	Record Drawing Reproduction		0.00			\$	
	SUBTOTAL D EXPENSE ITEMS	\$	-	\$		\$	
	SOUTOTAL D'EXPENSE HEIVIS	7	- 32	7	-	Ψ.	
-	TOTAL FEE (A+B+C+D)					ć	EE 707
						\$	55,787.

CONSTRUCTION MANAGEMENT SERVICE FOR ROUTE 4 RELIEF SEWERLINE REHABILITATION AND REPLACEMENT GWA PROJECT NO. \$15-006-EPA

-									-	
Phase Letter and Task Number	Task Description	Principal Engineer	Project Manager	Project Engineer	Project Inspector	Secretary/Clerk	CADD Operator	Wan Survey Grew .*	Geo. Subcontract	Amount
A	HOURLY LABOR RATES PRECONSTRUCTION	\$ 147.21	\$ 147.21	3 112,58	\$ 95.21	3 43.46	3 37.42	\$ 1,210.73		CONTRACTOR OF THE PARTY OF THE
1	Selection of Contractor	-								0.0
2	Cost Estimating									0.0
3	Constructability Review	- 9								0.0
4	Document Review	1		-		i .				0.0
5	Value Engineering	- 3								0.0
6	Contract Bidding									0.0
	SUBTOTAL A. PRECONSTRUCTION	- 5								\$ -
at last	to the case of the state of the state of					9-36	September 1	The State of		
В	CONSTRUCTION PHASE	- 3					1			
	Project Controls									
1	Project Correspondence		3							0.0
2	Submittals	4	15	60						9,551.7
3	Payment Requests				-					0.0
4	Project Meetings		20	80	60	40				19,486.0
5	Requests for Information	- 2								0.0
6	Claims and Disputes	- 4			_					0.0
7	Project Records									0.0
8	Construction Inspection		_							0.0
9	Onsite inspector Acceptance of Work		-							0.0
10	Stop Work Orders	_								0.0
10	Change Orders Managements		5.	-						
11	Change Order Review	3	6	20						3,576.4
12	Design Change		2	8						1,195.0
13	DCVR		3							1,342.2
14	Negotiations		8							2,078.3
15	Change Order Documents	- 3	4	8		4				1,671.4
	Construction Survey									
16	Pipeline Alignments	3	<u> </u>	X	V					0.0
17	Elevations									0.0
	Project Closeout / Completion									
18	Timely/Substantial Completion	4	20	20	20					7,690.0
19	Punchlist Development	2	12	12						3,411.9
20	Inspections	4	20	20						5,784.
21	Training and Warranty									
	SUBTOTAL B. CONSTRUCTION PHASE									55,787.5
-						_				
_	POST CONSTRUCTION	-							-	0.
	Final Report									0.0
	Project Records	-	-							0.0
24	Record Drawings SUBTOTAL C. POST CONSTRUCTION						2			0.0
+	SUBTOTAL C. POST CONSTRUCTION									0.0
D	EXPENSE ITEMS				7					
	Mailing & expediting									0.0
	Report Reproduction									0.0
	Dwg & construction docs Reproduction									0.1
	Photo film & development									
	Fuel		19	2	2				1	0.
_	Office Supplies									0.
_	Digital Cameras		1		-	\$150 L.				
8	Testing								6 3	0.
0 - 0	POST CONSTRUCTION				G	3 1 - 1				0.
1	Mailing & expediting				-	3-1-				0.
	Report Reproduction	- 5								0.
3	Record Drawing Reproduction			10						0.
	SUBTOTAL D. EXPENSE ITEMS									0.4
_										

CONSTRUCTION MANAGEMENT SERVICE FOR ROUTE 4 RELIEF SEWERLINE REHABILITATION AND REPLACEMENT GWA PROJECT NO. \$15-006-EPA

MAN-HOURS CALCULATION

II. ADDITI' 450	VE - TWO (CD per 30 CI	CONTRACTORS FOR SCHED. A & SCHED. = 15 months X	. B 4	weeks\ months	=	60	weeks
		ITEM DESCRIPTION	Qty	Unit	Multiplier	Unit	Manhours
B. CONST	RUCTION						
Project Co	ontrol						
1. Submit							
	Project Er		20.0	sub	3	ave.hr/sub	60.0
	54.0	submittals					
			20.0	aula	0.75	br/oub	15
	Project Ma		20.0	sub	0.75	hr/sub	13
	54.0	submittals					
	Principal I	Engineer	1.0	Is	4	hr	4
	1.0	Ipsm	1,0	10			
	1.0	jipom .					2
2. Project	Meeting						
	Project In:	spector	30.0	wks	2	hr/wks	60.0
	60.0	wks					
	Project Er	ngineer	30.0		2	hr/wks	60.0
	60.0	wks	30	wks	0.6667	hr/wks	20.0
		plus, 40mins prep of meeting minutes					00.0
		total manhours	7.0		0.0007	la u/ua a	80.0 19.2
	Project Ma		7.2	months	2.6667	hr/mo	19.2
	15,0	months		-			
	Coereten	Clork	30.0	wks	1.3333	hr/wks	40.0
	Secretary.	wks	30,0	WING	1.0000	TH/ WICO	10.0
	00.0	prep docs related to the progress meetings					
		prop doco rolated to the progress meetings					
Change O	rder Mana	gements					
3. Change	Order Re						
	Project Er		1.0	ch order	20	hr/co	20
	4.0	change order					
		incl, evaluation, negotiation and recom.					
	Dunia at AA		1.0	ch order	6	hr/co	6
	Project Ma 4.0		1.0	CHOIGE	0	111700	Ų
	4.0	change order					
	Principal I	Engineer					
	1.0	lpsm	1	ls	3	hr	3
							1
4. Design							
	Project Er	gineer	1.0	ls	8	hr	8
	1.0	lpsm					
		prep changes to the Contract docs					
	1		4.5	1-	0.4	h.,	2
	Project Ma		1.0	ls	2.4	hr	2
	1.0	lpsm					1

		ITEM DESCRIPTION	Qty	Unit	Multiplier	Unit	Manhours
5. DCVR			-				-
	Project En	aineer	1.0	Is	8	hr/co	8
	1.0	lpsm			7-72		
		coor, w/ doR, ammendments & solicit fee					
						-	- Ma
[F	Project Ma	anager	1.0	ls	3	hr/co	3
	1.0	lpsm					
0. 11 41. 41			-	-		-	-
6. Negotiati	ons Project En	gipoor	1.0	ch order	8	hr/co	8
	4.0	prep independent cost estimate	1.0	Cit Older		111700	- 0
	1.0	prop macpondom oost ootimate	1				
F	Project Ma	nager	1.0	ch order	8	hr/co	8
	4.0	review prep independent cost estimate					
100						-	
7. Change (_		
F	roject En		1.0	ch order	8	hr/co	8
	4.0	change order docs	-	-			
Ic	Project Ma	nager	1.0	ch order	4	hr/co	4
	4.0	change order docs	1.0	on order	7	111700	7
	7.0	January or do a do a					
18	Secretary .	/ Clerk	1.0	ch order	4	hr/co	4
	4.0	prep change order docs					
		mpletion within 30 CD					
		y Completion					
Į.	roject Ins		10.0	wrkdays	2	hr/days	20
	10.0	wrkdays	-			-	
1	Project En	gineer	10.0	wrkdays	2	hr/days	20
1	10.0	wrkdays	10.0	Windays		Illinaayo	20
	10.0	middys	17				
F	roject Ma	nager	10.0	wrkdays	2	hr/days	20
	10.0	wrkdays		-			
						1	
F	Principal E						
	1.0	lpsm	1	Is	4	hr	4
	_						
9. Punchlist						-	-
-	roject Ins 0.0	pector				-	_
	0.0						
IF.	roject En	gineer	6.0	wrkdays	2	hr/days	12
	6.0	wrkdays	-,,-				·-
F	roject Ma	nager	6.0	wrkdays	2	hr/days	12
	6.0	wrkdays					
F	rincipal E		4	la la		he	
	1.0	lpsm	1	Is	2	hr	2
10 Incocci	on Dro	Final, & Final					
	roject Ins						
r	0.0	posioi					
	0.0						
Ic	roject Eng	nineers	10.0	wrkdays	2	hr/days	20

Page 4 of 5

ITEM DESCRIPTION	Qty	Unit	Multiplier	Unit	Manhours
10.0 wrkdays				1,000	
Project Manager	10.0	wrkdays	2	hr/days	20
10.0 wrkdays					
Principal Engineer					
1.0 lpsm	1	ls	4	hr	4
10.2.7.90					



Gloria B. Nelson Public Service Building • 688 Route 15, Mangilao, Guam 96913 • Tel. (647) 300-6036

September 20, 2018

Jean Yeon Yu President Propacific Builder Corporation 750 Route 8 Suite 202, Hanam Plaza Barrigada, Guam 96913

Re: Formal Contract between GWA and Propacific Builder Corporation

Project: Route 4 Relief Sewerline Rehabilitation and Replacement (Re-Bid), Schedule A

GWA Project No. S15-006-EPA

Approved Original Contract

Subject: Notice To Proceed

Hafa Adai Ms. Yu,

Enclosure:

You are hereby notified to commence work in accordance with the enclosed approved contract dated September 13, 2018 on or before September 25, 2018 and you are to fully complete the project within 450 calendar days thereafter.

The date of completion of all work is, therefore, not later than December 19, 2019.

THOMAS F. CRUZ, P.E. Chief Engineer

Receipt of the above Notice to Proceed is hereby acknowledged this 21st September day of September , 2018.

Contractor: Print Name & Title: Jean, Yy, Owner

Signature:



GUAM WATERWORKS AUTHORITY

Gloria B. Nelson Public Service Building • 688 Route 15, Mangilao, Guam 96913 • Tel. (647) 300-6036

August 29, 2018

Whittney Schulte Contracting & Attesting Officer Insituform Technologies, LLC 17988 Edison Avenue Chesterfield, MO 63005

Re:

Formal Contract between GWA and Insituform Technologies, LLC

Project:

Route 4 Relief Sewerline Rehabilitation and Replacement (Re-Bid), Schedule B

GWA Project No. S15-006-EPA

Subject:

Notice To Proceed

Hafa Adai Mr. Schulte,

You are hereby notified to commence work in accordance with the enclosed approved contract dated August 29, 2018 on or before September 3, 2018 and you are to fully complete the project within 480 calendar days thereafter.

The date of completion of all work is, therefore, not later than December 26, 2019.

Sincerely,

THOMAS F. CRUZ, P.E

Chief Engineer





ENGINEERING MANAGEMENT & PLANNING SERVICES CORPORATION

1998 ARMY DRIVE, 2/F EMPSCO, DEDEDO, GU 96929 PO BOX 21794 GMF, BARRIGADA GU 96921 TEL (671)638-4716/5716 FAX (671)638-2136

LETTER OF TRANSMITTAL

TO:	Engineerin Gloria B. N	TERWORKS AUTH g Division elson Public Servio 15, Mangilao, Gua	e Building	DA	TE: November 13, 2019
ATTN:	JOHN RIEG Project Ma				
RE:	for Route 4 Rehabilitat	on Management S I Relief Sewer Line ion and Replacem ect No. S15-006-EP	ent		
	WE ARE SE	NDING YOU		PURPOSE	OF TRANSMITTAL
	[Attachments			X For Approval For Information Use Only
	[X Under a Separa	ate Cover		For Review and Comment
	L	via <i>HAND DELI</i>			As Requested
QTY	UNIT	REF NO		DE	SCRIPTION
1	set	Hard Copy	Signed Change Order	No. 1 (Original)	
		· · · · · · · · · · · · · · · · · · ·			
REMAR	KS:	REC	EIVED BY:		
RECE	IVED BY	Print	12 (17)(11)(1/2)	ISSUED BY:	NILO Q VILLALUZ
	SIGNED C	aldwell Date	ature: ////////////////////////////////////	SIGNED:	11/13/0119



GUAM WATERWORKS AUTHORITY

Gloria B. Nelson Public Service Building 688 Route 15, Mangilao, GU 96913 Engineering Division Phone: (671) 300-6058 Fax: (671) 647-2621

CHANGE ORDER NO. 1 Project No. & Title: Route 4 Relief Sewerline Rehabilitation and Replacement GWA Project No. S15-006-EPA **EMPSCO Engineering Consultants** Original Contract Date: June 1, 2018 Contractor's Name: TO: **EMPSCO Engineering Consultants** You are directed to make changes noted below in the subject contract. The changes are accepted by: PREPARED BY: Representative (Print Name & Title) Contracto George Watson Project Engineer Petronilo Q. Villaluz, P.E. Signature Date John Riegel P.E. Managing Engineer RECOMMEND APPROVAL: G.L. NO. S203.105321.520000 793 OM Contract No. Vendor No.: 15587 Thomas Cruz, P.E. Date \$230,759.62 **Chief Engineer** Amount: Nature of Changes: This Change Order serves to extend the contract time by 216 days and provides for an additional cost of \$230,759.62. These changes are necessary to continue providing CM services for the construction of sewer improvement facilities under two GWA construction contracts - one with PPBC, one with InsituForm. The extension of 216 days is required to extend the Construction Management (CM) Services to the end of June 2020 due to severe delays throughout the project mainly from permit requirements. The total cost of the additional time is estimated to cost approximately \$230,759.62 to cover CM services as described in Enclosure 1. **Enclosures:** 1) Proposed Change Order #1 - Time Extension for Construction Management Services - Rt.4 Sewer Rehabilitation and Replacement The changes result in the following adjustment of contract price and time: \$702,678.13 Contract price prior to this change order \$230.759.62 Net increase from this Change Order (subject to approved terms & conditions) \$933,437.75 Current contract price including this Change Order Completion date -11/27/2019 Contract time prior to this Change Order 545 calendar days Net increase resulting this Change Order 216 calendar days Additional 216 6/30/2020 Current contract time including this Change Order 768 calendar days New Completion Date -**CERTIFIED FUNDS AVAILABLE:** Taling M. Taitano Chief Financial Officer, GWA Date: **APPROVED:** Miguel C. Bordallo, PE (Name & Title) Finance/Accounting General Manager

Date:



ENGINEERING MANAGEMENT & PLANNING SERVICES CORPORATION

1998 Army Drive Route 16, 2/F EMPSCO Bidg., Dededo, Guam 96929 • P.O. Box 21794 GMF, Barrigada, Guam 96921 • Tel No. 1.671.638.4716/5716 • Fax No. 1.671.638.2136 • Email:empsco@guam.net

September 27, 2019

Thomas F. Cruz, P.E.
Chief Engineer
Guam Waterworks Authority
Gloria B. Nelson Public Service Building
688 Route 15 Mangilao, Guam 96913

Attention: George Watson, P.E.

Project Manager Brown & Caldwell

Project: GWA Project no. S15-006-EPA, Route 4 Relief Sewer line Rehabilitation and Replacement

Subject: Proposed Change Order No.1 - Time Extension for Construction Management Services

Gentlemen,

We would like to submit our fee proposal of **Two Hundred Thirty Thousand Seven Hundred Fifty-nine and 62/100 U.S. Dollars (\$230,759.62)** to cover the additional time extension of 216 calendar days based on PBBC's time extension end date to June 30, 2020.

The extended CM efforts will involve to the following Project Management, Project Engineering/Inspection and Administration tasks during the additional time period:

- 1. Prepare and continue project correspondence, reports and inspection documentation as required to monitor project activities and foresee issues during construction.
- Continue conduct project meetings as required for clear communication of contract requirements and adherence to schedules.
- 3. Track all requests for information and continue to assist GWA with the development of a response to RFIs regarding any aspect of the contract documents.
- 4. Notify GWA regarding any issues that arise during construction of the project that could result in claims and/or disputes.
- 5. Provide and ensure that the project is efficiently managed and constructed according to the terms of the contract.
- 6. Provide a full time competent on-site inspector to observe all activities of other Contractor on-site to ensure that the work is accomplished by the Contract documents and applicable permits.

Please give us a call or contact us via email if you have questions regarding this proposal. Thank you very much.

Very Truly,

Project Manager

EMPSCO Engineering Consultants



Attached: Fee Proposal Breakdown



EMPSCO ENGINEERING CONSULTANTS



Construction Management Services for GWA Route 4 Sewerline Rehabilitation and Replacement Project CM Proposed Change No. 1 - 216 CD Time Extension (from Nov 27, 2019 to June 30, 2020)

October 2019

SUMMARY

	ORIGINAL CONTRACT AMOUNT	\$	702,678.13				***
	PROPOSED CHANGE ORDER (CO No.1)	\$	230,759.62				
	REVISED CONTRACT AMOUNT						
ltem	Task Description		ORIGINAL CONTRACT AMOUNT	CH	PROPOSED ANGE ORDER (CO No. 1		
	CONSTRUCTION PHASE						
	Project Controls						
1	Project Correspondences	\$	27,158.28	\$	13,514.20		
2	Submittals	\$	34,630.67	\$	-		
3	Payment requests	\$	31,477.28	\$	-		
4	Project Meetings	\$	58,458.00	\$	27,280.40		
	Request for Information	\$	25,078.88	\$	13,180.16		
6	Claims and Disputes	\$	25,078.88	\$	14,453.60		
7	Project Records	\$	26,898.08		14,453.60		
	subtotal	_	228,780.07	\$	82,881.96		
				<u> </u>	-		
	Construction Inspection						
8	Onsite Inspections/Site Issues	\$	291,834.88	\$	137,325.86		
	Acceptance of Work	\$	11,569.28		8,451.80		
	Stop Work Order	\$	-	\$	-		
	subtotal		303,404.16		145,777.66		
		•		Ė			
	Change Orders						
11	Change Order Review	\$	17,293.61	\$	-		
	Design Change	\$	13,734.50		-		
	DCVR	\$	13,881.71		-		
	Negotiations	\$	14,617.76		-		
	Change Order Documents	\$	16,030.04		_		
	subtotal		75,557.62		-		
		Ť		Ť			
	Construction Survey	_		<u> </u>			
16	Pipeline Alignments	\$	4,842.92	\$	-		
17	Elevations	\$	4,842.92		-		
Τ/	subtotal		9,685.84		-		
	Subtotal	7	5,005.04	-			
	Project Close-out			 			
10	Timely/Substantial Completion	\$	19,692.62	¢	-		
19	Punch List Development	\$	9,941.28		-		
20	Inspections	\$	14,409.72		•		
21	Training & Warranty	\$		\$	_		
<u> </u>	subtotal		44,043.62		-		1
	SUBTOTAL - CONSTRUCTION PHASE		661,471.31	\$	228,659.62		
	SOUTOTAL - CONSTRUCTION PHASE	٠	001,771.31	-	220,033.02		
				\vdash			
		<u> </u>				L	1



EMPSCO ENGINEERING CONSULTANTS



Construction Management Services for GWA Route 4 Sewerline Rehabilitation and Replacement Project CM Proposed Change No. 1 - 216 CD Time Extension (from Nov 27, 2019 to June 30, 2020)

October 2019

SUMMARY

	ORIGINAL CONTRACT AMOUNT PROPOSED CHANGE ORDER (CO No.1) REVISED CONTRACT AMOUNT	\$ \$	702,678.13 230,759.62			
Item	Task Description		ORIGINAL CONTRACT AMOUNT	Cŀ	PROPOSED HANGE ORDER (CO No. 1	
	POST CONSTRUCTION					
1	Final Report	\$	7,620.90	\$	-	
2	Project Records	\$	7,257.06	\$	-	
3	Record Drawings	\$	8,815.86	\$	-	
	subtotal	\$	23,693.82	\$	-	
	EXPENSE ITEMS					-
	CONSTRUCTION PHASE					
1	Mailing & Expediting					
2	Report Reproduction	\$	2,800.00	\$	-	
3	Drawing Reproduction	\$	1,000.00	\$	-	
4	Photo film dev	\$	-	\$	_	
5	Fuel	\$	4,000.00	\$	2,100.00	
6	Office Supplies	\$	600.00	\$	-	
7	Digital Cameras	\$	_	\$	-	
8	Testing	\$	8,363.00	\$	-	
	POST CONSTRUCTION					
1	Mailing & Expediting	\$	-	\$	-	
2	Report Reproduction	\$	250.00	\$	-	
3	Record Drawing Reproduction	\$	500.00	\$	-	
	subtotal	\$	17,513.00	\$	2,100.00	
	Grand Total	\$	702,678.13	\$	230,759.62	· · · · · · · · · · · · · · · · · · ·

Construction Management Services for GWA Route 4 Sewerline Rehabilitation and Replacement Project CM Proposed Change No. 1 - 216 CD Time Extension

ltem	Task Description	Principal Engineer	Project Manager	Project Engineer	Project Inspector	Secretary/Clerk	CADD Operator	3-man survey crew	PROPOSED CHANGE ORDER NO. 1 (From Nov. 27, 2019 up to June 30, 2020)
		\$ 147.21	\$ 147.21	\$ 112.58	\$ 95.27	\$ 45.48	\$ 57.42	\$ 1,210.73	
	CONSTRUCTION BHASE								
	CONSTRUCTION PHASE								
	Project Controls								
1	Project Correspondences	8.00	28.00	56.00		42.00			\$ 13,514.20
2	Submittals								\$ -
3	Payment requests								\$ -
4	Project Meetings		28.00	112.00	84.00	56.00			\$ 27,280.40
5	Request for Information	8.00	28.00	70.00					\$ 13,180.16
6	Claims and Disputes	8.00	28.00	70.00		28.00			\$ 14,453.60
7	Project Records	8.00	28.00	70.00		28.00			\$ 14,453.60
	subtotal								\$ 82,881.96
	Construction Inspection								
	Property of the Control of the Contr	8.00	32.00	42.00	1,330.0				\$ 137,325.86
8	Onsite Inspection	8.00	28.00	28.00					\$ 8,451.80
9 10	Acceptance of Work Stop Work Order	8.00	28.00	28.00					\$ 6,431.60
10	subtotal								\$ 145,777.66
	Subtotal								7 145,777.00
	Change Orders								
11	Change Order Review								\$ -
12	Design Change								\$ -
13	DCVR								\$ -
14	Negotiations								\$ -
15	Change Order Documents								\$ -
	subtotal								\$ -
	Construction Survey								
16	Pipeline Alignments							1	\$ -
17	Elevations								\$ -
	subtotal								\$ -
(2.34)									
	Project Close-out								
18	Timely Completion								\$ -
19	PunchList Review & Verification								\$ -
20	Inspections			1.					\$ -
21	Training & Warranty								
	subtotal								\$ -
	SUBTOTAL - CONSTRUCTION PHASE								\$ 228,659.62
	POST CONSTRUCTION		 						

Page 3 of 4

nui 8) .. t.

ltem	Task Description	Principal Engineer		Project Manager	Project Engineer	-	Project Inspector Secretary/Clerk		CADD Operator	3-man survey crew	OR (Fro	ROPOSED CHANGE DER NO. 1 om Nov. 27, 019 up to e 30, 2020)	
		\$ 147.21	\$	147.21	\$ 112.	58	\$ 95.27	\$	45.48	\$ 57.42	\$ 1,210.73		
1	Final Report											\$	-
	Project Records											\$	-
3	Record Drawings											\$	_
	subtotal											\$	•
	EXPENSE ITEMS												
	CONSTRUCTION PHASE												
1	Mailing & Expediting												
2	Report Reproduction											\$	Ē
3	Drawing Reproduction	100										\$	
4	Photo film dev											\$	•
5	Fuel											\$	2,100.00
6	Office Supplies											\$	-
7	Digital Cameras											\$	
8	Testing											\$	-
	subtotal		-									\$	2,100.00
	Grand Total		1									\$	230,759.62



Gloria B. Nelson Public Service Building | 688 Route 15 | Mangilao, Guam 96913 Tel: (671) 300-6846

Issues for Decision

Resolution No. 15 - FY2020

Relative to Authorizing the Issuance and Sale of Guam Waterworks Authority Water and Wastewater System Revenue Bonds and/or Refunding Bonds

What is the project's objective and is it necessary and urgent?

In accordance with the CCU-adopted *GWA Five Year Financial Plan and Capital Improvements Program (FY20-FY24)*, GWA requires the issuance of additional bonds to fund needed capital improvement projects which include:

- Projects to complete the 2011 Court Order: \$39,550,000
- Projects to address upcoming regulatory priorities which are the subject of on-going enforcement negotiations with US EPA: \$38,625,000
- Projects to address reduction of non-revenue water in GWA's water distribution system: \$11,637,000
- Other projects needed to address environmental safety and compliance, system capacity, operational efficiency and other requirements: \$13,860,000

GWA had intended to obtain all necessary approvals for this bond issuance at the beginning of FY20 in order to meet the schedule requirements of the 2011 Court Order. There have been undue delays in the approval process, and therefore, the need for issuance of the bonds to obtain funding necessary to complete Court Order related projects is <u>very urgent and necessary</u>.

GWA is also seeking authorization to evaluate/confirm the feasibility of refunding bonds to redeem or otherwise retire outstanding GWA revenue bonds (Series 2013) and, if deemed feasible, subsequently reissue for potential cost savings concurrent with the issuance of new revenue bonds.

Where is the location?

The issuance of the bonds will provide needed funding outlined in the 5-Year Capital Improvement Program for projects island-wide.

How much will it cost?

The GWA Five Year Financial Plan and Capital Improvements Program (FY20-FY24) calls for the 2020 Series Bonds to be issued at a par value equal to GWA's remaining legal authorization for financing at One Hundred Thirty-Four Million dollars (\$134,000,000).

GWA may realize cost savings on debt service for existing Series 2013 bonds should the evaluation of refunding bonds indicate so. Cost savings will be dependent on market conditions at the time of projected issuance.

When will it be completed?

The Series 2020 revenue bonds, and any refunding bonds, are anticipated to be issued in mid-May of 2020. The CIP projects to be funded with the Series 2020 bonds are scheduled over the 5-year period covered by the GWA Five Year Financial Plan and Capital Improvements Program (FY20-FY24).

What is the funding source?

The Series 2020 Bonds will be funded through the purchase of the bonds as investments through the financial markets.

The RFP/BID responses (if applicable): N/A



CONSOLIDATED COMMISSION ON UTILITIES

Guam Power Authority | Guam Waterworks Authority P.O. Box 2977 Hagatna, Guam 96932 | (671)649-3002 | guamccu.org

GWA RESOLUTION NO. 15-FY2020

RESOLUTION AUTHORIZING THE ISSUANCE AND SALE OF GUAM WATERWORKS AUTHORITY WATER AND WASTEWATER SYSTEM REVENUE BONDS AND/OR REFUNDING BONDS, APPROVING FORMS OF RELATED DOCUMENTS, AGREEMENTS AND ACTIONS, AND AUTHORIZING THE EXECUTION AND DELIVERY THEREOF

WHEREAS, Article 2, Chapter 14, Title 12 of the Guam Code Annotated (the "Act") authorizes Guam Waterworks Authority (the "Authority") to issue revenue bonds to raise funds for the purpose of acquiring, constructing, improving, equipping, maintaining, repairing, renewing, replacing, reconstructing or insuring the System (as that term is defined in the Act), or any part thereof, or for the purpose of redeeming or retiring any such bonds or any other prior obligations of the Authority, or for any combination of such purposes, in accordance with and subject to the requirements and limitations set forth in the Act; and

WHEREAS, this Consolidated Commission on Utilities (the "Commission") has determined that there exists a need for certain additions and improvements to the System, including certain water production, treatment and distribution projects, certain wastewater collection and treatment projects, and certain electrical projects, contained in the Authority's Capital Improvement Plan (collectively, the "Projects"), that a certain number of the Projects requiring immediate financing are for Court Order (approximately forty million dollars), potential Consent Decree (approximately thirty nine million dollars), and water loss control (approximately twelve million dollars), and has determined that it is in the public interest for the Authority to issue bonds pursuant to the Act for such purposes; and

WHEREAS, the Authority has informed this Commission that the opportunity has arisen to issue refunding bonds to redeem or otherwise retire a portion of the outstanding Guam

Waterworks Authority Water and Wastewater System Revenue Bonds, Series 2013 (the "Prior Bonds") for debt service savings; and

WHEREAS, the Authority has determined it is necessary and desirable to issue one or more series of Guam Waterworks Authority Water and Wastewater System Revenue Bonds to finance the Projects (as more particularly defined in Section 2, "New Bonds") and to redeem or otherwise retire a portion of the Prior Bonds (as more particularly defined in Section 2, "Refunding Bonds" and collectively with the New Bonds, the "Bonds"); and

WHEREAS, the Authority has previously made and entered into an Indenture dated as of December 1, 2005 (as previously supplemented and amended, the "General Indenture"), by and among the Authority, Bank of Guam, as trustee (the "Trustee") and U.S. Bank National Association, as co-trustee (the "Co-Trustee"), which authorized one or more series of Guam Waterworks Authority Water and Wastewater System Revenue Bonds; and

WHEREAS, there has been presented to this meeting the form of a seventh supplemental indenture (Exhibit A), by and among the Authority, the Trustee and the Co-Trustee (the "Supplemental Indenture" and, together with the General Indenture, the "Indenture"), pursuant to which the Authority proposes to issue the Bonds in one or more series; and

WHEREAS, the Authority previously has executed a Master Continuing Disclosure Agreement with Digital Assurance Certification, L.L.C., as dissemination agent (the "Dissemination Agent"), dated as of December 1, 2005, which authorized one or more supplemental continuing disclosure agreements to be entered into in connection with the issuance of one or more series of bonds; and

WHEREAS, there has been presented to this meeting the form of a supplemental continuing disclosure agreement (the "Continuing Disclosure Agreement") (Exhibit B), by and between the Authority and the Dissemination Agent, in connection with the Bonds; and

WHEREAS, there has been presented to this meeting the form of a bond purchase agreement (the "Bond Purchase Agreement") (Exhibit C), between the Authority and Citigroup

	1
	2
	3
	4
	5
	6
	7
	8
	9
1	0
1	1
1	2
1	3
1	4
1	5
1	6
1	7
1	8
1	9
2	0
2	1
2	2
2	3
2	4
2	5
2	6
2	7
2	8
2	9
3	0
3	1
_	_

Global Markets Inc., as representative (the "Representative") of itself and Barclays Capital, Inc
as underwriters (together, the "Underwriters"), relating to the sale of the Bonds; and

WHEREAS, the Supplemental Indenture, the Continuing Disclosure Agreement and the Bond Purchase Agreement are collectively referred to herein as the "Bond Documents"; and

WHEREAS, there has been presented to this meeting the form of preliminary official statement of the Authority (the "Preliminary Official Statement") (Exhibit D) relating to the Bonds;

WHEREAS, the Authority has commissioned and presented to this meeting a draft of the Consulting Engineers Report (Exhibit E), pursuant to the Indenture, to support the issuance and sale of the Bonds; and"

WHEREAS, the Authority has requested or will request the Guam Economic Development Authority ("GEDA") to approve the issuance and sale of the Bonds pursuant to the Act and Section 50103(k) of Title 12, Guam Code Annotated;

WHEREAS, the Authority is authorized to request that the Public Utilities Commission of Guam (the "PUC") approve the issuance of the Bonds pursuant to the Act;

WHEREAS, in accordance with the Act, the authorization provided by this resolution to sell and issue the Bonds has been approved by *I Liheslaturan Guahan* (the "Legislature") pursuant to the terms and conditions set forth in Public Law No. 28-71, as amended by Public Law Nos. 30-145 and 32-069 (collectively, the "Legislation");

NOW, THEREFORE, BE IT RESOLVED, by Consolidated Commission on Utilities as follows:

<u>Section 1</u>. The foregoing recitals are true and correct.

<u>Section 2</u>. Issuance of one or more series of additional Bonds from time to time pursuant to the Act and the General Indenture as supplemented by the Supplemental

32

Indenture to be designated as "Revenue Bonds" or "Revenue Refunding Bonds" as appropriate (or as otherwise designated by the Supplemental Indenture, as finally executed) is hereby authorized (i) in an aggregate principal amount not to exceed \$134,000,000 to finance the Projects, to pay costs of issuance, to pay for credit enhancement, if any, to pay for capitalized interest, and to fund a deposit to a debt service reserve fund, if any (the additional bonds authorized to be issued for such purposes, the "New Bonds"), plus (ii) with respect to the Prior Bonds, in a principal amount not to exceed a principal amount sufficient to provide funds for the redemption or retirement of such Prior Bonds, plus the related costs of issuance and of such redemption or retirement (the additional bonds authorized to be issued for such purposes, the "Refunding Bonds"). Such Bonds shall be issued in such series and amounts and at such times as the Chair of the Commission, the Vice-Chair of the Commission or the General Manager of the Authority (the "Designated Officers") deem appropriate, provided that such Bonds have a final maturity not later than 30 years from their date of issuance with respect to the New Bonds, and not later than the final maturity of the Prior Bonds with respect to the Refunding Bonds, bear interest at such rate or rates and are sold for such price or prices not exceeding any limitation established by the Legislation, and are issued and sold pursuant to the Indenture and otherwise in compliance with the provisions of the Act.

The Bonds shall be limited obligations of the Authority payable solely from revenues and other assets of the Authority pledged for such purpose and shall not be a debt or liability of the Government of Guam.

The Chair of the Commission and the appropriate officials of the Authority are hereby authorized and directed, subject to the approval of the PUC, to execute and countersign, for and on behalf and in the name of the Authority and under its seal, the Bonds, in an aggregate principal amount not to exceed the amount authorized hereby, in accordance with the Indenture.

Section 3. The form of Preliminary Official Statement presented to this meeting is hereby approved, with such additions, changes and modifications as the Designated Officers may approve upon consultation with legal counsel, such approval to be conclusively evidenced by the execution thereof or of a certificate deeming final the Preliminary Official Statement for purposes of Rule 15c2-12 of the Securities and Exchange Commission by one or more of the Designated Officers, who are each hereby authorized and directed, subject to the approval of the PUC, to execute the same and to authorize the Underwriters to distribute such Preliminary Official Statement to potential purchasers of the Bonds and other interested parties. The Designated Officers are also hereby authorized to execute and cause to be delivered a final Official Statement to purchasers of the Bonds and other interested parties, with such additions, changes and modifications from the Preliminary Official Statement as the Designated Officers may approve upon consultation with staff and legal counsel, such approval to be conclusively evidenced by the execution and delivery of the final Official Statement by one or more of the Designated Officers. The Underwriters are hereby authorized to cause the Official Statement to be delivered to the purchasers of the Bonds and to be distributed in preliminary form in connection with the marketing and sale of the Bonds.

<u>Section 4</u>. The Bond Documents presented to this meeting are hereby approved, with such additions, changes and modifications as the Designated Officers may approve upon consultation with legal counsel, such approval to be conclusively evidenced by the Bond Documents executed by such Designated Officers, who are each hereby severally authorized and directed, subject to the approval of the PUC, to execute the same.

<u>Section 5</u>. The Designated Officers are hereby authorized to approve such bond insurance, surety bond (including a surety bond which may substitute for a deposit in a bond reserve fund under the Indenture) or other supplemental security arrangements for the Bonds as are approved by the Designated Officers, and to approve any other similar agreements deemed by the Designated Officers to be necessary or appropriate in connection therewith.

Section 6. The appropriate officials of the Authority are hereby authorized and directed to do any and all things and to execute and deliver any and all documents, certificates, notices, directions, consents and agreements which they may deem necessary or advisable in order to effectuate the purposes of this resolution, including, without limitation, closing documents and certificates, including a tax certificate, an escrow agreement, amendments to any existing agreements and any documents or agreements necessary in order to obtain credit enhancement for the Bonds or the obligations of the Authority with respect thereto.

<u>Section 7</u>. All actions heretofore taken by the officers, representatives or agents of the Authority in connection with the issuance and sale of the Bonds are hereby ratified, confirmed and approved.

1	Section 8. The Bonds shall	not be issued without the approval of the Guam Publi
2	Utilities Commission in acco	ordance with the Act and Chapter 12 of Title 12, Guan
3	Code Annotated, and shall be	e in all respects subject to such approval and to the term
4		•
5 6		val of GEDA, and to the terms and conditions of th
7	Legislation.	
8	Section 9. This resolution sh	all take effect from and after its adoption.
9		
10		certified and the Board Secretary attests to the adoption
11	of this Resolution.	
12	DIII V AND RECHLARI V AI	DOPTED , this 28 th day of January 2020.
13	DOLI MAD REGOLAREI AI	GOT TED, this 20 day of January 2020.
14	Certified by:	Attested by:
16		
17	JOSEPH T. DUENAS	MICHAEL T. LIMTIACO
18	Chairperson	Secretary
19		
20	SECI	RETARY'S CERTIFICATE
21		
22	I, Michael T. Limtiaco, Board S evidenced by my signature above	ecretary of the Consolidated Commission on Utilities as do hereby certify as follows:
24		accurate copy of the resolution duly adopted at a regula
25	meeting by the members of the	Guam Consolidated Commission on Utilities, duly and
26	legally held at a place properly present and the members who we	noticed and advertised at which meeting a quorum was
27	AYES:	•
28		
29	NAYS:	
30	ABSTENTIONS:	
32	ABSENT:	
		7

GENERAL MANAGER'S REPORT

JANUARY 2020





1. **Generation System:** The following is the generation forecast for February 2020:

Projected Available Capacity: 352 MW
Projected Demand: 228 MW
Anticipated Reserve Margin: 124 MW

• The following updates monthly peak MW demand ending January 14, 2020:

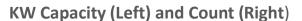
System Peak MW Demand

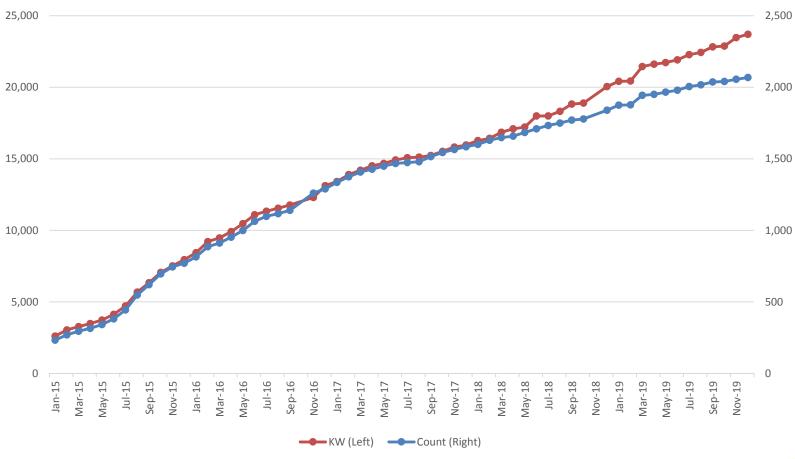






2. Net Metering (NEM) Growth Thru December 2019:



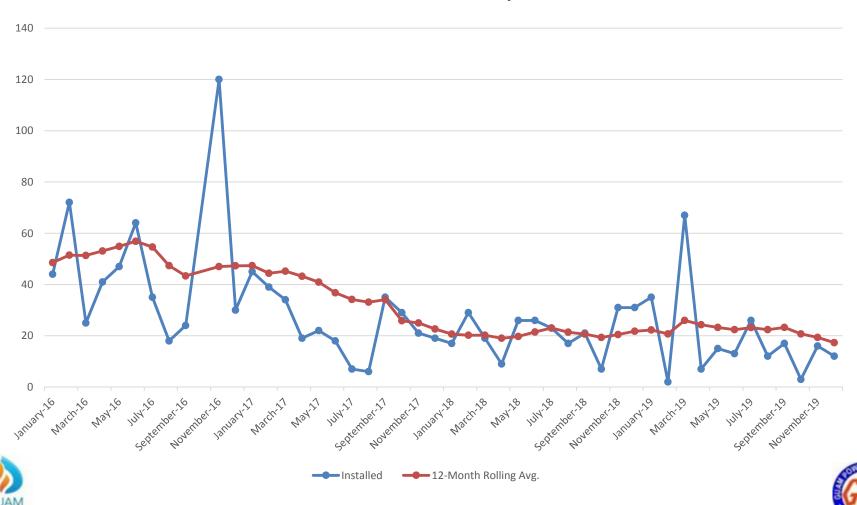






2. Net Metering (NEM) Growth Thru December 2019 (Cont'd):

NEM Installed Monthly



3. Energy Sales Thru October 2019:

Monthly Energy (KWH) Sales







Demand Side Management (DSM)

4. Program directly reduces energy cost to customer at a one time fixed rebate. These expenses funded from base rate. I have added \$500K from FY 2020 budget to cover expenses thru March 2020 in order to provide time for PUC to approve placing DSM under LEAC.

DSM PROGRAM SUMMARY

Description	FY16	FY17	FY18	FY19	FY20 Thru December 31, 2019	Total to Date
Regular/OT Pay	\$11,348.80	\$22,256.00	\$26,121.83	\$50,715.19	\$6,059.80	\$116,501.62
Other Contractual	\$28,278.50	\$85,550.05	\$116,977.50	\$3,025.00	\$0.00	\$233,831.05
Ads & Radio Announcements			•	\$7,500.00	\$1,500.00	\$9,000.00
Paid Rebates- Split AC	\$154,700.00	\$557,275.00	\$1,349,825.00	\$1,374,650.00	\$237,925.00	\$3,674,375.00
Paid Rebates- Central AC	\$3,400.00	\$8,200.00	\$4,400.00	\$6,500.00	\$1,000.00	\$23,500.00
Paid Rebates- Washer/Dryer	\$2,800.00	\$7,425.00	\$57,200.00	\$110,800.00	\$21,200.00	\$199,425.00
Total Expenses	\$200,527.30	\$680,706.05	\$1,554,524.33	\$1,553,190.19	\$267,684.80	\$4,256,632.67
Bank Interest (+)	\$1,676.42	\$1,722.74	\$1,222.29	\$730.05	\$127.57	\$5,479.07
Bank Fees	\$155.00	\$1,032.06	\$1,085.08	\$1,247.54	\$145.00	\$3,664.68





5. PUC DOCKETS:

• **GPA Docket 20-01:** The PUC approved the proposed Consent Decree with USEPA at their meeting on December 5, 2019. Both MEC and myself have signed the approved Consent Decrees.

6. Award of Phase III:

 Notice of Intent to Award, subject to CCU and PUC approvals to Engie Solar was made on October 4, 2019. A protest was filed by GlidePath on October 9, 2019. GPA denied the protest and the procurement is currently before the OPA for hearings and decision.

7. Informational Briefings Conducted:

 Powering the Future to Members, Guam Association of Government Accountants (AGA) was conducted on Wednesday January 22, 2020.

8. Integrated Resource Plan:

 GPA has begun the process of updating the IRP considering that almost all the significant task within the current IRP have been achieved or contracted for. The AGMET has begun the process which would include stakeholder participation. We hope to complete a draft for the CCU consideration this summer. The key features of the updated IRP include an updated load forecast, fuel forecast, conventional generation mix, renewable generation mix, diversified fuel source, reliability amongst other factors including investments required to support the updated IRP.



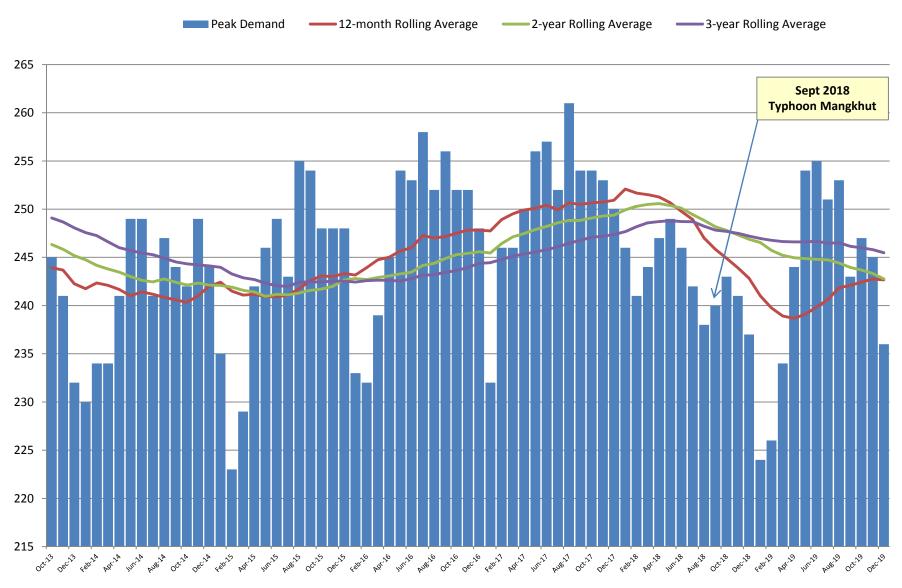
9. Bond Ratings:

- GPA bond rating was upgraded by Fitch from BBB- to BBB Stable this
 week. This is a significant upgrade which will save ratepayers borrowing
 cost when in the near future we look at refinancing our 2012 bonds or if we
 had to issue bonds for upgrades in the transmission system to
 accommodate more renewables.
- We also recently had a conference call with Moody's updating them on the latest accomplishments similar to the presentation we did for Fitch. However, because one of Moody's criteria is that GPA bond ratings will not be rated more than two notches above the GovGuam ratings, we don't anticipate any upgrades from Moody's because this is currently the situation.
- 10. The following graphs show the updated system information:

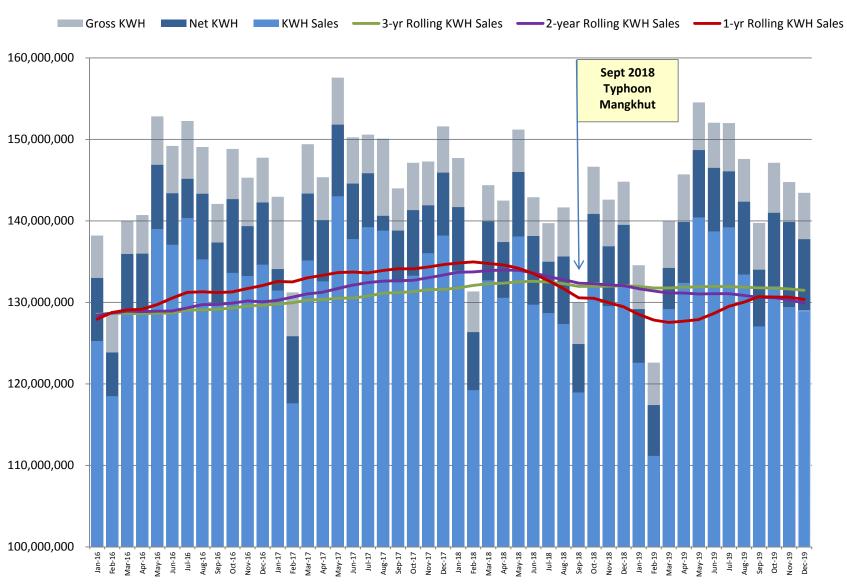




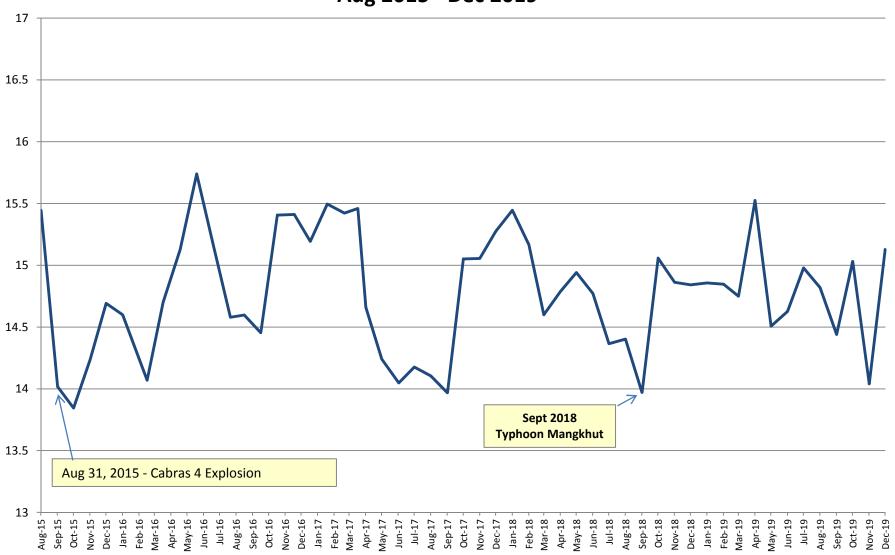
Historical Monthly Peak Demand October 2013 - Dec 2019



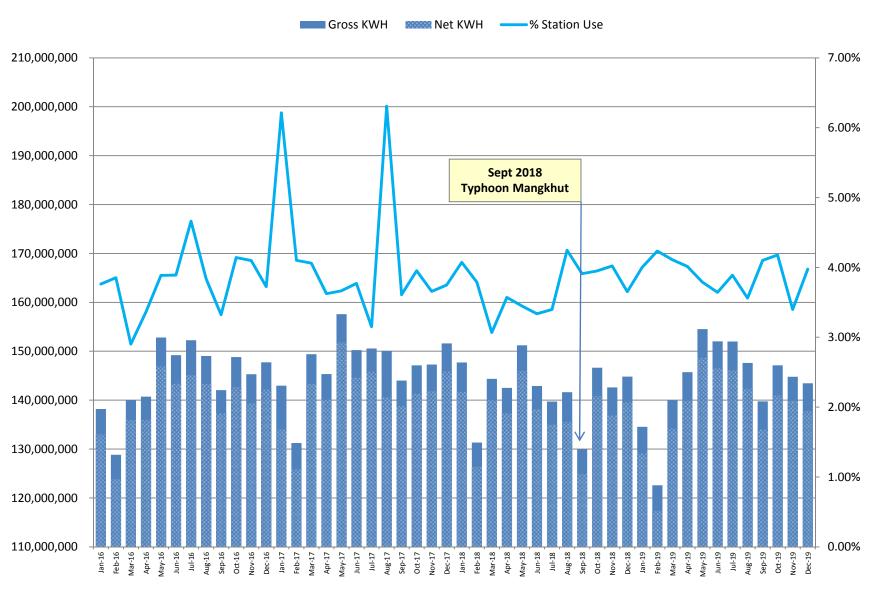
Historical KWH Sales Jan 2016 - Dec 2019



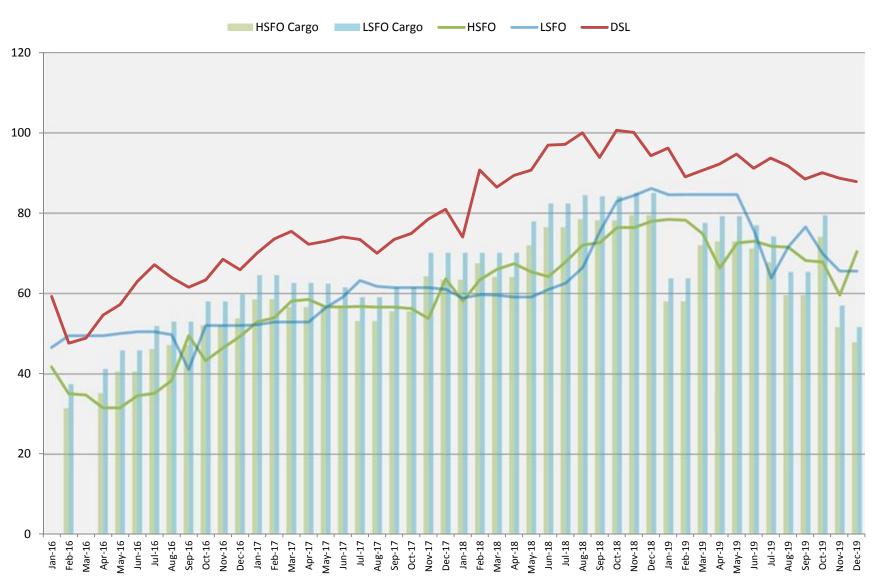
SYSTEM GROSS HEAT RATE (KWH/Gal) Aug 2015 - Dec 2019



Gross and Net Generation (KWH) Jan 2016 - Dec 2019



Fuel Cargo and Fuel Consumption Costs (\$/bbl) Jan 2016 - Dec 2019



Guam Power Authority Electric Rate Preliminary Study Results

Mark Beauchamp, CPA, CMA, MBA President Utility Financial Solutions 616-393-9722



Metering Today

In 2017 - 52% of residential customers have AMI

metering: Residential Meters in US (EIA 2017 Data)

Total Meters 133,151,163
Meters with AMI 69,474,626
Percent AMI 52%

- Utilities have ability to charge accurate rate structures, but change can be difficult
 - Education staff, education management, education governing body, education intervenors, education customers



Industry Challenges

- Intervenors
 - Solar Customers
 - Solar Installers
 - Environmental groups
 - Customers
 - Low income impacts
 - Often valid arguments Not always based on utility costs
- Need to maintain bond ratings evaluation criteria



Industry Challenges

Average residential electric usage declining

Change in Residential Consumption	
Average Residential Consumption - 2010	952
Average Residential Consumption - 2017	856
Reduction	10.0%

Installation of Roof Top Solar – EIA 2017

			Customers -	mWh Sold
	Capacity MW	Customers	Storage	Back
Residential Customers on Net Metering	9,487	1,626,283	2,316	430,481
Residential Customers in California	4,129	785,215	1,729	98,134
California as Percent of Total	44%	48%	75%	23%



Market Share - Electric Vehicles

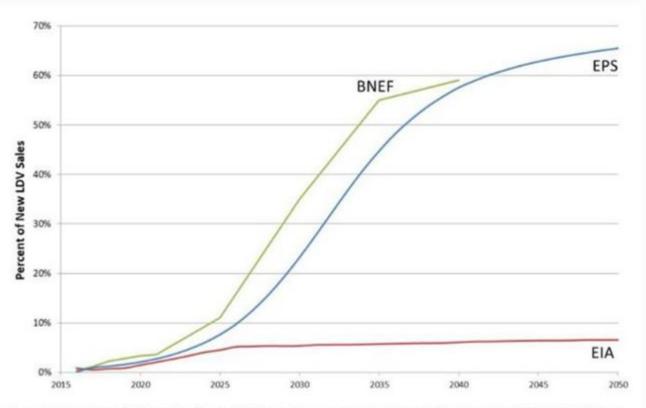


Figure 1. Projections of U.S. market share of EVs from three sources: the Energy Policy Simulator (EPS) 1.3.1 BAU case, the Energy Information Administration (EIA) Annual Energy Outlook 2017 "No Clean Power Plan" side case, and the Bloomberg New Energy Finance (BNEF) Electric Vehicle Outlook 2017.

U.S. electric vehicle deployment forecast to 2050 ENERGY INNOVATION



How is the Industry Addressing the Challenges

- Development of rates reflective of our costs
 - Fixed costs to service a meter recovered in the customer charge (controversial)
 - Fixed costs of <u>distribution</u> infrastructure recovered in demand charges (education)(Marginal or Embedded)
 - Energy rates reflective of costs during on-peak, off peak (critical peak) time periods (Tends to include Power Supply and Transmission Costs)

In other words; identifying fixed costs and variable costs of providing service and offering rate structures reflective of our costs



Ideal Cost Based Residential Rate Structure

	Option	Option	Billing
Cost Based Rate Design	One	Two	Unit
Production Demand Coincident with System Peak		\$14.12	kW
Distribution Demand Based on Customers Maximum Demand	\$ 2.19	2.19	kW
Energy Charge - Critical Peak	0.165	0.061	kWh
Energy Charge - On-Peak	0.112	0.061	kWh
Energy Charge - Off-Peak	0.048	0.048	kWh
Customer Charge	\$ 21.44	\$ 21.44	Monthly

If this is ideal, how do we get there?



Industry Rate Trends & Rate Transition Plans

Demand Charges – AMI required

Time of Use Rates – AMI required

Cost Based Customer charges

Grid access fees

Inverted block rate structure differentials are being minimized

Customer Charges based on size of service

Low Income assistance programs

Movement away from net metering for customer installed renewables



PGE Rate Transition Plan

https://www.pge.com/en_US/residential/rate-plans/how-rates-work/rate-changes/residential-rate-ch

2015	2016	2017	2018	2019-2020
Tier Price Adjustment Minimum Bill Increase	New Time-of-Use Rate Options FERA Monthly Fixed Discount Tiers Consolidated from 4 to 3 Tier Price Adjustment Minimum Bill Methodology Change	Tiers Consolidated from 3 to 2 High Usage Surcharge Tier Price Adjustment	Tier Price Adjustment	Transition Most Residential Customers to Time-of-Use Rates

• FERA Family Electric Rate Assistance – Qualified low income program

GPA Financial Projection and Cost of Service Study



Discussion

- Review Financial Projections & Targets
 - Debt Coverage Ratio
 - Minimum Cash
 - Target Operating Income
- Review Cost of Service Results
 - Cost to service each class of customers
 - Monthly Customer Charges
- Condo/Apartment Alternatives

Assumptions

- Annual Inflation 2.5%
- Annual Civilian Growth:
 - 2020 0.5[%]
 - 2021 -0.1%
 - 2022 -o.2[%]
 - 2023 1.1%
 - 2024 0.6%
- Navy Growth:
 - 2021 4.4[%]
 - 2022 1.3[%]
 - 2023 5.1%
 - 2024 2[%]

- Fuel Supply Change
 - 2020 2.7[%]
 - 2021 17.4[%]
 - 2022 5.2%
 - 2023 -12.3%
 - 2024 0.5[%]
- Capital Improvements
 - 2020 \$71.5M
 - 2021 \$25.5M
 - 2022 \$26.25M
 - 2023 \$22M
 - 2024 \$22.75M



Coverage Ratios (Current Rates)

Description		Projected 2020		Projected 2021		Projected 2022		ojected 2023	Pro	ojected 2024
Debt Coverage Ratio										
Earnings from Operations	\$	34,058,490	\$	38,457,749	\$	36,379,702	\$	36,183,938	\$	44,279,572
Add Depreciation/Amortization Expense		42,518,005		43,025,516		41,589,086		40,135,509		40,614,583
Add Interest Income (Net of Const. Fund Interest)		1,414,897		1,429,153		1,440,000		1,340,000		1,360,000
Cash Generated from Operations	\$	77,991,391	\$	82,912,418	\$	79,408,788	\$	77,659,447	\$	86,254,155
Debt Service after IPP Debt Service and Aggreko Lease	\$	47,205,713	\$	47,708,036	\$	48,821,833	\$	28,511,500	\$	28,506,500
Projected Debt Coverage Ratio (Covenants)		1.65		1.74		1.63		2.72		3.03
Minimum Debt Coverage Ratio		1.40		1.40		1.40		1.40		1.40

Description		Pr	Projected 2020 Proj		ojected 2021	ected 2021 Pro		Projected 2023		Projected 2024	
Fixed Cost Coverage Ratio											
Cash Available for Debt Service		\$	77,991,391	\$	82,912,418	\$	79,408,788	\$	77,659,447	\$	86,254,155
Off System Debt					<u>-</u>						
	Total Available	\$	77,991,391	\$	82,912,418	\$	79,408,788	\$	77,659,447	\$	86,254,155
Debt Service Including Off System Debt		\$	56,135,105	\$	49,952,884	\$	48,821,833	\$	65,003,952	\$	68,316,448
Fixed Costs Coverage Ratio			1.39		1.66		1.63		1.19		1.26
Minimum Fixed Costs Coverage Ratio			1.30		1.30		1.30		1.30		1.30



Minimum Cash Recommendation

Description	Pro	jected 2020	Pro	ojected 2021	F	Projected 2022	Pr	ojected 2023	Pro	ojected 2024
Minimum Cash Reserve Allocation										
Operation & Maintenance Less Depreciation Expense		12.3%		12.3%		12.3%		12.3%		12.3%
Historical Rate Base		1%		1%		1%		1%		1%
Current Portion of Debt Service Payment Paid Monthly		8.33%		8.33%		8.33%		8.33%		8.33%
Five Year Capital Improvements - Net of bond proceeds		20%		20%		20%		20%		20%
Calculated Minimum Cash Level										
Operation & Maintenance Less Depreciation Expense	\$	41,826,426	\$	46,961,509	\$	49,279,582	\$	45,735,082	\$	45,302,830
Historical Rate Base		12,024,385		12,279,697		12,542,667		12,763,527		12,991,012
Current Portion of Debt Service Payment		4,162,740		4,068,486		5,416,996		5,693,037		5,699,016
Five Year Capital Improvements - Net of bond proceeds		24,290,027		24,290,027		24,290,027		24,290,027		24,290,027
Minimum Cash Reserve Levels	\$	82,303,579	\$	87,599,718	\$	91,529,272	\$	88,481,673	\$	88,282,885
Projected Cash Reserves	\$	70,442,695	\$	74,370,471	\$	74,866,152	\$	61,640,706	\$	55,543,461



Summary Projection without Rate Change

		Debt	Fixed		Adjusted					
Fiscal	Base Rate	Coverage	Coverage	Operating		Р	rojected Cash	Recommended		
Year	Adjustment	Ratio	Ratio	Income			Balances	Minimum Cash		
2020	0.0%	1.65	1.39	\$	34,058,490	\$	70,442,695	\$	82,303,579	
2021	0.0%	1.74	1.66	\$	38,457,749	\$	74,370,471		87,599,718	
2022	0.0%	1.63	1.63	\$	36,379,702	\$	74,866,152		91,529,272	
2023	0.0%	2.72	1.19	\$	36,183,938	\$	61,640,706		88,481,673	
2024	0.0%	3.03	1.26	\$	44,279,572	\$	55,543,461		88,282,885	



Summary Projection with Rate Change

		Debt	Fixed		Adjusted					
Fiscal	Base Rate	Coverage	Coverage		Operating	P	Projected Cash	Recommended		
Year	Adjustment	Ratio	Ratio	Income			Balances	Minimum Cash		
2020	0.0%	1.65	1.39	\$	34,058,490	\$	70,442,695	\$	82,303,579	
2021	0.0%	1.74	1.66	\$	38,457,749	\$	74,370,471		87,599,718	
2022	0.0%	1.63	1.63	\$	36,379,702	\$	74,866,152		91,529,272	
2023	8.4%	3.70	1.62	\$	64,015,256	\$	89,472,024		88,481,673	
2024	0.0%	4.01	1.67	\$	72,275,136	\$	111,370,342		88,282,885	



Electric Cost of Service Results

			Projected Rate		Pro	jected LEAC	Projected	
Customer Class	Cost of	Service		Revenue		Revenue	Revenues	% Change
Residential (R)	\$ 148	3,939,030	\$	48,257,671	\$	77,953,487	\$ 126,211,158	18.0%
Small General (G 1φ)	11	,339,693		6,028,481		6,460,535	12,489,016	-9.2%
Small General (G 3φ)	12	,457,385		6,142,248		7,348,304	13,490,552	-7.7%
Small Govt. (S 1φ)	1	,643,672		959,180		866,744	1,825,923	-10.0%
Small Govt. (S 3φ)	2	2,066,786		1,114,738		1,242,041	2,356,779	-12.3%
General Service (J 1φ)	2	2,359,078		1,132,261		1,373,753	2,506,014	-5.9%
General Service (J 3φ)	41	,580,441		20,056,660		26,102,741	46,159,401	-9.9%
Large Power (P)	71	,804,117		31,131,633		47,077,759	78,209,392	-8.2%
Small Govt. (K 1φ)		584,731		347,143		320,950	668,092	-12.5%
Small Govt. (K 3φ)	22	2,386,975		12,626,883		14,486,586	27,113,468	-17.4%
Large Govt. (L)	17	,503,306		9,297,553		11,361,256	20,658,809	-15.3%
Navy (N)	70	,040,361		19,905,605		50,544,393	70,449,997	-0.6%
IPP (I)		194,910		48,891		65,077	113,968	71.0%
Condos	5	5,777,881		2,654,392		3,676,318	6,330,710	-8.7%
Total	\$ 414	,743,525	\$	164,340,467	\$	250,403,058	\$ 414,743,525	0.0%



Customer Charges (Base Charges) Cost Component Recovery

Recovers cost for connection to Grid at zero kWh consumption

- Meter operation, maintenance and replacement costs
- Meter reading costs or AMR installation costs
- Billing Costs
- Customer Service Department
- Service into customers facilities
- Portion of Distribution System based on minimum system



Customer Charges Cost Component Recovery

Increasing customer charges helps stabilize revenue recovery for utility

Reduces subsidy between year-round customers and seasonal customers

Will impact low use customers

Low income compared with low use

Low income customers are not always low use customers



Monthly Charge

	COS	Customer	Current Average	
Customer Class	C	harge	Customer Charge	
Residential (R)	\$	32.36	\$ 15.	00
Small General (G 1φ)		32.36	14.	16
Small General (G 3φ)		63.28	14.	16
Small Govt. (S 1φ)		32.36	14.	16
Small Govt. (S 3φ)		63.28	14.	16
General Service (J 1φ)		157.18	38.	33
General Service (J 3φ)		157.64	38.	33
Large Power (P)		310.62	59.	25
Small Govt. (K 1φ)		157.18	38.	33
Small Govt. (K 3φ)		157.64	38.	33
Large Govt. (L)		310.62	59.	25
Navy (N)		714.70	610.	56
IPP (I)		145.64	59.	25
Condos		214.54	45.	61



Distribution Charges

	Monthly Customer		
Customer Class	Charge	Distribution Rate	Billing Basis
Residential (R)	\$ 32.36	\$ 0.0354	kWh
Small General (G 1φ)	32.36	0.0320	kWh
Small General (G 3φ)	63.28	0.0270	kWh
Small Govt. (S 1φ)	32.36	0.0348	kWh
Small Govt. (S 3φ)	63.28	0.0290	kWh
Private Outdoor Lighting (H)	39.61	0.0274	kWh
Public Street Lights (F)	237.65	0.2586	kWh
General Service (J 1φ)	157.18	8.62	kW
General Service (J 3φ)	157.64	8.40	kW
Large Power (P)	310.62	10.08	kW
Small Govt. (K 1φ)	157.18	8.99	kW
Small Govt. (K 3φ)	157.64	8.96	kW
Large Govt. (L)	310.62	10.65	kW
Navy (N)	714.70	8.36	kW
IPP (I)	145.64	9.79	kW
Condos	214.54	12.00	kW



Power Supply Charges

Contain an Class	D	Dilling Design	F	Dilling Design
Customer Class	Demand	Billing Basis	Energy	Billing Basis
Residential (R)	\$ 0.0653	kWh	\$ 0.1626	kWh
Small General (G 1φ)	0.0503	kWh	0.1626	kWh
Small General (G 3ф)	0.0477	kWh	0.1626	kWh
Small Govt. (S 1φ)	0.0575	kWh	0.1626	kWh
Small Govt. (S 3φ)	0.0485	kWh	0.1626	kWh
Private Outdoor Lighting (H)	0.0016	kWh	0.1626	kWh
Public Street Lights (F)	0.0016	kWh	0.1626	kWh
General Service (J 1φ)	18.19	KW	0.1626	kWh
General Service (J 3φ)	16.61	KW	0.1626	kWh
Large Power (P)	22.58	KW	0.1626	kWh
Small Govt. (K 1φ)	11.18	KW	0.1626	kWh
Small Govt. (K 3φ)	16.91	KW	0.1626	kWh
Large Govt. (L)	16.64	KW	0.1626	kWh
Navy (N)	28.85	KW	0.1552	kWh
IPP (I)	8.55	KW	0.1552	kWh
Condos	25.34	KW	0.1626	kWh



Cost of Service Charges

	COS Customer		
Customer Class	Charge	Demand	Energy
Residential (R)	\$ 32.36	\$ -	\$ 0.2633
Small General (G 1φ)	32.36	_	0.2448
Small General (G 3φ)	63.28	-	0.2372
Small Govt. (S 1φ)	32.36	_	0.2548
Small Govt. (S 3φ)	63.28	<u>-</u>	0.2401
Private Outdoor Lighting (H)	39.61	-	0.1915
Public Street Lights (F)	237.65	<u>-</u>	0.4228
General Service (J 1φ)	157.18	26.81	0.1626
General Service (J 3φ)	157.64	25.01	0.1626
Large Power (P)	310.62	32.66	0.1626
Small Govt. (K 1φ)	157.18	20.17	0.1626
Small Govt. (K 3φ)	157.64	25.88	0.1626
Large Govt. (L)	310.62	27.29	0.1626
Navy (N)	714.70	37.21	0.1552
IPP (I)	145.64	18.34	0.1552
Condos	214.54	37.34	0.1626



Load Research Data

		Load Factors fo	or NCP		Sy	stem Coincide	ence Factors	
Customer Class Type	Summer	Winter	Inter-2	Inter-4	Summer	Winter	Inter-2	Inter-4
Residential (R)	64%	69%	63%	70%	100%	95%	95%	99%
Small General (G 1φ)	61%	64%	61%	66%	70%	69%	69%	72%
Small General (G 3φ)	73%	75%	73%	76%	76%	79%	75%	77%
Small Govt. (S 1φ)	62%	70%	64%	72%	85%	87%	86%	86%
Small Govt. (S 3φ)	71%	76%	74%	77%	78%	82%	85%	76%
Private Outdoor Lighting (H)	45%	45%	45%	45%	0%	0%	0%	0%
Public Street Lights (F)	45%	45%	45%	45%	0%	0%	0%	0%
General Service (J 1φ)	50%	46%	47%	47%	87%	85%	86%	88%
General Service (J 3φ)	47%	45%	46%	47%	77%	77%	75%	79%
Large Power (P)	62%	60%	63%	61%	86%	88%	88%	88%
Small Govt. (K 1φ)	29%	29%	32%	31%	70%	58%	75%	55%
Small Govt. (K 3φ)	50%	48%	52%	52%	81%	76%	81%	77%
Large Govt. (L)	50%	49%	52%	50%	66%	62%	66%	62%
Navy (N)	86%	85%	83%	85%	92%	89%	88%	90%
IPP (I)	3%	8%	7%	17%	0%	0%	0%	0%
Condos	66%	65%	56%	67%	97%	99%	98%	95%



Condo/Apartments

Current billed in three rate classes:

	Units J3	Units P	Units G1
Customers	14	10	1
Energy Usage	5,725,954	16,642,461	1,244,529
Demand - kW	13,343	33,661	3,186

• Option: Movement to Cost of Service Based Rates would lower the charges by 8.7% and reduce GPA's revenue recovery by \$553,000



Revenue Recovery Options:

- Increase all rate classes (Except Navy) by 0.4%
 - Residential Impact \$0.35/Month
- Apply increase only to residential class:
 - Residential Impact \$1.05/Month
- Postpone adjustment until 2023:
 - Base rate adjustment of 8.4% is anticipated
 - Fuel costs are projected to decline 13.1%
 - Anticipated overall residential rate reduction of 8.1%



Questions





GUAM POWER AUTHORITY

ATURIDAT ILEKTRESEDAT GUAHAN P O BOX 2977, AGANA, GUAM 96932-2977 Telephone: (671) 648-3066 Fax: (671) 648-3168

GUAM POWER AUTHORITY FINANCIAL STATEMENT OVERVIEW November 2019

Attached are the financial statements and supporting schedules for the month and fiscal year ended November 30, 2019.

Summary

The increase in net assets for the month ended was \$1.9 million as compared to the anticipated net increase of \$1.0 million projected at the beginning of the year. The total kWh sales for the year were 2.49% less than projected and non-fuel revenues were \$0.3 million less than the estimated amount. O & M expenses for the month were \$5.9 million which was \$0.4 million less than our projections for this year. Other expenses for the month such as interest expense, IPP costs, (net of interest income and other income) totaled to \$3.0 million, which was right in line with the projected amounts. There were no other significant departures from the budget during the period.

Analysis

Description	Previous Month	Current Month	Target
Quick Ratio	2.62	2.31	2
Days in Receivables	43	43	52
Days in Payables	32	42	30
LEAC (Over)/Under	\$8,209,522	\$7,887,109	\$10,505,912
Recovery Balance -YTD			
T&D Losses	5.33%	5.33%	<7.00%
Debt Service Coverage	1.64	1.62	1.75
Long-term equity ratio	0.90%	1.24%	30 – 40%
Days in Cash	221	230	60

The Quick Ratio has been a challenge for GPA historically. However, the influx of cash from insurance proceeds continued to improve this ratio. GPA has current obligations of approximately \$90 million and approximately \$208 million in cash and current receivables. The LEAC over-recovery for the month was \$0.3 million. Debt Service Coverage ratio is calculated using the methodology in use before the Fiscal Year 2002 change in accounting practice.

Financial Statements November 2019

Significant Assumptions

The significant assumptions in the financial statements are as follows:

- > Accrual cutoff procedures were performed at month end
- > An inventory valuation is performed at year-end only
- > Accounts Receivable includes accruals based on prior months' usage.

Prepared by:

Reviewed by:

Approved by:

Lenora M. Sanz

Controller

Chief Financial Officer

Join M. Benavente, P.E.

General Manager

GUAM POWER AUTHORITY (A COMPONENT UNIT OF THE GOVERNMENT OF GUAM) **Statements of Net Position** November 30, 2019 and September 30, 2019 Unaudited Unaudited Change from Sept 30 November September ASSETS AND DEFERRED OUTFLOWS OF RESOURCES Cash and cash equivalents: Held by trustee for restricted purposes: Interest and principal funds 10,867,344 33,053,886 (22,186,542) Bond indenture funds 28,031,153 29,168,116 (1,136,963) Held by Guam Power Authority: Bond indenture funds 161,360,021 154,027,791 7,332,230 Self insurance fund-restricted 19,378,387 19,378,387 333,528 21.046 Energy sense fund 354,574 Total cash and cash equivalents 219,991,479 235,961,708 (15,970,229) Accounts receivable, net 3,620,362 45,487,951 41,867,589 3,620,362 Total current receivables 45,487,951 41,867,589 Materials and supplies inventory 12,412,199 12,521,306 (109,107) Fuel inventory 47,891,893 41,214,022 6,677,871 Prepaid expenses 7,341,639 9,407,917 2,066,278 Total current assets 335,191,439 333,630,903 1,560,536 Utility plant, at cost: Electric plant in service 1,084,697,436 1,084,434,067 Construction work in progress 39,714,799 37,592,719 2,122,080 1,124,412,235 1,122,026,786 2,385,449 Less: Accumulated depreciation (638,738,292) (633,190,295) (5,547,997 Total utility plant 485,673,943 488,836,491 (3,162,548) Other non-current assets: Investment - bond reserve funds held by trustee 48.522.940 48,599,853 (76,913) Unamortized debt issuance costs 2,176,436 2,221,160 (44,724)50,699,376 50,821,013 (121,637 Total other non-current assets 871,564,758 (1,723,649) 873,288,407 Total assets Deferred outflow of resources: 7,887,109 Deferred fuel revenue 9,943,732 (2,056,623 Unamortized loss on debt refunding (380,060) 24.353.044 24.733.104 8,932,987 8,932,987 Pension 0 Other post employment benefits 13.798.017 13,798,017 0 Unamortized forward delivery contract costs 292,078 318,638 (26,560 Total deferred outflows of resources 55,263,235 57,726,478 (2,463,243 926,827,993 931,014,885 (4,186,892

GUAM POWER AUTHORITY (A COMPONENT UNIT OF THE GOVERNMENT OF GUAM) Statement of Net Position, Continued November 30, 2019 and September 30, 2019 Unaudited Unaudited Change from Sept 30 November September LIABILITIES, DEFERRED INFLOWS OF RESOURCES AND NET POSITION Current maturities of long-term debt 20,515,000 16,130,000 4,385,000 Current obligations under capital leases 3,304,531 3,304,531 Accounts payable Operations 48,347,756 27,385,427 20,962,328 Others 414,057 23,036 391,022 Accrued payroll and employees' benefits 1,435,336 2,348,815 (913,479) Current portion of employees' annual leave 2,227,911 2,153,583 74,328 14,733,265 (9,669,889) Interest payable 5.063.376 8,912,096 (190,245) Customer deposits 8,721,851 Total current liabilities 90,029,818 74,990,753 15,039,065 Regulatory liabilities: Provision for self insurance 19,345,291 19,345,291 0 Total regulatory liabilities 19,345,291 19,345,291 0 Long term debt, net of current maturities 563,748,190 584,892,990 (21,144,800) Obligations under capital leases, net of current portion 6,288,678 7,664,664 (1,375,986) Net Pension liability 72,328,180 72,866,989 (538,809) Other post employment benefits liability 145,955,861 145,955,861 DCRS sick leave liability 1,331,151 1,331,151 0 Employees' annual leave net of current portion 1,204,085 1,204,085 Customer advances for construction 389,808 394,540 (4,732 **Total liabilities** 900,621,062 908,646,324 (8,025,262 Deferred inflows of resources: Unearned forward delivery contract revenue 1,070,699 1,168,036 (97,337) Pension 3,532,642 3.532.642 Other post employment benefits 14,804,043 14,804,043 0 Total deferred inflows of resources 19,407,384 19,504,721 (97,337) Commitments and contigencies Net Position: Net investment in capital assets (32,018,170) (45,782,266) 13,764,095 Restricted 28,971,280 51,357,358 (22,386,078) 12,557,690 Unrestricted 9,846,436 (2,711,253) Total net position 3,935,708 6,799,546 2,863,840 926,827,993 931,014,885 (4,186,892

GUAM POWER AUTHORITY (A COMPONENT UNIT OF THE GOVERNMENT OF GUAM Statement of Revenues, Expenses and Changes in Net Assets **Two Months** Ended % of % of November 30 November 30 Unaudited Unaudited change Unaudited change 2018 2019 2018 Revenues Sales of electricity 33,913,666 32,446,278 (4) 66,051,140 \$ 68,028,632 (3) Miscellaneous 158,017 (44) 640,424 284,230 282,435 (56)Total 32,604,295 34,197,896 (5) 66,333,575 68,669,056 Bad debt expense (90,917)(91,500)(1) (181,834) (183,000) (1) Total revenues 32,513,378 34,106,396 (5) 66,151,741 68,486,056 (3) Operating and maintenance expenses Production fuel 19,088,151 20,710,545 (8) 39,253,360 41,261,031 (5) 2,410,077 43,671,108 Other production 1,426,919 1,132,655 26 2,705,672 12 20,515,070 21,843,200 (6) 41,959,032 (4) 3,708,915 7,335,101 Depreciation 3,103,969 (16)6,202,636 (15) Energy conversion cost 1,020,920 1,404,104 2,028,012 2,748,851 (27)(26)1,715,698 Transmission & distribution 1,005,152 765.841 31 2,060,742 20 Customer accounting 370,981 374.740 1 876,089 787.962 11 Administrative & general 2,674,685 5,159,467 5,329,922 2,514,421 6 (3) 58,285,978 28,694,536 30,607,462 61,588,642 Total operating and maintenance expenses (6) (5) Operating income 3,818,842 3,498,934 7,865,763 6,897,414 9 14 Other income (expenses) Interest income 314,663 390,379 (19) 530,088 517,043 Interest expense and amortization (2,320,981) (2,383,971) (3) (4,630,019) (4,783,304) (3) Bond issuance costs 89,228 87,022 178,456 175,044 Bid bond forfeiture 0 0 0 0 Allowance for funds used during construction 0 0 0 0 Losses due to typhoon (215,691) 0 (215,691) 0 Other expense (4,294) (4,291) 0 (8,582) (8,582) 0 (2,126,552) Total other income (expenses) (1,921,384) (10)(3,930,057) (4,315,490) <u>(9)</u> ncome (loss) before capital contributions 1,897,458 1,372,382 38 3,935,706 2,581,924 52 Capital contributions 0 0 0 0 0 0 Increase (decrease) in net assets 1.897.458 1.372.382 38 3,935,706 2.581.924 52 Total net assets at beginning of period (restated) 4,902,088 (17,099,108) 2,863,840 (18,308,650) (116)0 6,799,546 (143)6,799,546 (143) Total net assets at end of period (15,726,726) (15,726,726)

GUAM POWER AUTHORITY (A COMPONENT UNIT OF THE GOVERNMENT OF GUAM) Statements of Cash Flows Period Ended November 30, 2019

	Month Ended 11/30/2019	YTD Ended 11/30/2019
Increase(decrease) in cash and cash equivalents		
Cash flows from operating activities:		
Cash received from customers	\$33,063,976	\$ 62,501,615
Cash payments to suppliers and employees		
for goods and services	20,830,382	43,624,110
Net cash provided by operating activities	\$12,233,594	18,877,505
Cash flows from investing activities:		
Interest and dividends on investments and		
bank accounts	314,663	530,088
Net cash provided by investing activities	314,663	530,088
Cash flows from non-capital financing activities		
Interest paid on short term debt	(8,863)	(198,694)
Provision for self insurance funds	_	-
Net cash provided by noncapital financing activities	(8,863)	(198,694)
Cash flows from capital and related financing activities		
Acquisition of utility plant	(768,536)	(3,040,088)
Principal paid on bonds and other long-term debt	-	(16,130,000)
Interest paid on bonds(net of capitalized interest)	-	(14,014,000)
Interest paid on capital lease obligations	(55,498)	(87,214)
Interest & principal funds held by trustee	(3,978,226)	
Reserve funds held by trustee	(25,805)	76,913
Bond funds held by trustee	803,627	1,136,963
Principal payment on capital lease obligations	(676,102)	(1,375,986)
Grant from DOI/FEMA	- (24.4.000)	- (620,000)
Debt issuance costs/loss on defeasance	(314,900)	(629,800)
Net cash provided by (used in) capital and related	/F 01F 440\	(11 070 070)
financing activities	(5,015,440)	(11,876,670)
Net (decrease) increase in cash and cash equivalents	7,523,954	7,332,229
Cash and cash equivalents, beginning	153,836,065	154,027,791
Cash and cash equivalents-Funds held by GPA, November 30, 2019	\$ 161,360,020	\$ 161,360,020

GUAM POWER AUTHORITY (A COMPONENT UNIT OF THE GOVERNMENT OF GUAM) Statements of Cash Flows, continued Period Ended November 30, 2019

Period Ended November 30, 2019									
	Month Ended 11/30/2019	YTD Ended 11/30/2019							
Reconciliation of operating earnings to net cash provided									
by operating activities:									
Operating earnings net of depreciation expense									
and excluding interest income	\$3,818,842	\$7,865,763							
Adjustments to reconcile operating earnings to net cash									
provided by operating activities:									
Depreciation and amortization	3,103,969	6,202,636							
Other expense	84,934	169,874							
(Increase) decrease in assets:									
Accounts receivable	601,953	(3,620,362)							
Materials and inventory	93,783	109,107							
Fuel inventory	(1,462,891)	(6,677,871)							
Prepaid expenses	(5,307,205)	(7,341,639)							
Unamortized debt issuance cost	22,362	44,724							
Deferred fuel revenue	322,413	2,056,623							
Unamortized loss on debt refunding	190,030	380,060							
Unamortized forward delivery contract costs	13,280	26,560							
Increase (decrease) in liabilities:									
Accounts payable-operations	10,845,299	20,962,328							
Accounts payable-others	(61,419)	369,976							
Accrued payroll and employees' benefits	234,922	(913,479)							
Net pension liability	(268,655)	(538,809)							
Employees' annual leave	3,640	74,328							
Customers deposits	47,005	(190,245)							
Customer advances for construction	-	(4,732)							
Unearned forward delivery contract revenue	(48,668)	(97,337)							
Net cash provided by operating activities	\$12,233,594 <u>\$</u>	<u> 18,877,505</u>							

Guam Power Authority Financial Analysis 11/30/2019

161,360,021

46.971.340

208,331,361

90.029.818

2.31

Quick Ratio

Reserve Funds Held by GPA Current Accounts Receivable В Total Cash and A/R (A+B) D **Total Current Liabilities** Quick Ratio (F/G)

Quick ratio FEB-19 MAR-19 APR-19 MAY-19 JUN-19 JUL-19

<u>Days in Receivables</u> FY 19 Moving 12 Mos.-Actual

Days in Receivables (D/C)

В No. of Days Average Revenues per day (A/B) D Current Accounts Receivable

365 1,089,741 46,971,340 43

421,800,333

397,755,320



Days in Payables

FY 19 Moving 12 Months-Actual No. of Days Average Payables per day (A/B)

365 1,155,617 **Current Accounts Payables** 48,761,813 Days in Payables (D/C) 42



Long term equity ratio

6,799,546.00 Equity \$ 539,529,491.00 Total Long term Liability Total Equity and liability 546,329,037.00 C D Long term equity ratio (A/C) 1.24%

Days cash on hand

Unresctricted cash & cash equivalents

No. of Days -YTD

С AxB

D

Total Operating expenses excluding depreciation D

Days cash on hand

Days' Liquidity

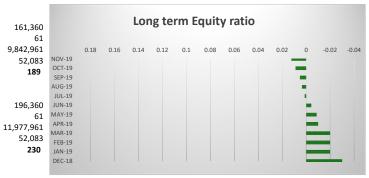
Unresctricted cash , cash equivalents & revolving Credit

No. of Days -YTD

C AxB

D Total Operating expenses excluding depreciation

Days liquidity





GPA 302

GUAM POWER AUTHORITY ACCRUED REVENUE NOVEMBER 2019

		FOR THE MON	EMBER I		S ENDED IBER
		2019	2018	2019	2018
KWH SALES:					
Residential		41,832,586	41,148,899	83,840,140	83,343,168
Small Gen. Non Demand		5,409,659	6,712,433	10,960,215	13,500,035
Small Gen. Demand		16,236,716	15,054,686	32,741,025	30,686,997
Large General		24,973,240	26,074,017	50,254,075	51,012,819
Independent Power Produ	cer	33,926	35,867	63,077	66,393
Private St. Lights		33,968	33,984	67,628	67,515
	Sub-total	88,520,094	89,059,886	177,926,160	178,676,927
Government Service:					
Small Non Demand		739,934	1,096,422	1,518,528	2,315,232
Small Demand		8,287,162	7,758,614	17,218,001	15,743,374
Large		6,140,795	5,989,384	12,504,877	12,252,791
Street Lighting		652,963	744,605	1,517,238	1,564,949
Sub-total		15,820,854	15,589,026	32,758,644	31,876,346
Total		104,340,948	104,648,912	210,684,805	210,553,273
U. S. Navy		25,080,100	24,888,490	50,689,087	51,472,863
GRAND TOTA	.L	129,421,048	129,537,402	261,373,892	262,026,136
REVENUE:					
Residential		10,464,359	10,286,420	20,985,599	20,884,233
Small Gen. Non Demand		1,595,257	1,938,660	3,243,516	3,934,653
Small Gen. Demand		4,449,885	4,091,967	8,984,357	8,393,284
Large General		6,456,820	6,715,109	12,954,099	13,082,381
Independent Power Produ	cer	8,849	10,699	16,477	19,206
Private St. Lights		25,875	26,021	51,742	52,222
	Sub-total	23,001,043	23,068,875	46,235,789	46,365,978
Government Service:					
Small Non Demand		236,107	335,403	482,346	703,582
Small Demand		2,407,924	2,230,742	4,961,225	4,500,085
Large		1,709,248	1,646,650	3,463,746	3,380,935
Street Lighting		459,553	479,197	962,781	974,218
	Sub-total	4,812,832	4,691,993	9,870,098	9,558,820
	Total	27,813,875	27,760,868	56,105,888	55,924,798
U. S. Navy		4,632,403	6,152,798	9,945,252	12,103,834
GRAND TOTAL		32,446,278	33,913,666	66,051,140	68,028,632
		, ,	. ,	, ,	
NUMBER OF CUSTOMERS:		44.000	42.000	44.500	42.004
Residential		44,602	43,996	44,593	43,994
Small Gen. Non Demand		4,092	4,131	4,092	4,180
Small Gen. Demand		1,085	982	1,084	983
Large General		120	117	121	118
Independent Power Produ	cer	2	3	2	3
Private St. Lights		515	527	516	526
	Sub-total	50,416	49,756	50,407	49,802
Government Service:					
Small Non Demand		644	678	645	677
Small Demand		383	354	383	340
Large		44	47	44	43
Street Lighting		618	378	618	504
	Sub-total	1,689	1,457	1,690	1,562
	Total	52,105	51,213	52,096	51,364
US Navy		1	1	1	1
		52,106	51,214	52,097	51,365

CDAMOS

GUAM POWER AUTHORITY ACCRUED REVENUE

	TWELVE MONTHS ENDED	NOVEMBER 2019	OCTOBER 2019	SEPTEMBER 2019	AUGUST 2019	JULY 2019	JUNE 2019	MAY 2019	APRIL 2019	MARCH 2019	FEBRUARY 2019	JANUARY 2019	DECEMBER 2018
KWH SALES:													
Residential	497.269.599	41,832,586	42.007.555	39.850.588	41.847.978	45.512.584	46.454.816	45.901.332	42.026.049	40.399.698	33.484.048	36.661.215	41,291,151
Small General Non Demand	73,561,130	5,409,659	5,550,556	5,281,337	5,043,909	6,192,199	7,135,817	6,785,836	7,066,118	6,549,399	5,421,847	6,252,665	6,871,789
Small General Demand	189,694,102	16,236,716	16,504,309	16,034,273	16,546,802	17,132,421	16,196,923	16,473,837	15,551,604	15,250,813	13,414,678	14,926,054	15,425,672
Large General	300,520,184	24,973,240	25,280,835	24,400,150	25,901,704	25,960,590	25,905,882	25,831,230	24,717,184	24,793,966	22,118,423	24,846,497	25,790,483
Private Outdoor Lighting	396,572	33,968	33,660	32,707	34,326	31,882	34,779	33,473	30,560	32,171	32,766	32,878	33,401
Independent Power Producer	394.941	33.926	29,151	47.591	31.920	34.342	33,644	31.329	28.130	34,407	25.891	36.117	28,494
Sub-Total	1,061,836,528	88,520,094	89.406.066	85.646.645	89,406,638	94,864,018	95,761,862	95,057,036	89,419,645	87,060,454	74,497,653	82,755,426	89.440.990
Government Service:		,.	,		,,			,,		. , ,	, . ,	. , ,	
Small Non Demand	11,973,650	739,934	778,594	733,348	792,642	745,870	1,225,034	1,265,906	1,195,401	1,192,582	1,019,279	1,066,520	1,218,540
Small Demand	99,375,688	8,287,162	8,930,840	8,706,945	8,790,473	8,806,768	7,970,826	8,650,402	8,019,578	8,144,760	7,207,579	7,752,635	8,107,721
Large	72,239,465	6,140,795	6,364,082	6,031,079	6,328,596	6,026,050	5,952,146	6,344,614	5,914,002	5,983,823	5,273,740	5,782,397	6,098,140
Street Lighting (Agencies)	9,193,886	652,963	864,275	711,804	864,386	763,574	710,958	838,818	763,841	710,856	791,792	714,935	805,684
Sub-Total	192,782,689	15,820,854	16,937,791	16,183,177	16,776,096	16,342,261	15,858,964	17,099,740	15,892,823	16,032,021	14,292,390	15,316,487	16,230,084
Total	1,254,619,217	104,340,948	106,343,856	101,829,822	106,182,735	111,206,280	111,620,826	112,156,776	105,312,468	103,092,475	88,790,044	98,071,914	105,671,074
U.S. Navy	313,014,290	25,080,100	25,608,987	25,184,246	27,239,150	27,997,548	27,082,742	28,255,054	27,083,234	26,077,843	22,368,909	24,517,651	26,518,827
•							-						
Grand Total	1,567,633,508	129,421,048	131,952,844	127,014,068	133,421,884	139,203,828	138,703,568	140,411,830	132,395,702	129,170,318	111,158,952	122,589,564	132,189,902
REVENUE:													
Residential	124,567,484	10,464,359	10,521,241	10,007,200	10,470,951	11,397,991	11,569,285	11,457,009	10,559,992	10,171,326	8,491,117	9,109,499	10,347,514
Small General Non Demand	21,614,327	1,595,257	1,648,259	1,579,415	1,492,266	1,835,976	2,060,263	1,943,284	2,086,044	1,927,366	1,599,494	1,844,100	2,002,603
Small General Demand	52,058,983	4,449,885	4,534,471	4,422,371	4,572,505	4,665,289	4,374,426	4,442,708	4,275,919	4,237,399	3,714,204	4,135,462	4,234,344
Large General	77,415,031	6,456,820	6,497,279	6,283,768	6,671,085	6,607,718	6,673,278	6,615,844	6,321,363	6,456,767	5,778,637	6,433,966	6,618,506
Private Outdoor Lighting	309,228	25,875	25,867	25,616	26,038	25,412	26,200	25,670	25,155	25,651	25,784	26,100	25,860
Independent Power Producer	107,459	8,849	7,628	13,738	9,248	8,337	8,701	8,600	7,310	9,896	7,681	10,117	7,355
Sub-Total	276,072,512	23,001,043	23,234,746	22,332,107	23,242,093	24,540,723	24,712,154	24,493,115	23,275,783	22,828,405	19,616,918	21,559,243	23,236,182
Government Service:													
Small Non Demand	3,697,533	236,107	246,239	232,567	250,901	235,628	373,461	383,585	361,853	364,404	311,171	328,284	373,332
Small Demand	28,592,829	2,407,924	2,553,302	2,491,735	2,527,222	2,494,451	2,319,401	2,465,281	2,284,016	2,363,416	2,065,940	2,248,023	2,372,119
Large	20,046,110	1,709,248	1,754,498	1,671,314	1,754,837	1,655,430	1,659,702	1,743,611	1,632,794	1,668,683	1,492,275	1,614,932	1,688,786
Street Lighting (Agencies)	5,798,106	459,553	503,228	471,713	503,316	482,461	471,543	497,965	482,529	472,435	488,836	465,560	498,967
Sub-Total	58,134,578	4,812,832	5,057,267	4,867,330	5,036,276	4,867,971	4,824,107	5,090,441	4,761,191	4,868,938	4,358,222	4,656,799	4,933,204
Total	334,207,089	27,813,875	28,292,013	27,199,437	28,278,369	29,408,694	29,536,261	29,583,556	28,036,974	27,697,343	23,975,139	26,216,042	28,169,387
U.S. Navy	63,548,231	4,632,403	5,312,849	4,808,157	5,647,382	5,623,735	6,373,008	5,183,974	4,925,354	5,245,421	5,307,473	5,221,857	5,266,617
Grand Total	397,755,320	32,446,278	33,604,862	32,007,594	33,925,751	35,032,429	35,909,269	34,767,531	32,962,328	32,942,764	29,282,613	31,437,899	33,436,004
NUMBER OF CUSTOMERS:													
Residential	44,326	44,602	44,584	44,479	44,497	44,408	44,329	44,640	44,200	44,144	44,018	44,091	43,920
Small General Non Demand	4,158	4,092	4,091	4,087	4,122	4,197	4,211	4,213	4,185	4,183	4,173	4,180	4,166
Small General Demand	1,019	1,085	1,082	1,080	1,086	1,014	971	983	985	985	984	986	987
Large General	120	120	121	120	121	120	119	119	118	121	119	119	118
Private Outdoor Lighting	520	515	517	520	518	519	520	520	522	523	521	522	523
Independent Power Producer	2	2	2	2	2	2	2	2	2	2	2	2	2
Sub-Total	50,145	50,416	50,397	50,288	50,346	50,260	50,152	50,477	50,012	49,958	49,817	49,900	49,716
Government Service:													
Small Non Demand	666	644	645	644	648	671	676	676	672	675	678	679	683
Small Demand	367	383	383	382	382	381	356	355	356	357	357	356	360
Large	43	44	44	44	44	43	43	42	42	42	42	42	47
Street Lighting (Agencies)	622	618	618	618	618	619	618	618	621	629	628	628	628
Sub-Total	1,698	1,689	1,690	1,688	1,692	1,714	1,693	1,691	1,691	1,703	1,705	1,705	1,718
Total	51,843	52,105	52,087	51,976	52,038	51,974	51,845	52,168	51,703	51,661	51,522	51,605	51,434
U.S. Navy	1	1	1	1	1	1	1	1	1	1	1	1	1
Grand Total	51,844	52,106	52,088	51,977	52,039	51,975	51,846	52,169	51,704	51,662	51,523	51,606	51,435

GPA 303

GUAM POWER AUTHORITY ACCRUED REVENUE NOVEMBER 2019

	NUMBER		TOTAL R	EVENUE	BASE RATE	REVENUE	AVERAGE PER	CUSTOMER				0.1542		
RATE	OF CUSTOMERS	KWH SALES	AMOUNT	C/KWH	C/KWH	AMOUNT	кwн	REVENUE	١.,	NO C/KWH	N-FUEL AMOUNT	C/KWH	0	IL AMOUNT
Month	COCTOMERO	GALLO	AMOUNT	Ontivii	Ontivin	AMOUNT	100	REVENUE		O/ICCCC	AMOON	O/ICCC		AMOON
R Residential	44,602	41,832,586	\$ 10,464,359		\$ 25.01		938 \$		\$	9.59			42 \$	
G Small Gen. Non Demand	4,092	5,409,659		\$ 29.49	\$	\$ 1,595,257	1,322 \$		\$		\$ 760,860	\$ 15.		
J Small Gen. Demand	1,085	16,236,716	\$ 4,449,885		\$	\$ 4,449,885	14,965		\$	11.99			42 \$	
P Large General	120	24,973,240	\$ 6,456,820		\$	\$ 6,456,820	208,110		\$	10.50			35 \$	
I Independent Power Producer	2	33,926	\$ 8,849		\$	\$ 8,849	16,963		\$	11.19		\$ 14.		
H Private St. Lights Sub-Total	515	33,968	\$ 25,875		\$ 76.17		66 9		\$	60.75 10.58			42 \$	
Government Service:	50,416	88,520,094	\$ 23,001,043	\$ 25.98	\$ 25.98	\$ 23,001,043	1,756	456	э	10.58	\$ 9,366,305	\$ 15.	40 \$	13,634,739
S Small Non Demand	644	739,934	\$ 236,107	\$ 31.91	\$ 31.91	\$ 236,107	1,149	367	\$	16.48	\$ 121,978	\$ 15.	42 \$	114,129
K Small Demand	383	8,287,162	\$ 2,407,924		\$	\$ 2,407,924	21,637		\$	13.63			42 \$	
L Large	44	6,140,795	\$ 1,709,248	\$ 27.83	\$ 27.83	\$ 1,709,248	139,564	38,847	\$	12.60	\$ 773,651	\$ 15.	24 \$	935,597
F Street Lighting (Agencies)	618	652,963	\$ 459,553		\$	\$ 459,553	1,057		\$		\$ 358,838		42 \$	
Sub-Total	1,689	15,820,854	\$ 4,812,832	\$ 30.42	\$ 30.42	\$ 4,812,832	9,367	2,850	\$	15.07	\$ 2,384,163	\$ 15.	35 \$	
U.S. Navy	1	25,080,100	\$ 4,632,403	\$ 18.47	\$ 18.47	\$ 4,632,403			\$	6.41	\$ 1,607,660	\$ 12.		
TOTAL	52,106	129,421,048	\$ 32,446,278	\$ 25.07	\$ 25.07	\$ 32,446,278	2,484	623	\$	10.32	\$ 13,358,127	\$ 14.	75 \$	19,088,151
Two Months Ended November 2019														
R Residential	44,593	83,840,140	\$ 20,985,599	\$ 25.03	\$ 25.03	\$ 20,985,599	1,880 \$	471	\$	9.61	\$ 8,053,928	\$ 15.	42 \$	12,931,671
G Small Gen. Non Demand	4,092	10,960,215	\$ 3,243,516	\$ 29.59	\$ 29.59	\$ 3,243,516	2,679	793	\$	14.17	\$ 1,552,991	\$ 15.	42 \$	1,690,525
J Small Gen. Demand	1,084	32,741,025	\$ 8,984,357		\$ 27.44		30,218		\$	12.02			42 \$	
P Large General	121	50,254,075	\$ 12,954,099		\$ 25.78		417,046		\$	10.42			35 \$	
I Independent Power Producer	2	63,077	\$ 16,477		\$ 26.12		31,538		\$	11.23		\$ 14.		
H Private St. Lights	516	67,628	\$ 51,742		\$ 76.51		131 9		\$		\$ 41,311		42 \$	
Sub-Total	50,407	177,926,160	\$ 46,235,789	\$ 25.99	\$ 25.99	\$ 46,235,789	3,530	917	\$	10.58	\$ 18,830,478	\$ 15.	40 \$	27,405,311
Government Service:														
S Small Non Demand	645	1,518,528	\$ 482,346		\$	\$ 482,346	2,356		\$	16.34			42 \$	
K Small Demand	383	17,218,001	\$ 4,961,225		\$	\$ 4,961,225	44,956		\$	13.39			42 \$	
L Large	44	12,504,877	\$ 3,463,746		\$ 27.70		284,202		\$	12.46			24 \$	
F Street Lighting (Agencies)	618	1,517,238	\$ 962,781		\$ 63.46		2,455		\$		\$ 728,759		42 \$	
Sub-Total	1,690	32,758,644	\$ 9,870,098	\$ 30.13	\$ 30.13	\$ 9,870,098	19,390	5,842	\$	14.78	\$ 4,840,662	\$ 15.	35 \$	5,029,436
U.S. Navy	1	50,689,087	\$ 9,945,252	\$ 19.62	\$ 19.62	\$ 9,945,252			\$	6.17	\$ 3,126,639	\$ 13.	45 \$	6,818,613
TOTAL	52,097	261,373,892	\$ 66,051,140	\$ 25.27	\$ 25.27	\$ 66,051,140	5,017	1,268	\$	10.25	\$ 26,797,779	\$ 15.	02 \$	39,253,360
Twelve Months Ended November 2019														
R Residential	44,326	497,269,599	\$ 124,567,484	\$ 25.05	\$ 25.05	\$ 124,567,484	11,218	2,810	\$	9.63	\$ 47,867,626	\$ 15.	42 \$	76,699,857
G Small Gen. Non Demand	4,158	73,561,130	\$ 21,614,327		\$	\$ 21,614,327	17,690		\$		\$ 10,268,111			11,346,216
J Small Gen. Demand	1,019	189,694,102	\$ 52,058,983		\$ 27.44		186,157		\$		\$ 22,813,170			29,245,813
P Large General	120	300,520,184	\$ 77,415,031		\$	\$ 77,415,031	2,513,061		\$		\$ 31,279,741		35 \$	
I Independent Power Producer	2	394,941	\$ 107,459		\$ 27.21		197,471		\$	12.33		\$ 14.		
H Private St. Lights	520	396,572	\$ 309,228		\$	\$ 309,228	763 \$		\$		\$ 248,060	\$ 15.		
Sub-Total	50,145	1,061,836,528	\$ 276,072,512	\$ 26.00	\$ 26.00	\$ 276,072,512	21,175	5,505	\$	10.60	\$ 112,525,389	\$ 15.		163,547,123
Government Service:														
S Small Non Demand	666	11,973,650	\$ 3,697,533	\$ 30.88	\$ 30.88	\$ 3,697,533	17,981	5,553	\$	15.46	\$ 1,850,693	\$ 15.	42 \$	1,846,840
K Small Demand	367	99,375,688	\$ 28,592,829		\$	\$ 28,592,829	270,533		\$		\$ 13,264,924	\$ 15.		15,327,905
L Large	43	72,239,465	\$ 20,046,110		\$ 27.75		1,670,277		\$	12.51				11,007,077
F Street Lighting (Agencies)	622	9,193,886	\$ 5,798,106	\$ 63.06	\$ 63.06	\$ 5,798,106	14,787	9,325	\$	47.64	\$ 4,380,022	\$ 15.	42 \$	1,418,083
Sub-Total	1,698	192,782,689	\$ 58,134,578		\$ 30.16	\$ 58,134,578	113,518	34,232	\$	14.80	\$ 28,534,672	\$ 15.	35 \$	29,599,905
U.S. Navy	51,843 1	1,254,619,217 313,014,290	\$ 334,207,089 \$ 63,548,231		\$	\$ 334,207,089 \$ 63,548,231	24,200	6,447	\$		\$ 141,060,061 \$ 19,834,780			3 193,147,029 3 43,713,450
TOTAL	51,844		\$ 397,755,320		\$	\$ 397,755,320	30,237	7,672	\$		\$ 160,894,841			236,860,479

GPA-318 ENERGY ACCOUNT FOR INTERNAL USE ONLY
318Nov19 FY 2020 Versus FY 2019

	November 20)19	November 2	018	Y T D 202	20	Y T D 20	19	MOVING TWEL	VE MONTHS
Gross Generation	i									
Number of days in Period	30		30		61		61		365	
Peak demand	245		241		247		245		255	
Date	11/04/19		11/07/18		10/23/19		11/04/19		06/06/19	
	KWH	% change	KWH	% change	KWH	% change	KWH	% change	KWH	% change
Energy Account:										
Kilowatt hours GPA:										
Cabras 1 & 2	38,684,000		63,680,000		103,284,000		125,956,000		735,144,000	
Cabras No. 3	0		0		0		0		0	
Cabras No. 4	0		0		0		0		0	
MEC (ENRON) Piti 8 (IPP)	26,303,200		28,204,400		56,594,000		43,167,600		291,874,600	
MEC (ENRON) Piti 9 (IPP)	26,440,100		24,992,800		57,095,100		47,445,400		300,731,070	
TEMES Piti 7 (IPP)	11,037,475		4,627,988		15,711,956		17,721,578		47,347,573	
Tanguisson 2	0		0		0		0		0	
Tanguisson 1	0		0		0		0		0	
Diesels/CT's & Others:							0			
MDI 10MW	101,736		26,777		101,736		68,932		735,494	
NRG Solar Dandan	3,640,517		3,995,716		7,698,685		8,111,488		47,557,721	
Dededo CT #1	1,300,700		86,370		1,376,910		2,485,880		3,782,840	
Dededo CT #2	1,968,030		15,000		2,243,650		3,090,250		6,831,640	
Macheche CT	7,601,788		3,581,690		12,178,768		10,205,948		55,847,005	
Yigo CT (Leased)	6,788,998		3,651,575		9,017,749		10,516,538		47,771,636	
Tenjo	6,151,880		1,650,480		9,941,300		7,764,420		30,420,250	
Talofofo 10 MW	352,680		0		1,051,400		0		9,867,290	
Aggreko	11,298,451		8,116,353		12,467,825		13,275,604		148,611,867	
Wind Turbine*	0		0,110,000		12,221		10,431		146,588	
Orote	0		0		0		0		0	
Marbo	0		0		0		0		0	
Marbo	141,669,555		142,629,149		288,775,301		289,820,069		1,726,669,574	
Ratio to last year	141,007,555	99.33	142,027,147	96.11	200,775,501	99.64	207,020,007	98.23	1,720,007,574	100.78
Ratio to last year		99.33		90.11		22.0 4		76.23		100.76
Station use	4,854,260		5,619,537		10,820,496		11,310,332		66,400,627	
Ratio to Gross generation	4,054,200	3.43	5,017,557	3.94	10,020,470	3.75	11,510,552	3.90	00,400,027	3.85
Ratio to Gross generation		5.45		3.94		3.73		3.90		3.63
Net send out	136,815,295		137,009,613		277,954,805		278,509,737		1,660,268,947	
Ratio to last year	130,613,293	99.86	137,009,013	95.79	277,934,603	99.80	276,309,737	98.11	1,000,200,947	100.60
Ratio to last year		99.80		93.19		99.80		76.11		100.00
KWH deliveries:										
Sales to Navy (@34.5kv)	25,080,100		24,888,490		50,689,087		51,472,863		313,014,291	
Ratio to last year	25,000,100	100.77	24,000,490	92.74	30,009,007	98.48	31,472,003	98.83	313,014,291	102.34
Katio to last year		100.77		92.74		90.40		70.03		102.34
GPA-metered	111,735,195		112 121 122		227 265 719		227 026 974		1,347,254,656	
	111,/33,193		112,121,123		227,265,718	100.10	227,036,874	07.05	1,347,234,030	100.20
Ratio to last year	0	99.66	0	96.49	0	100.10	0	97.95		100.20
Power factor adj.	0		0		0		0		0	
Adjusted	111,735,195		112,121,123		227,265,718		227,036,874		1,347,254,656	
GPA KWH Accountability:										
Sales to civilian customers-										
accrual basis	104,340,948		104,648,912		210,684,804	400	210,553,273	06	1,254,619,218	46
Ratio to last year		99.71		95.83		100.06	cma c : :	96.93		100.06
GPA use-KWH	330,917		335,814		685,631		673,861		4,151,562	
Unaccounted For	7,063,330		7,136,396		15,895,283		15,809,740		88,483,876	
Ratio to deliveries		6.32		6.36		6.99		6.96		6.57
Ratio to Gross Generation		4.99		5.00		5.50		5.46		5.12
Ratio to Net Send Out		5.16		5.21		5.72		5.68		5.33

GPA-317Nov19

Guam Power Authority Fuel Consumption FY 2020

	Novembe	r 2019	-TO-DATE	D-DATE MOVING 12 MONTHS				
Description	BARRELS	AMOUNT	BARRELS	AMOUNT	BARREL S	AMOUNT		
FUEL FURNISHED:								
NAVY:								
Diesel	0	0	0	0	0	0		
Low Sulfur	0	0	0	0	<u>0</u>	<u>0</u>		
	0	0	0	0	0	0		
GPA:								
RFO	97,613	\$5,815,56	8 214,807	\$ 13,763,865	1,433,172 \$	102,686,140		
Diesel	100,266	\$8,894,79	5 138,711	\$ 12,358,023	732,126 \$	67,166,000		
Low Sulfur	39,142	\$2,566,10	7 118,313	\$ 8,100,627	602,915 \$	45,656,915		
Deferred Fuel Costs	0	\$322,41	4 0	\$ 2,056,623	0 \$	3,480,833		
Fuel Adjustments	0	\$	0	\$ -	0 \$	230,610		
Fuel Handling Costs	0	\$1,489,26	6 0	\$ 2,974,223	0 \$	17,639,982		
_	237,021	\$19,088,151	471,831	\$ 39,253,360	2,768,213 \$	236,860,479		
IWPS:								
GPA RFO	97,613	\$5,815,56	8 214,807	\$ 13,763,865	1,433,172 \$	102,686,140		
Diesel	100,266	\$8,894,79	5 138,711	\$ 12,358,023	732,126 \$	67,166,000		
Low Sulfur	39,142	\$2,566,10		\$ 8,100,627	602,915 \$			
Deferred Fuel Costs	0	\$322,41		\$ 2,056,623	0 \$			
Fuel Variance	0	\$		\$ -	S	, ,		
Fuel Handling Costs	0	\$1,489,26		\$ 2,974,223	0 \$	/		
Tuer Humaning Costs	237,021	\$19,088,151		\$ 39,253,360	2,768,213 \$.,,		
		4-2,000,00	111,000	,,				
AVERAGE COST/Bbl.								
GPA RFO		\$59.58	3	\$64.08		\$71.65		
Diesel		\$88.7	ı	\$89.09		\$91.74		
Low Sulfur		\$65.5		\$68.47		\$75.73		
AS BURNED								
Cabras 1 & 2								
RFO	43,894	\$ 2,626,499	108,046	\$ 6,985,422	900,162 \$	65,136,372		
Low Sulfur	21,995			\$ 4,885,946	341,178 \$			
Diesel	106	\$ 9,660		\$ 9,660	1,880 \$			
2.656.	65,995	\$ 4,078,109	·	\$ 11,881,028	1,243,220 \$			
Cabras 3 & 4	00,,,,	,,,,,,,,,,	1,7,010	11,001,020	1,2 13,220	, , , , , , , , , , , , , , , , , , , ,		
RFO	0	\$ -	0	\$ -	0 S	_		
Low Sulfur	0	\$ -	0	\$ -	0 \$			
Diesel	0	\$ -	0	\$ -	<u>0</u> \$			
2.656.	0	\$ -	0	\$ -	0 \$			
		5 -	-	<u> </u>	0 \$	-		
MEC (Piti Units 8&9)	52.710		106.760	A 6 770 112	522.0100	25.540.560		
RFO	53,719			\$ 6,778,443	533,010 \$			
Low Sulfur	17,147	\$ 1,124,158		\$ 3,214,680	261,737 \$			
Diesel	<u>0</u>	\$ -	2	\$ 159	<u>36</u> \$			
Di La CTI CD.	70,866	\$ 4,313,227	153,610	\$ 9,993,282	794,784 \$	57,880,612		
Diesel & CT's - GPA:								
MDI Dsl	164	\$ 15,509		\$ 15,509	1,128 \$			
Macheche CT	16,164				121,837 \$			
Yigo CT	14,747				104,315 \$			
Talofofo 10 MW	593							
Aggreko	20,699				274,739 \$			
Tenjo	10,472							
TEMES (IPP)	27,364							
GWA Generators	<u>103</u>							
	100,160	\$ 8,885,135	138,603	\$ 12,348,204	730,209 \$	66,987,587		
Deferred Fuel Costs	0	\$ 322,414		\$ 2,056,623	\$	3,480,833		
Adjustment		\$ -	1	\$ -	\$	230,610		
Fuel Handling Costs	<u>0</u>	\$ 1,489,266	5	\$ 2,974,223	<u>\$</u>			
TOTAL	237,021	\$ 19,088,151		\$ 39,253,360	2,768,213 \$			
Fuel Handling Costs		\$ 1,489,266		\$ 2,974,223	<u>\$</u>	17,639,9		

	For the	Compa	isor	ent of oper n-Budget ve to date end	rsu		30,	2019				
				Actual								
		Budget	No	vember-19		Variance		YTD Budget		YTD Actual		Variance
KwH Sales-Civilian		108,588		106,344		2,244		218,461		212,688		5,773
Non-fuel yield	\$	0.112119	\$	0.110490	\$	0.001628	\$	0.112332	\$	0.111294		0.001037
KwH Sales-Navy		24,133		25,609		-1,476		46,592		51,218		-4,626
Non-fuel yield	\$	0.062452	\$	0.062790	\$	(0.000339)	\$	0.066900	\$	0.061053	\$	0.005847
Operating revenue												
Civilian sales	\$	12,175	\$	11,750	\$	425	\$	24,533	\$	23,671	\$	862
Oil	•	20,471	-	19,088	-	1,383	7	41,394	+	39,253	-	2,141
Navy		1,507		1,608		(101)		3,117		3.127		(10)
Other income		180		158		22		360		282		78
Guier inigering	\$	34,333	\$	32,604	\$	1,729	\$		\$	66,333	\$	3,070
Bad debts expense		91		91		(0)		182		182		(0)
Total operating revenues	\$	34,242	\$	32,513	\$	1,729	\$	69,222	\$	66,152	\$	3,070
Operating expenses:												
Production fuel	\$	20,471	\$	19,088	\$	1,383	\$	41,394	\$	39,253	\$	2,141
O & M expenses:												
Other production		2,192		1,427		765		4,332		2,706		1,626
Transmission distribution		887		1,005		(118)		1,819		2,061		(242)
Administrative expense		2,453		2,675		(222)		5,127		5,159		(33
Customer accounting		394		375		` 19 [°]		846		876		(30
J		5,925		5,481		444		12,124		10,802		1,322
IPP costs		1,246		1,021		225		2,492		2,028		464
Depreciation		3,543		3,104		439		7,086		6,203		884
	\$	31,186	\$	28,695	\$	2,491	\$	63,097	\$	58,286	\$	4,811
Operating income	\$	3,056	\$	3,819	\$	(762)	\$	6,125	\$	7,866	\$	(1,741)
Other revenue (expenses):												
Investment income		167		315		(148)		334		530		(196)
Interest expense		(2,315)		(2,321)		6		(4,630)		(4,630)		(0)
Bond issuance costs/Other expense	es	139		85		54		278		170		108

1,047

1,047 \$

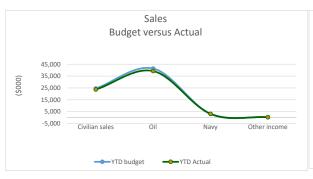
\$

1,897

1,897 \$

(851)

(851) \$



Net income before capital contribution

Grants from the U.S. Government Increase (decrease) in net assets



2,107

2,107 \$

3,936

3,936 \$

(1,830)

(1,830)

Guam Power Authority Debt service coverage November 30, 2019												YTD
		2046		R	lestated		A	udited		Unaudited	U	naudited
Funds Available for Debt Service	4	2016			2017			2018		2019		2020
Earnings from Operations	\$	37,981		\$	36,522		\$	38.164	\$	44,818	5	7,866
Interest Income	•	57		•	122		•	620	•	5,008	,	344
Depreciation Expense		44,240			44,292			37,184		37,344		6,203
Balance Available for Debt Service	\$	82,278		\$	80,936	_	\$	75,968	\$	87,170	- 5	3 14,412
IPP - Capital Costs												
Principal Principal	\$	14,819		\$	20,796		\$	23,210	\$	13,470	9	1,400
Interest		5,970			5,609			3,159		1,068		89
Total IPP Payments	\$	20,789		\$	26,405		\$	26,369	\$	14,538	5	5 1,488
Bond Debt Service												
Principal (1993 & 1999 Revenue Bond)	\$	-		\$	-		\$	-	\$	-	5	-
Interest (1993 & 1999 Revenue Bond)		-			-			-		-		-
Principal and Interest (2010 Subordinate Bond)		-			-			-		-		-
Principal and Interest (2010 Senior TE Bond)		7,999			7,999			2,000				
Principal and Interest (2012 Senior TE Bond)		17,098			17,449			17,086		31,467		5,872
Principal and Interest (2014 Senior TE Bond)		10			5,084			5,083		5,084		848
Principal and Interest (2017 Senior TE Bond)	Φ.	05.407		Φ.	00.500		•	5,916	Φ.	7,607		1,236
Total	\$	25,107		\$	30,532		\$	30,086	\$	44,158	\$	7,956
Debt Service Coverage (DSC) Calculation												
Existing DSC Methodology (Senior)		2.45	x		1.79	x		1.65	x	1.64	x	1.62 x
Existing DSC Methodology (Senior+Subordinate)		2.45			1.79	х		1.65		1.64		1.62 x
Bond Covenant DSC		3.28			2.65	Х		2.53	x	1.97	x	1.81 x
Debt Service Coverage Requirements		1.75	.,		1.75	.,		1.75	.,	1.75	.,	1.75 x
Existing Ratemaking DSC Target Minimum Bond Covenant Requirement (Senior Bond)		1.75	X			X		1.75	X X	1.75	X X	1.75 X 1.30 X
Minimum Bond Covenant Requirement (Senior Bond) Minimum Bond Covenant Requirement (Subordinate Bonc		1.20				X		1.20	X X	1.30		1.30 x 1.20 x
wiiminam pona Covenani Kequiremeni (Saboraliale Bonc		1.20	X		1.20	X		1.20	X	1.20	Х	1.20 X

Notes:

(Senior and Subordinate Bond Principal & Interest Payments)

⁽¹⁾ Source: Guam Power Authority, 2014 - 2018 Audited Financial Statements

⁽²⁾ Interest income is net of interest earnings in the Construction Fund and the amortization of deferred credit.

⁽³⁾ Existing DSC Methodology (Rating Agency Method):

⁽Operating Earnings + Depreciation Expense - IPP Principal & Interest Payments)/

⁽⁴⁾ Bond Covenant DSC Methodology: (Operating Earnings + Depreciation Expense)/ (Senior and Subordinate Bond Principal & Interest Payments)

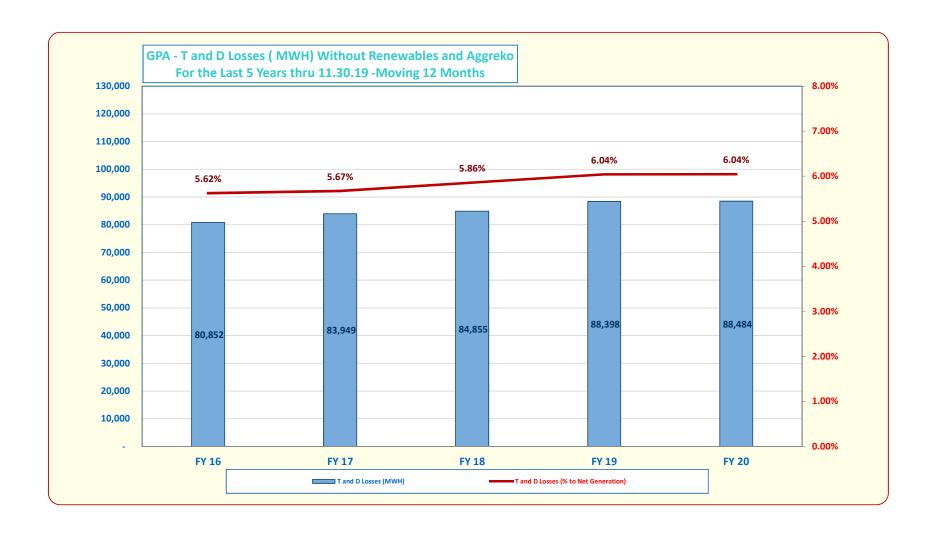
DEVENUE	ACTUAL	We DDO	IECTIONS

	N	MONTHLY - NOV	EMBER 2019				YTD THRU	11/30/19	
					,				
	PROJECTIONS	ACTUAL	VARIANCE	% VARIANCE		PROJECTIONS	ACTUAL	VARIANCE	% VARIANCE
KWH	40 004 004	44 000 500	(4.050.440)	0.000/		07 070 770	00 040 440	(0.400.000)	0.040/
Residential Small General-Non-Demand	43,091,031 7,325,406	41,832,586 5,409,659	(1,258,446) (1,915,747)	-2.92% -26.15%		87,276,773 14,732,845	83,840,140 10,960,215	(3,436,632) (3,772,630)	-3.94% -25.61%
Small General-Demand	14,927,037	16,236,716	1,309,679	8.77%		30,426,802	32,741,025	2,314,224	7.61%
Large	27,229,077	24,973,240	(2,255,837)	-8.28%		53,272,651	50,254,075	(3,018,576)	-5.67%
Independent Power Producers	34,387	33,926	(462)	-1.34%		67,278	63,077	(4,201)	-6.24%
Private St. Lites Sub-total	5,239 92,612,178	33,968 88,520,094	28,729 (4,092,084)	548.38% -4.42%		10,408 185,786,756	67,628 177,926,160	57,220 (7,860,596)	549.78% -4.23%
Government	92,012,176	66,520,054	(4,092,004)	-4.42 /0		105,700,750	177,526,160	(7,000,590)	-4.23 /6
Small_Non Demand	1,163,764	739,934	(423,830)	-36.42%		2,457,432	1,518,528	(938,904)	-38.21%
Small-Demand	7,536,514	8,287,162	750,648	9.96%		15,292,700	17,218,001	1,925,301	12.59%
Large Public St. Lites	6,554,640 720,693	6,140,795 652,963	(413,845) (67,730)	-6.31% -9.40%		13,409,165 1,514,692	12,504,877 1,517,238	(904,288) 2,546	-6.74% 0.17%
Sub-total	15,975,612	15,820,854	(154,758)	-0.97%		32,673,990	32,758,644	84,655	0.26%
Total-Civilian	108,587,790	104,340,948	(4,246,842)	-3.91%		218,460,745	210,684,805	(7,775,941)	-3.56%
USN Grand Total	24,132,860 132,720,650	25,080,100 129,421,048	947,240 (3,299,602)	3.93% -2.49%		49,910,115 268,370,861	50,689,087 261,373,892	778,972 (6,996,969)	1.56% -2.61%
Grand Total	132,720,030	125,421,040	(3,233,002)	-2.43 /6		200,370,001	201,373,032	(0,330,303)	-2.01/6
Non-Oil Yield			(0.000050)	0.070/				(0.000000)	0.040/
Residential Small General-Non-Demand	0.096264 0.136877	0.095906 0.140648	(0.000358) 0.003772	-0.37% 2.76%		0.096264 0.136877	0.096063 0.141693	(0.000202) 0.004817	-0.21% 3.52%
Small General-Demand	0.120054	0.119889	(0.000165)	-0.14%		0.120054	0.120234	0.000180	0.15%
Large	0.104208	0.105008	0.000800	0.77%		0.104208	0.104242	0.000034	0.03%
Independent Power Producers	0.626461	0.111854	(0.514607)	0.00%		0.626461	0.112260	(0.514201)	0.00%
Private St. Lites Sub-total	0.114929 0.105844	0.607490 0.105810	0.492561 (0.000035)	428.58% -0.03%		0.114929 0.105852	0.610848 0.105833	0.495920 (0.000019)	431.50% -0.02%
Government	0.100044	0.100010	(0.00000)	-0.0070		-	0.100000	(0.000013)	-0.0276
Small_Non Demand	0.150486	0.164850	0.014364	9.55%		0.150486	0.163399	0.012913	8.58%
Small-Demand	0.135060	0.136319	0.001259	0.93%		0.135060	0.133900	(0.001160)	-0.86%
Large Public St. Lites	0.127855 0.473421	0.125986 0.549554	(0.001869) 0.076133	-1.46% 16.08%		0.127855 0.473421	0.124615 0.480320	(0.003240) 0.006899	-2.53% 1.46%
Sub-total	0.148492	0.150697	0.002206	1.49%		0.148949	0.147767	(0.001181)	-0.79%
Total-Civilian	0.112119	0.112616	0.000497	0.44%		0.154242	0.112353	(0.041889)	-27.16%
USN	0.062452	0.064101	0.001649	2.64%		0.062452	0.061683	(0.000769)	-1.23%
Grand Total	0.103088	0.103214	0.000127	0.12%		0.103027	0.102527	(0.000501)	-0.49%
Non-Oil Revenues									
Residential	4,148,136	4,012,017	(136,119)	-3.28%		8,401,654	8,053,928	(347,726)	-4.14%
Small General-Non-Demand Small General-Demand	1,002,677 1,792,044	760,860 1,946,604	(241,817) 154,560	-24.12% 8.62%		2,016,582 3,652,846	1,552,991 3,936,571	(463,592) 283,726	-22.99% 7.77%
Large	2,837,485	2,622,393	(215,091)	-7.58%		5,551,430	5,238,596	(312,834)	-5.64%
Independent Power Producers	21,542	3,795	(17,748)	-82.38%		42,147	7,081	(35,066)	-83.20%
Private St. Lites	602	20,635	20,033	3327.21%		1,196	41,311	40,114	3353.60%
Sub-total Government	9,802,486	9,366,305	(436,181)	-4.45%		19,665,855	18,830,478	(835,377)	-4.25%
Small_Non Demand	175,130	121,978	(53,152)	-30.35%		369,808	248,125	(121,683)	-32.90%
Small-Demand	1,017,880	1,129,695	111,815	10.99%		2,065,430	2,305,486	240,057	11.62%
Large Public St. Lites	838,043	773,651	(64,392)	-7.68% 5.17%		1,714,429	1,558,292	(156,137)	-9.11% 1.63%
Sub-total	341,191 2,372,245	358,838 2,384,163	17,647 11,918	0.50%		717,087 4,866,753	728,759 4,840,662	11,673 (26,091)	-0.54%
Total-Civilian	12,174,730	11,750,467	(424,263)	-3.48%		24,532,608	23,671,141	(861,467)	-3.51%
USN	1,507,136	1,607,660	100,523	6.67%		3,116,968	3,126,639	9,671	0.31%
Grand Total % of Total Revenues	13,681,867 40.06%	13,358,127 41.17%	(323,740)	-2.37%		27,649,576 40.05%	26,797,779 40.57%	(851,796)	-3.08%
Oil Revenues	10.00%					10.0070	10.01 70		
Residential	6,646,447	6,452,342	(194,105)	-2.92%		13,461,744	12,931,671	(530,073)	-3.94%
Small General-Non-Demand Small General-Demand	1,129,885	834,397 2,503,281	(295,489) 200,905	-26.15% 8.73%		2,272,423	1,690,525 5,047,785	(581,898) 354,694	-25.61% 7.56%
Large	2,302,376 4,199,867	3,834,426	(365,441)	-8.70%		4,693,091 8,216,880	7,715,503	(501,378)	-6.10%
Independent Power Producers	5,304	5,054	(250)	-4.72%		10,377	9,396	(981)	-9.46%
Private St. Lites	808	5,239	4,431	548.38%		1,605	10,431	8,826	549.78%
Sub-total Government	14,284,688	13,634,739	(649,949)	-4.55%		28,656,121	27,405,311	(1,250,810)	-4.36%
Small_Non Demand	179,501	114,129	(65,372)	-36.42%		379,039	234,221	(144,818)	-38.21%
Small-Demand	1,162,447	1,278,228	115,781	9.96%		2,358,777	2,655,739	296,962	12.59%
Large	1,011,001	935,597	(75,404)	-7.46%		2,068,256	1,905,454 234,022	(162,802)	-7.87% 0.17%
Public St. Lites Sub-total	111,161 2,464,110	100,714 2,428,669	(10,447) (35,442)	-9.40% -1.44%		233,629 5,039,701	5,029,436	393 (10,266)	-0.20%
Total-Civilian	16,748,798	16,063,408	(685,390)	-4.09%		33,695,822	32,434,747	(1,261,075)	-3.74%
USN	3,722,301	3,024,743	(697,558)	-18.74%		7,698,236	6,818,613	(879,623)	-11.43%
Grand Total % of Total Revenues	20,471,098 59.94%	19,088,151 58.83%	(1,382,948)	-6.76%		41,394,058 59.95%	39,253,360 59.43%	(2,140,698)	-5.17%
Grand Total									
Residential	10,794,583	10,464,359	(330,224)	-3.06%		21,863,398	20,985,599	(877,799)	-4.01%
Small General-Non-Demand	2,132,562	1,595,257	(537,305)	-25.20%		4,289,006	3,243,516	(1,045,490)	-24.38%
Small General-Demand	4,094,420	4,449,885	355,465	8.68%		8,345,936	8,984,357	638,420	7.65%
Large Independent Power Producers	7,037,352 26,846	6,456,820 8,849	(580,532) (17,998)	-8.25% -67.04%		13,768,310 52,524	12,954,099 16,477	(814,211) (36,047)	-5.91% -68.63%
Private St. Lites	1,410	25,875	24,464	1734.87%		2,801	51,742	48,940	1746.94%
Sub-total	24,087,173	23,001,043	(1,086,130)	-4.51%		48,321,976	46,235,789	(2,086,186)	-4.32%
Government	254.624	226 467	(140 504)	22.420/		740.040	400 040	(200 E00)	0E E00/
Small_Non Demand Small-Demand	354,631 2,180,327	236,107 2,407,924	(118,524) 227,596	-33.42% 10.44%		748,848 4,424,206	482,346 4,961,225	(266,502) 537,019	-35.59% 12.14%
Large	1,849,044	1,709,248	(139,796)	-7.56%		3,782,685	3,463,746	(318,939)	-8.43%
Public St. Lites	452,352	459,553	7,201	1.59%		950,716	962,781	12,065	1.27%
Sub-total Total-Civilian	4,836,355 28,923,528	4,812,832 27,813,875	(23,523) (1,109,653)	-0.49% -3.84%		9,906,455 58,228,430	9,870,098 56,105,888	(36,356) (2,122,543)	-0.37% -3.65%
USN	5,229,437	4,632,403	(597,034)	-11.42%		10,815,204	9,945,252	(869,952)	-8.04%
Grand Total	34,152,965	32,446,278	(1,706,688)	-5.00%		69,043,634	66,051,140	(2,992,494)	-4.33%
	-	-	-						

YTD REVENUES - CURRENT YEAR VS PRIOR YEAR MTD REVENUES - CURRENT YEAR VS PRIOR YEAR

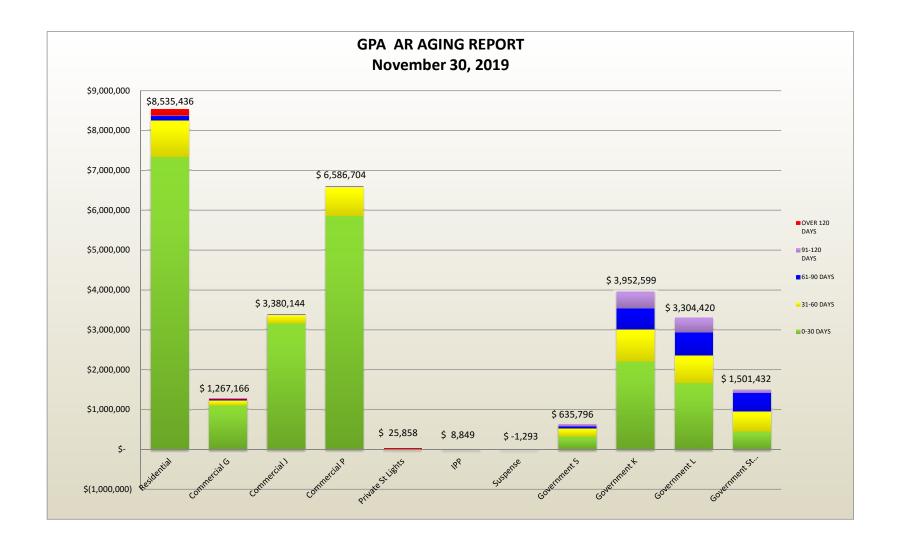
	ACTUAI	FUALS - 2 MONTHS ENDED NOVEMBER 30 ACTUALS - MONTH ENDED NOVEMBER 30			R 30			
KWH	2019	2018	VARIANCE	% VARIANCE	2019	2018	VARIANCE	% VARIANCE
Residential	83,840,140	83,343,168	496,972	0.60%	41,832,586	41,148,899	683,687	1.66%
Small General-Non-Demand	10,960,215	13,500,035	(2,539,820)	-18.81%	5,409,659	6,712,433	(1,302,774)	-19.41%
Small General-Demand	32,741,025	30,686,997 51,012,819	2,054,028	6.69% -1.49%	16,236,716	15,054,686 26,074,017	1,182,030	7.85% -4.22%
Large Independent Power Producers	50,254,075 63,077	66,393	(758,745) (3,316)	-4.99%	24,973,240 33,926	35,867	(1,100,777) (1,941)	-4.22% -5.41%
Private St. Lites	67,628	67,515	113	0.17%	33,968	33,984	(16)	-0.05%
Sub-total Government	177,926,160	178,676,927	(750,767)	-0.42%	88,520,094	89,059,886	(539,791)	-0.61%
Small_Non Demand	1,518,528	2,315,232	(796,704)	-34.41%	739,934	1,096,422	(356,489)	-32.51%
Small-Demand Large	17,218,001 12,504,877	15,743,374 12,252,791	1,474,627 252,086	9.37% 2.06%	8,287,162 6,140,795	7,758,614 5,989,384	528,548 151,411	6.81% 2.53%
Public St. Lites	1,517,238	1,564,949	(47,711)	-3.05%	652,963	744,605	(91,642)	-12.31%
Sub-total	32,758,644	31,876,346	882,298	2.77%	15,820,854	15,589,026	231,828	1.49%
Total-Civilian USN	210,684,805 50,689,087	210,553,273 51,472,863	131,531 (783,776)	0.06% -1.52%	104,340,948 25,080,100	104,648,912 24,888,490	(307,964) 191,610	-0.29% 0.77%
Grand Total	261,373,892	262,026,136	(652,244)	-0.25%	129,421,048	129,537,402	(116,353)	-0.09%
Non-Oil Yield	0.000000	0.000000	0.000070	0.00%	0.005000	0.005700	0.000400	0.400/
Residential Small General-Non-Demand	0.096063 0.141693	0.096339 0.137213	-0.000276 0.004480	-0.29% 3.27%	0.095906 0.140648	0.095738 0.134574	0.000168 0.006074	0.18% 4.51%
Small General-Demand	0.120234	0.137213	0.000898	0.75%	0.119889	0.134574	0.002260	1.92%
Large	0.104242	0.102939	0.001303	1.27%	0.105008	0.104055	0.000953	0.92%
Independent Power Producers	0.112260	0.140619	-0.028359	-20.17%	0.111854	0.149520	-0.037666	-25.19%
Private St. Lites	0.610848	0.619240	-0.008392	-1.36%	0.607490	0.611419	-0.003929	-0.64%
Sub-total Government	0.105833	0.105475	0.000358	0.34%	0.105810	0.105019	0.000791	0.75%
Small Non Demand	0.163399	0.149651	0.013748	9.19%	0.164850	0.151665	0.013185	8.69%
Small-Demand	0.133900	0.131598	0.002302	1.75%	0.136319	0.133276	0.003043	2.28%
Large	0.124615	0.123534	0.001081	0.88%	0.125986	0.122560	0.003426	2.79%
Public St. Lites	0.480320	0.468282	0.012037	2.57%	0.549554	0.489317	0.060237	12.31%
Sub-total	0.147767	0.146339	0.001429	0.98%	0.150697	0.147458	0.003239	2.20%
Total-Civilian USN	0.112353 0.061683	0.111662 0.063273	0.000691 -0.001590	0.62% -2.51%	0.112616 0.064101	0.111341 0.062334	0.001275 0.001767	1.15% 2.83%
Grand Total	0.102527	0.102156	0.000370	0.36%	0.103214	0.101925	0.001767	1.26%
Non-Oil Revenues								
Residential	8,053,928	8,029,216	24,712	0.31%	4,012,017	3,939,532	72,485	1.84%
Small General-Non-Demand	1,552,991	1,852,380	(299,390)	-16.16%	760,860	903,321	(142,461)	-15.77%
Small General-Demand Large	3,936,571 5,238,596	3,662,053 5,251,232	274,518 (12,636)	7.50% -0.24%	1,946,604 2,622,393	1,770,861 2,713,131	175,743 (90,737)	9.92% -3.34%
Independent Power Producers	7,081	9,336	(2,255)	-24.15%	3,795	5,363	(1,568)	-29.24%
Private St. Lites	41,311	41,808	(497)	-1.19%	20,635	20,779	(144)	-0.69%
Sub-total	18,830,478	18,846,026	(15,548)	-0.08%	9,366,305	9,352,986	13,318	0.14%
Government	0.40.405	0.40.470	(00.054)	00.000/	404.070	400.000		00.050/
Small_Non Demand Small-Demand	248,125 2,305,486	346,476 2,071,795	(98,351) 233,691	-28.39% 11.28%	121,978 1,129,695	166,289 1,034,038	(44,311) 95,657	-26.65% 9.25%
Large	1,558,292	1,513,633	44,659	2.95%	773,651	734,059	39,592	5.39%
Public St. Lites	728,759	732,838	(4,079)	-0.56%	358,838	364,348	(5,510)	-1.51%
Sub-total	4,840,662	4,664,742	175,921	3.77%	2,384,163	2,298,734	85,429	3.72%
Total-Civilian	23,671,141	23,510,768	160,372	0.68%	11,750,467	11,651,720	98,747	0.85%
USN Grand Total	3,126,639	3,256,832	(130,193) 30,179	-4.00% 0.11%	1,607,660	1,551,401	56,259 155,007	3.63% 1.17%
Grand Total % of Total Revenues	26,797,779	26,767,600	30,179	0.11%	13,358,127	13,203,120	155,007	1.17%
Oil Revenues Residential	12,931,671	12,855,017	76,654	0.60%	6,452,342	6,346,888	105,453	1.66%
Small General-Non-Demand	1,690,525	2,082,272	(391,747)	-18.81%	834,397	1,035,339	(200,942)	-19.41%
Small General-Demand	5,047,785	4,731,231	316,555	6.69%	2,503,281	2,321,105	182,175	7.85%
Large	7,715,503	7,831,148	(115,645)	-1.48%	3,834,426	4,001,978	(167,552)	-4.19%
Independent Power Producers	9,396	9,870	(474)	-4.80%	5,054	5,336	(283)	-5.29%
Private St. Lites Sub-total	10,431 27,405,311	10,414 27,519,952	17 (114,640)	0.17% -0.42%	5,239 13,634,739	5,242 13,715,889	(3) (81,150)	-0.05% -0.59%
Government	21,700,011	21,010,002	(114,040)	-0.42 /0	10,034,733	10,7 10,000	(01,130)	-0.53 /6
Small_Non Demand	234,221	357,106	(122,885)	-34.41%	114,129	169,114	(54,986)	-32.51%
Small-Demand	2,655,739	2,428,290	227,449	9.37%	1,278,228	1,196,704	81,524	6.81%
Large	1,905,454	1,867,302	38,152	2.04%	935,597	912,591	23,006	2.52%
Public St. Lites Sub-total	234,022	241,381 4,894,078	(7,359)	-3.05% 2.77%	100,714 2,428,669	114,849 2,393,259	(14,135)	-12.31% 1.48%
Total-Civilian	5,029,436 32,434,747	4,894,078 32,414,030	135,358 20,717	0.06%	16,063,408	2,393,259 16,109,148	35,410 (45,741)	1.48% -0.28%
USN	6,818,613	8,847,001	(2,028,388)	-22.93%	3,024,743	4,601,397	(1,576,654)	-34.26%
Grand Total % of Total Revenues	39,253,360	41,261,031	(2,007,671)	-4.87%	19,088,151	20,710,545	(1,622,395)	-7.83%
70 OF FORM Revenues								
Grand Total								
Residential	20,985,599	20,884,233	101,366	0.49%	10,464,359	10,286,420	177,938	1.73%
Small General Demand	3,243,516	3,934,653	(691,137)	-17.57% 7.04%	1,595,257	1,938,660	(343,403)	-17.71% 8.75%
Small General-Demand Large	8,984,357 12,954,099	8,393,284 13,082,381	591,073 (128,281)	7.04% -0.98%	4,449,885 6,456,820	4,091,967 6,715,109	357,919 (258,289)	8.75% -3.85%
Independent Power Producers	16,477	19,206	(2,729)	-14.21%	8,849	10,699	(1,851)	-17.30%
Private St. Lites	51,742	52,222	(480)	-0.92%	25,875	26,021	(146)	-0.56%
Sub-total	46,235,789	46,365,978	(130,189)	-0.28%	23,001,043	23,068,875	(67,832)	-0.29%
Government			(0-:				,	
Small_Non Demand	482,346	703,582	(221,236)	-31.44%	236,107	335,403	(99,297)	-29.61%
Small-Demand Large	4,961,225 3,463,746	4,500,085 3,380,935	461,140 82,812	10.25% 2.45%	2,407,924 1,709,248	2,230,742 1,646,650	177,182 62,598	7.94% 3.80%
Public St. Lites	962,781	974,218	(11,438)	-1.17%	459,553	479,197	(19,645)	-4.10%
Sub-total	9,870,098	9,558,820	311,278	3.26%	4,812,832	4,691,993	120,839	2.58%
Total-Civilian	56,105,888	55,924,798	181,090	0.32%	27,813,875	27,760,868	53,007	0.19%
USN Crond Total	9,945,252	12,103,834	(2,158,581)	-17.83%	4,632,403	6,152,798	(1,520,395)	-24.71%
Grand Total	66,051,140	68,028,632	(1,977,492)	-2.91%	32,446,278	33,913,666	(1,467,388)	-4.33%











GUAM POWER AUTHORITY
GOVERNMENT ACCOUNTS RECEIVABLE
Billing up to December 31, 2019 and payments as of 01/22/2020

	Current (10/18 Billing due 11/30/18
	30 days Arrears (09/18 due 10/15/18)
	60 days and over Arrears (08/18 billing due 09/15/18)

CC&B ACCT	CC&B New			CANCEL/REBILL/			
NUMBER	Acct Numer	DEPARTMENT	CC&B BALANCE 11/30/2019	SPEC CHARGE 12/31/2019	BILLING 12/31/2019	PAYMENT UP TO 01/6/2020	01/6/2020
0237100000	1073/30238	Line Agencies Dept. of Corrections	156,391.49	1,157.49	81,548.44	(79.513.74)	159,583.68
0437100000		Dept. of Parks & Rec.	20,489.40	(1.332.37)	22,027.94	(20.489.40)	20,695.57
0537100000		Guam Fire Department	34,415.69	257.13	17,407.39	(51,824.02)	256.19
		DOA Supply Mgmt (NET METERED)	837.77		829.53	(1,667.30)	-
7895000000	4211873236	Dept. of Administration	6,648.34	0.74	2,946.97	(9,596.05)	-
1337100000	4554808900	Nieves Flores Library	11,240.93		11,612.52	(22,853.45)	
2206200000	9541109130	General Services Agency	526.14		272.57	(798.71)	
2237100000		DOA-Data Processing	18,501.03		9,791.08	(28,292.11)	
2337100000	1896187753	Dept. of PH&SS	140,301.15	(17,664.05)	70,220.15	(209,476.89)	(16,619.64
3237100000	7252821074	Dept. of Education	4,268,003.70	32,749.03	1,059,220.33	(2,095,698.02)	3,264,275.04
3337100000	0266069082	Guam Police Department	49,238.74		50,747.74	(99,986.48)	-
3569100000	6069461950	Dept of Youth Affairs (Federal)	561.08		608.23	(1,169.31)	-
4437100000	2913461537	Dept. of Youth Affair* (Local)	12,943.30		13,574.09	(26,517.39)	-
4737100000	3404311949	Guam Environmental Protect	6,864.01	103.33	6,973.11	(13,837.12)	103.33
5437100000	3227759982	Mental Health/Subst.	92,595.44	1,394.14	47,449.23	(92,595.44)	48,843.37
	6841080463	Guam Behavioral Health & Wellness	3,585.60	53.98	1,980.33	(3,558.91)	2,061.00
7200300000	0070861777	Veteran Affairs	4,209.93	30.36	1,996.96	(2,194.02)	4,043.23
	6243861917	Guam Veterans Affairs Office	0.00				0.00
7437100000	8300435373	Civil Defense (Military Affairs)	25,201.68	379.44	12,416.16		37,997.28
7463300000	7813165805	Pacific Energy Resource Center	1,412.12	21.26	708.88		2,142.26
8137100000	1595188609	Dept. of Agriculture	19,444.23	145.58	9,825.56	(19,742.20)	9,673.17
8337100000		DPW-FAC Adm Account	48,683.02	469.92	31,967.11	(46,903.78)	34,216.27
8437100000	7928924534	Guam Visitors Bureau	4,199.19		4,990.84	(9,190.03)	
8446300000	7663706771	Yona Senior Citizen Center	2,112.56	31.80	899.85	1	3,044.21
9437100000		Dept of Chamorro Affairs/Chamorro Village	3,225.02		3,842.40	(7,067.42)	-
		Dept of Chamorro Affairs/Chamorro Village (NET METERED)	140.85		140.85	(281.70)	-
5247210000		Mayors Council	13,480.42	202.94	6,424.61		20,107.97
6293410000		Office of the Governor	25,362.46		27,293.13	(52,655.59)	
8555858369	8555858369	Dept of Chamorro Affairs (Guam Museum)	44,271.11	666.55	23,575.24		68,512.90
		Dept of Chamorro Affairs/Repository	847.98	12.77	427.17		1,287.92
		Sub Total	5,015,734.38	18,680.04	1,521,718.41	(2,895,909.08)	3,660,223.75
				.,	, ,	. ,,,,,,,,,,,,,,,,,,,,,,,,,,,,,,,,,,,,,	.,,
0637100000	3832327736	MAYORS Santa Rita Mayor	7.302.57	587.94	3,825.40	ı	11.715.91
0737100000		Ordot/Chalan Pago Mayor	1,997.35	30.07	918.71		2,946.13
1537100000	6393530237	Hagatna Mayor	1,146,16	17.26	629.81		1,793.23
1637100000	3293808984		2.182.98	32.87	1,243.41		3,459,26
1737100000		Mongmong/Toto/Maite Mayor	3,114.81	46.90	1,934.04		5,095.75
2637100000	0492244686	Asan/Maina/Adelup Mayor	1,363.78	20.54	857.15		2,241.47
2737100000	8433959204	Sinajana Mayor	7.705.73	116.00	3,954,24		11.775.97
3637100000		Dededo Mayor	13,663.25	205.71	6,768.67		20,637.63
4637100000	7037924246	Yigo Mayor	8,628.31	129.90	4,327.99		13,086.20
5637100000			2,829.91	42.61	1.514.20		4.386.72
6537100000		Agana Hts. Mayor	8,636.24	130.04	4,034.34		12,800.62
6637100000		Merizo Mayor	2.843.54	42.82	1,491.36		4,377.72
6737100000	5763167341	Barrigada Mayors Office	5,520.44	83.09	2.610.15		8.213.68
7537100000	7247791682	Agat Mayor	7 075 76	165.24	3,238,32		10.479.32
7637100000		Inarajan Mayor	4,863.11	185.11	2,665.68		7,713.90
8537100000	6957205325	Tamuning Mayor	13,381.88	201.49	6,398.44		19,981.81
8637100000		Talofofo Mayor	4,134.78	62.26	2,313.22		6,510.26
9537100000		Mangilao Mayor	8,736.65	131.53	4,435.08		13,303.26
9637100000	1837525565	Yona Mayor	2,811.70	42.35	1,286.86		4,140.91
		Sub Total	\$ 107,938.95	\$ 2,273.73	\$ 54,447.07	\$ -	\$ 164,659.75
		DPW ACCOUNTS					
4337100000	3045433600	DPW-Village St. Lights	1,096,922.45	(47,063.67)	341,828.83		1,391,687.61
5337100000		DPW- Primary St. Lights	349,155.63	(19,801.91)	75,901.07		405,254.79
6337100000	3088040552	DPW-Sec/Coll St. Lights	78,688.25	(11,494.24)	20,728.29		87,922.30
7337100000	0832698062	DPW-Signal Lights	20,656.98	400.32	12,122.75	(10,577.82)	22,602.23
		Sub Total	\$ 1,545,423.31	\$ (77,959.50)	\$ 450,580.94	\$ (10,577.82)	\$ 1,907,466.93
		(B) AUTONOMOUS/PUBLIC CORP					
1437100000	1540692986	Retirement Fund	6,047.97		6,995.23	(13,043.20)	-
1915500000	0563872892	Guam Housing Corp Rental Division	1,348.98	77.19	1,423.27	(2,824.44)	25.00
2437100000		University of Guam	178,834.34		186,242.51	(365,076.85)	-
4237100000	7736362694	Guam Airport Authority	538,458.81	(14,970.49)	543,719.83	(1,086,217.08)	(19,008.93)
5357510000	5357510000	University of Guam (NET METERED)	75,848.50		79,479.62	(155,328.12)	-
6237100000	1699407298		12,525.52	(240.32)	24,827.14	(24,069.78)	13,042.56
6437100000		Guam Community College	52,936.76		51,291.47	(104,228.23)	
7237100000		Guam Memorial Hospital	38,500.63		41,691.17	(80,191.80)	-
8426836906	8426836906		147,725.65		154,175.43	(301,901.08)	-
9137100000	4474308144	Port Authority of Guam	98,460.02	2,858.71	99,674.33	(198,134.35)	2,858.71
9157510000	9157510000	Guam Community College (NET METERED)	37,552.99		35,791.44	(73,344.43)	
9173210000		Guam Solid Waste Authority	14,243.31	0.11	7,386.64	(21,601.43)	28.63
		Guam Waterworks Authority	1,227,819.02	(7,951.34)	1,432,471.06	(2,660,415.08)	(8,076.34)
8237100000	4075914809			(99,358.24)	99,358.24	¢ (5 000 075 07)	- (44.400.07)
		Sub Total	\$ 2,430,302.50	φ (113,584.38)	φ ∠,104,5∠1.38	\$ (5,086,375.87)	ψ (11,73U.37)
000740000	7514000	(C) OTHERS		ļ			
		Guam Legislature	448.31		458.43	(906.74)	-
9503154359	9503154359	Guam Legislature (NET METERED)	8,177.97		8,478.79	(16,656.76)	-
		Superior Court of Guam	63,468.79		64,948.29	(63,468.79)	64,948.29
253/100000	0108458168	Guam Post Office (Agana)	6,547.03		7,176.73	(13,723.76)	-
25/0200000	o9/226/005	Customs & Quarantine Agency	640.03		639.62	(1,279.65)	-
		U.S. Post Office	38,561.86		40,039.57	(78,601.43)	-
5537100000		Dept. of Military Affairs	160,809.44	616.91	74,769.61	(78,555.18)	157,640.78
3209463043	3209463043	Dept. of Military Affairs (NET METERED)	36,092.60	136.91	15,786.99	(17,837.36)	34,179.14
5737100000			13,337.12	100.03	7,041.93		20,479.08
/281000000	ti602566745	Tamuning Post Office	4,894.22	L	5,506.20	(10,400.42)	
		Sub Total	\$ 332,977.37	\$ 853.85	\$ 224,846.16	\$ (281,430.09)	\$ 277,247.29

GRAND TOTAL

\$ 9,432,376.51 \$ (175,736.26) \$ 5,016,119.96 \$ (8,274,292.86) \$ 5,998,467.35



Issues for Decision

Resolution No. 2020-01

Relative to Authorizing Management to Require All Future Net Metering Solar PV and Wind Turbine Systems to also have Frequency Control Capability or Energy Storage System (ESS) in Order to be Tied in to GPA's Grid

What is the project's objective and is it necessary and urgent?

Guam Public Law 27-132 (December 2004) created Net Metering for Guam and assigned the Guam Public Utilities Commission (PUC) the responsibility for setting the Net Metering Rate for excess renewable energy fed into GPA's Distribution System. NEM customers receive services from the grid subsidized by non-NEM customers including but not limited to:

- 1) Use of the grid to sell power (get credit at full retail rate for excess production);
- 2) Use of the grid to energize their homes at night, but credited back from their production (uses GPA Grid as storage);
- 3) Frequency regulation absorbed by grid for intermittencies;
- 4) Reactive power supply;
- 5) Voltage regulation;
- 6) Stand-by power on overcast days when the sun does not shine.

Solar PV production is intermittent and requires an accompanying energy storage system such as a battery to provide a fairly smooth energy into the home or grid. GPA is purchasing energy from a 25 MW solar farm in Dandan. In addition, there are about 2,035 net metering customers with a total capacity of about 22 MW of net metering customers tied in to the grid without batteries. The result of all these intermittent productions has degraded the reliability of the system. Solar PV Production is inconsistent and requires substantial battery reserves. The number of under frequency automatic load shedding due to solar PV systems has increased substantially over the past few years.

As of October 31, 2019, there has been 27 caused feeder trips or outages due to solar PV systems without batteries. Although, the new 40 MW frequency control batteries GPA is installing would decrease these outages, we cannot continue to add intermittent energy production into the grid because uncontrolled solar PV energy will degrade system reliability again. GPA cannot continue to add intermittent energy production into the grid without requiring all future customer owned solar PV and wind turbine systems to also have Frequency Control Capability or Energy Storage System (ESS). The lack of ESS in the system substantially degrades the reliability of non-solar customers.

When will it be completed? Therefore, effective June 01, 2020, all new NET Metering Solar PV and Wind Turbine systems must also have Frequency Control Capability or Energy Storage System (ESS) in order to be tied in to GPA's grid. In the event that PUC sets a rate for energy storage per user, the new user may choose to pay the rate instead of providing Frequency Control Capability or Energy Storage System (ESS).



1

2

31

CONSOLIDATED COMMISSION ON UTILITIES

RESOLUTION NO. 2020-01

Guam Power Authority | Guam Waterworks Authority P.O. Box 2977 Hagatna, Guam 96932 | (671)649-3002 | guamccu.org

3 AUTHORIZING MANAGEMENT TO REQUIRE ALL FUTURE NET METERING SOLAR PHOTOVOLTAIC (PV) AND 4 WIND TURBINE SYSTEMS TO ALSO HAVE FREQUENCY CONTROL CAPABLITY OR 5 ENERGY STORAGE SYSTEM (ESS) IN ORDER TO BE TIED IN TO GPA'S GRID 6 7 WHEREAS, Guam Public Law 27-132 (December 2004) created Net Metering (NEM) for Guam and 8 assigned the Guam Public Utilities Commission (PUC) the responsibility for setting the Net Metering Rate for 9 excess renewable energy fed into GPA's Distribution System; and 10 WHEREAS, NEM customers receive services from the grid subsidized by non-NEM customers including but not limited to: 11 12 1) Use of the grid to sell power (get credit at full retail rate for excess production); 13 2) Use of the grid to energize their homes at night, but credited back from their production (uses GPA Grid as storage); 14 3) Frequency regulation absorbed by grid for intermittencies; 15 16 4) Reactive power supply; 17 5) Voltage regulation; 18 6) Stand-by power on overcast days when the sun does not shine; and WHEREAS, as ordered by the Consolidated Commission on Utilities (CCU), GPA has conducted and 19 completed several public meetings to: 20 21 1) Address net metering stakeholders' concerns and obtain feedback; 22 2) Evaluate stakeholder feedback; 23 3) Perform analysis regarding net metering impacts on GPA especially on non-net metering customers; 24 4) Propose recommendations on whether or not changing the current net metering program is in the 25 best interests of customers while insofar as possible alleviating net metering customer concerns; and 26 WHEREAS, on its May 30, 2019 meeting, the PUC under Docket 19-04 ordered GPA to not make any 27 change to the current NEM retail price. It also ordered for GPA and PUC to agree on an independent consultant to determine the cost and benefits of NEM including the benefits distributed generation may have in the 28 29 distribution system. The PUC will entertain the report when completed and will address the matter further at that time or once the total NEM KW capacity reaches about 26MW; and 30

32	WHEREAS, Exhibit A is one illustration that show Solar Photovoltaic (PV) production is intermittent and
33	require an accompanying energy storage system such as a battery to provide a fairly smooth energy into the
34	home or grid; and
35	WHEREAS, GPA is purchasing energy from a 25 MW solar farm in Dandan. In addition, there are about
36	22 MW of net metering customers tied in to the grid without batteries. The result of all these intermittent
37	productions has degraded the reliability of the system. GPA has shown graphs of the GlidePath solar PV farm in
38	Dandan during several consecutive weeks of rain, as illustrated on Exhibit B ; and
39	WHEREAS, Exhibit C illustrate the number of under frequency automatic load shedding due to solar PV
40	systems has increased substantially over the past few years. As of October 31, 2019, there has been 27 caused
41	feeder trips or outages due to solar PV systems without batteries. Although, the new 40 MW frequency control
42	batteries GPA is installing would decrease these outages, we cannot continue to add intermittent energy
43	production into the grid because uncontrolled solar PV energy will degrade system reliability again; and
44	WHEREAS, the customers paying for the system grid are non-solar PV customers who are experiencing
45	substantial outages due to solar PV customers facility intermittency; and
46	WHEREAS, GPA completed its Joint Renewable Integration Study with the United States Navy in
47	July 2018;
48	WHEREAS, this Study made the following observations:
49	 All PV added after Phase II is at risk of considerable curtailment without load-shifting ESS;
50	 NEM will exacerbate this curtailment resulting in curtailment of less expensive Phase II
51	energy for much more expensive NEM produced energy at the retail rate;
52	 All PV added with and after Phase II require additional ESS support during transient events;
53	 All PV added with and after Phase II require additional Short-Circuit Ratio (SCR) support
54	supplied by GPA;
55	 All ESS should have frequency droop control modes available;
56	 Phase III and beyond systems should have energy storage included as an integral
57	component of the project, in order to optimize the economics of the projects;
58	 The PV systems and the energy storage should share the same DC bus configuration behind
59	one inverter system to reduce the SCR burden on GPA and reduce the PV ramping effects
60	due to intermittent solar irradiation.
61	
62	
63	
64	

65	WHER	REAS , this study has recommen	ded projects including the new flexible generation power plant that
66	would amelion	rate the above effects;	
67	WHER	REAS, many of these projects a	re slated for funding beyond 2023;
68	WHER	REAS, GPA cannot continue to	add intermittent energy production into the grid without requiring
69	all future cust	omer owned solar PV and win	nd turbine systems to have Frequency Control Capability or Energy
70	Storage System	m (ESS). GPA recommends th	nat all new customers must have Frequency Control Capability or
71	Energy Storage	e System (ESS) by June 01, 202	0.
72	<i>σ.</i> σ		
73	NOW	. THEREFORE. BE IT RESOLVE	D, by the CONSOLIDATED COMMISSION ON UTILITIES as follows:
74	1.		determined that the number of under frequency automatic load
75	1.	_	systems has increased substantially over the past few years and
76			rgy has significantly degraded system reliability. Those whose
77		-	antially are the non-solar customers, which are expected to have
78 79		improved reliability when th	e 40 MW ESS is completed.
80	2.	GPA's existing policy is to ha	ave all future utility scale solar PV systems beginning with Phase II
81		renewables equipped with E	SS in order to improve reliability.
82	2	CDA	
83 84	3.		I intermittent energy production into the grid without requiring all lar PV and wind turbine systems to also have frequency control
85		capability or Energy Storage	
86		1 7 57 5	
87	4.		L, 2020, all new NET Metering Solar PV and Wind Turbine systems
88			ol Capability or Energy Storage System (ESS) in order to be tied in to
89 90		_	at PUC sets a rate for energy storage per user, the new user may ead of providing Frequency Control Capability or Energy Storage
91		System (ESS).	icua of providing frequency control capability of Energy Storage
92		, , ,	
93	RESOL	VED, that the Chairman of the	e Commission certifies and the Secretary of the Commission attests
94	the adoption of	of this Resolution.	
95			
96	DULY	and REGULARY ADOPTED and	APPROVED THIS 28 TH DAY OF JANUARY, 2020.
97			
98	Certified by:		Attested by:
99			
100			
101	-		
102	JOSEPH T. DUI	ENAS	MICHAEL T. LIMTIACO
103	Chairperson		Secretary
104	Consolidated (Commission on Utilities	Consolidated Commission on Utilities

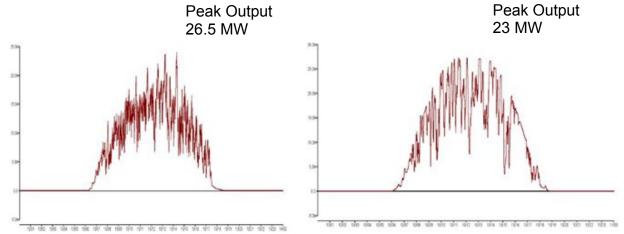
I, Michael T. Limtiaco, Secretary for the Consolidated Commission on Utilities (CCU), as evidenced by my signature above do certify as follows: The foregoing is a full, true, and accurate copy of the resolution duly adopted at a regular meeting of the members of Guam Consolidated Commission on Utilities, duly and legally held at a place properly noticed and advertised at which meeting a quorum was present and the members who were present voted as follows: Ayes: Nays: Absent: Abstain:

Exhibit A

NEM Customer Profile

PV Output Looks Like This ...

Solar PV Renewables Intermittency



Date:	14-Jun-16			
PV System KW Size	24.7			
GPA KWH 12am to 7am	22.56			
GPA KWH 7am to 6pm	7.44			
GPA KWH 6pm to 12am	24.67	Evening Peak		
NEM KWH 7am to 6pm	69.35			
Net GPA KWH	-14.68			
2.45:00 AM WAG 00:00 AM WAG 00:	11:30:00 AM	4:30:00 PM 5:45:00 PM 7:00:00 PM 8:15:00 PM 9:30:00 PM 10:45:00 PM	kWh Consumed kWh sent to GPA	

Exhibit B

Solar PV Production is Inconsistent and Requires Substantial Battery Reserves

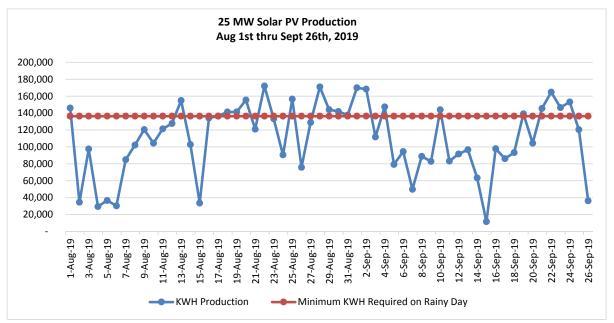
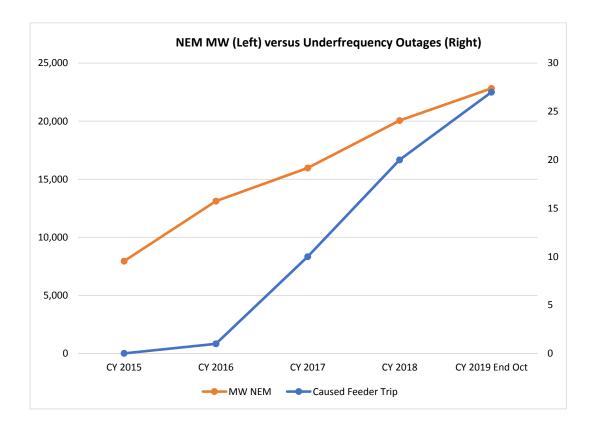


Exhibit C



STAKEHOLDER OUTREACH ON CCU NET METERING RESOLUTIONS

John M. Benavente, P.E. General Manager

January 9, 2020 CCU Conference Room, 3rd FI Gloria B. Nelson Public Service Building Fadian, Mangilao





OVERVIEW

GPA is proposing two (2) changes to the current Net Metering (NEM) program:

- Require all future solar PV & wind turbine systems to have frequency control capability or energy storage systems (batteries) in order to be tied into GPA's grid; and
- 2. Remove the annual cash payment and credit roll-over options.

Brief summaries of the issues are provided in this presentation.





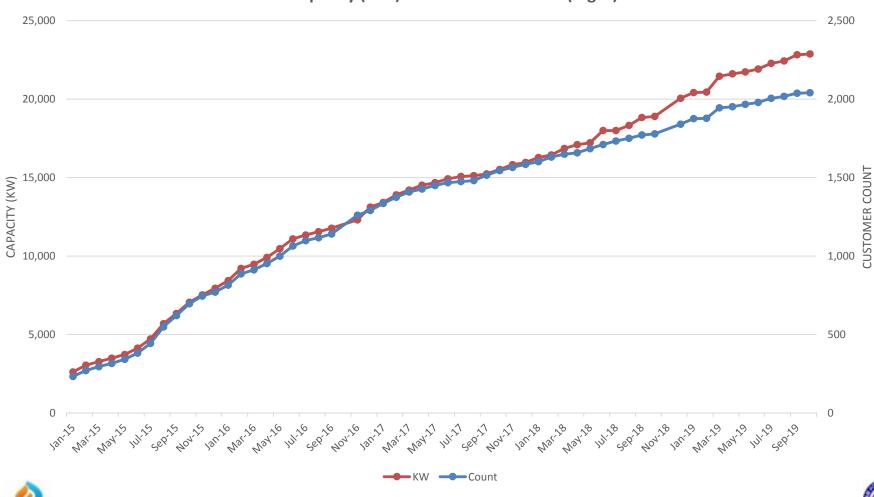
AUTHORIZING MANAGEMENT TO REQUIRE ALL FUTURE NET METERING SOLAR PV AND WIND TURBINE SYSTEMS TO ALSO HAVE FREQUENCY CONTROL CAPABLITY OR ENERGY STORAGE SYSTEM (ESS) IN ORDER TO BE TIED IN TO GPA'S GRID





NEM Growth through October 2019

KW Capacity (Left) and Customer Count (Right)

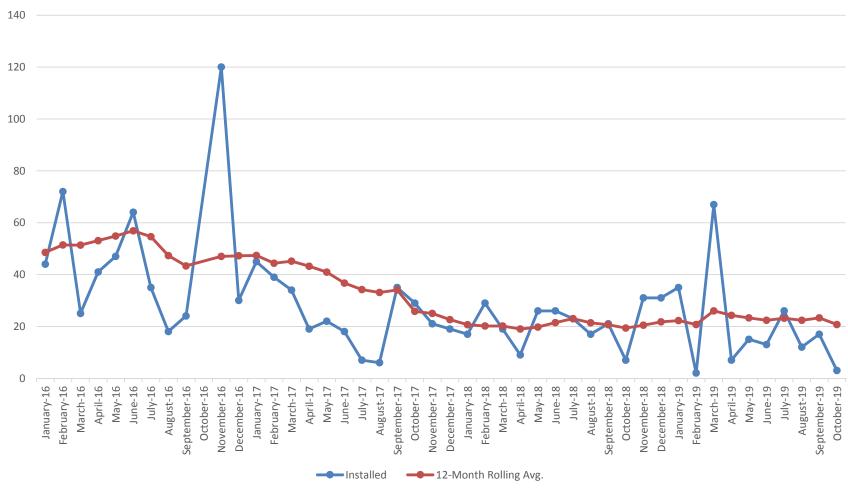






NET METERING (NEM) GROWTH

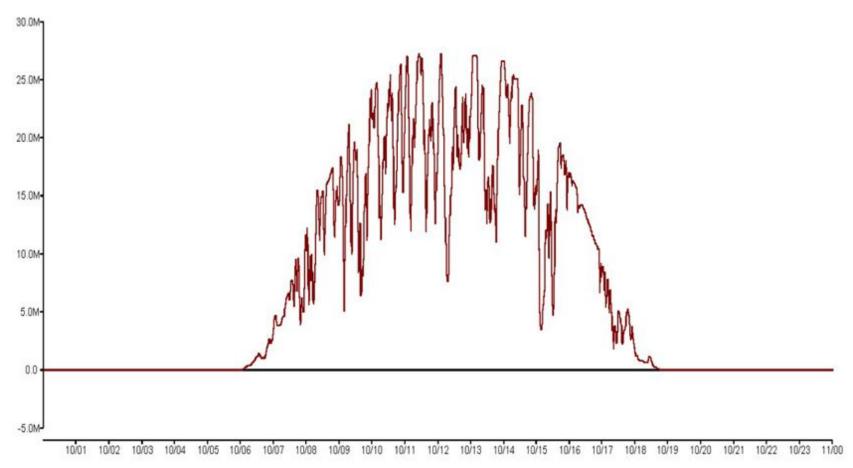
NEM Monthly Installations Through October 2019







GPA 25MW Solar PV Production Intermittent - Causing Reliability Issues



Solution: Installation of 16 MW Energy Storage Batteries in Talofofo

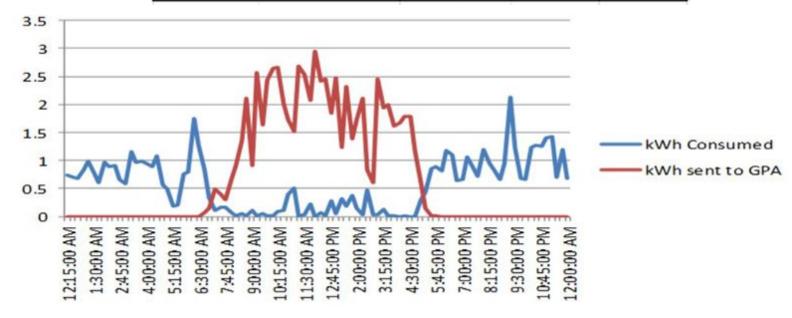




INTERMITTENCY DEGRADES RELIABILITY

NEM 22MW Solar PV Production Intermittent - Causing Reliability Issues

Date:	14-Jun-16	
PV System KW Size	24.7	
GPA KWH 12am to 7am	22.56	
GPA KWH 7am to 6pm	7.44	
GPA KWH 6pm to 12am	24.67	Evening Peak
NEM KWH 7am to 6pm	69.35	
Net GPA KWH	-14.68	



Solution: Installation of 24 MW Energy Storage Batteries in Hagåtña

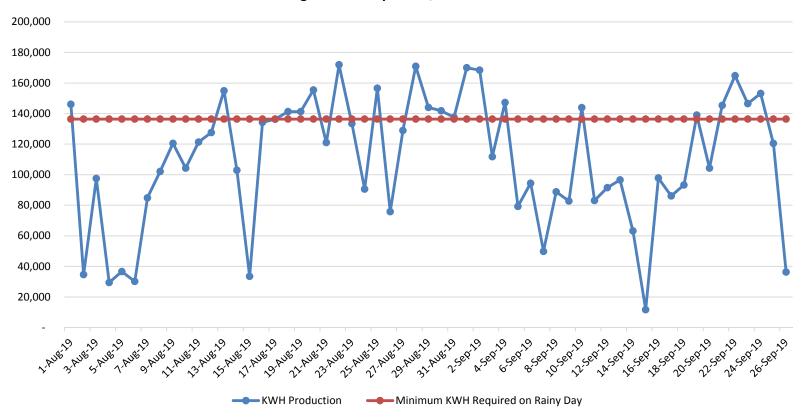




SOLAR PV PRODUCTION INCONSISTENT

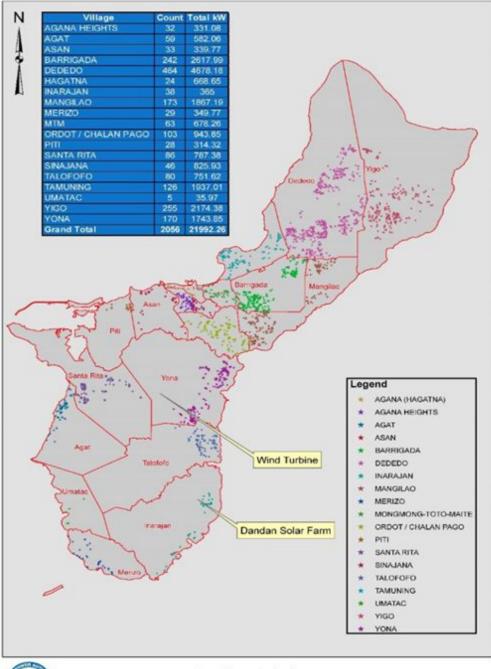
Solar PV Production Inconsistent & Depends on GPA System for Reliability

25 MW Solar PV Production Aug 1st thru Sept 26th, 2019



Solution: Inconsistency Mitigated by Availability of GPA Conventional Generators



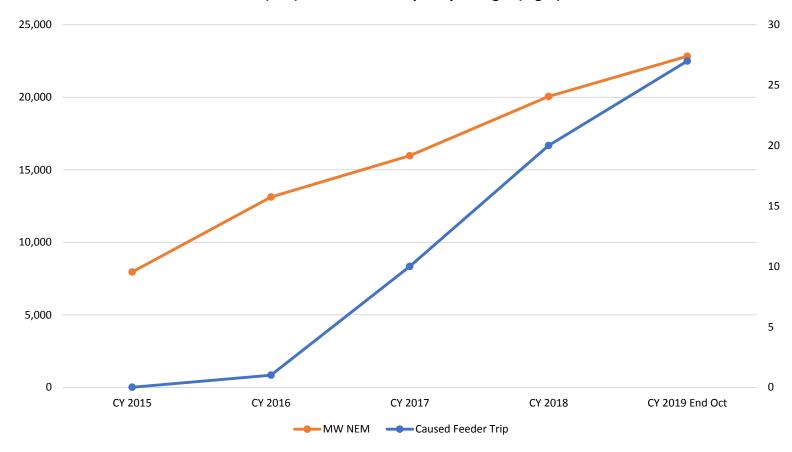


GAA

Guam Power Authority Net Metering Locations

Continued NEM Growth Without Batteries Will Significantly Degrade Reliability

NEM MW (Left) versus Underfrequency Outages (Right)



Solution: Future NEM Customers Install Batteries





SUMMARY - Resolution 2020-01

- GPA is installing two Energy Storage System (ESS) batteries totaling 40 MW of batteries to address reliability issues when conventional generators trip off line.
 - The 40 MW ESS commissioning is within next two months.
- The continued addition of Solar PV Systems without batteries would result in continued degrading of reliability despite ratepayers paying for new \$35M ESS to decrease outages.
- GPA has previously issued policy that all future utility-scale solar PV systems must be installed with batteries. GPA's Phase II and III projects include batteries.
- Net Metering Capacity without Batteries has grown to 22 MW. The continued uncontrolled growth without Batteries increases outages and must be curbed.
- In the event that PUC sets a rate for energy storage per user, the new user may choose to pay the rate instead of providing Frequency Control Capability or Energy Storage System (ESS).
- CCU Resolution 2020–01, if passed, will require all future NEM customers to install batteries in order to connect to GPA grid.
 - GPA recommends the requirement be effective June 1, 2020.



AUTHORIZED MANAGEMENT OF THE GUAM POWER AUTHORITY (GPA) TO FILE A REVISON TO INTERIM NET METERING RIDER ADDRESSING THE GUAM PUBLIC UTILITIES COMMISSION (PUC) ORDER DOCKET NO. 08-10





NET METERING (NEM) PROGRAM

NEM customers currently receive services from the grid including:

- Use the grid to sell power (get credit at full retail rate for excess production)
- Use the grid to energize their homes at night, but credited back from their production (uses GPA grid as storage)
- Using grid at night results in increased fuel cost to non-NEM Customers because costlier less efficient generation is used to generate their energy needs
- Frequency regulation absorbed by grid for intermittencies
- Reactive power supply
- Voltage regulation
- Stand-by power on overcast days when the sun does not shine

Monthly fixed charge of \$15 does not recover cost to serve from grid

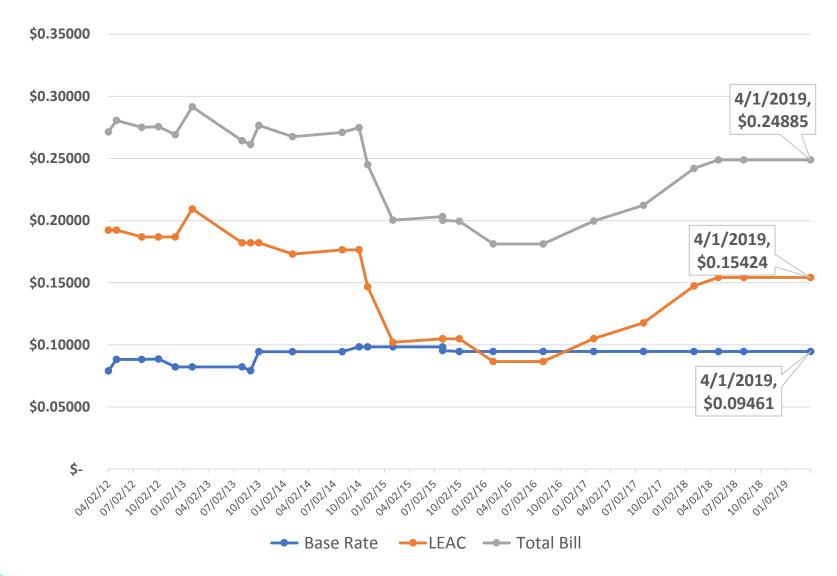
 Most of GPA fixed cost is recovered in the energy use (kWh) rate component which is typically zero for NEM customers

GPA continues to request PUC to set credit at avoided cost





HISTORIC RESIDENTIAL RATE







COST BURDEN ANALYSIS

System FY 2018 Cost

kWh Sales: 1,567,052,144

Description:		Amount		\$/KWH
Debt	\$	30,167,800	\$	0.019
Capital Improvement	\$	16,599,038	\$	0.011
Transmission and Distribution Grid	\$	12,338,142	\$	0.008
Customer Accounting	\$	6,354,272	\$	0.004
Admin/General	\$	33,971,438	\$	0.022
Production - Non Fuel	\$	61,331,145	\$	0.039
Total Base Rate (Fixed Cost)-Non Fuel	\$ 16	60,761,835	\$ 0.1	03
Fuel Cost	\$	217,567,039	\$	0.139
Total Cost	\$	378,328,874	\$	0.241

Solar PV Production Does Not Avoid Base Rate of \$0.103/kWh Solar PV Production Does Avoid Fuel Cost

Full Burden of Fixed Cost Shifted to Non-NEM Ratepayer

Total GPA Ratepayers:	52,000	\$3,092
Ratepayers Without Solar PV:	50,000	\$3,215
Additional Cost Per Non-NEM Ratepayer:		\$123

NEM Customers Not Paying for System Non-Solar Customer Cost are Increased !!!





CONSEQUENCE OF NEM RIDER

GPA is requesting the PUC revert the current Net Metering Rider to the <u>original language</u>, which stated:

"In no event shall the excess credit from a single month be carried forward beyond twelve (12) months as a credit against the current monthly billing. At the end of each calendar year, or in the event of termination of service under this rider, any excess kWh credits; if any will be granted by the customer to the GPA without compensation to the customer."

This rider was revised by the PUC on December 10, 2015 to allow solar PV (NEM) customers the option to receive cash payments for excess credit or to carry over credits into the following calendar year.

NEM customers are already being provided an annual subsidy of ~\$3,527,745. NEM programs elsewhere do not provide carry over credits.

Additionally in 2018, GPA issued \$86,283 in cash payments to NEM customers, and carried forward \$241,217 in excess credits under the current NEM program. These credits are more that what it cost to produce the same amount of energy thru GPA. This tends to encourage higher capacity systems in order to receive higher returns. Bad for Non-NEM customers



SUMMARY - Resolution 2019-20

The amended rider negatively impacts non-NEM customers because:

- Non-NEM ratepayers are burdened with a cost for a benefit not received
- Excess credits are paid out at higher cost than what it takes to produce same energy.
 - Excess credit being paid out at ~\$0.25/kWh while it cost GPA only \$0.154/kWh to produce.
- The current rider encourages NEM customers to install excess capacity in order to maximize their credits

Other jurisdictions zero-out excess credit at no cost to the utility and its non-NEM customers

CCU Resolution 2019–20 authorized GPA to petition the PUC to amend Docket 08-10. This resolution was passed by the CCU on November 26, 2019.





Summary of Testimonies





Testimonies – Jan 9th Stakeholder's Outreach Meeting

Speaker		Discussion Summary
Stan Wilson	1)	Battery storage for his system will cost him \$4,500 for batteries alone and if the resolution passes then
Current NEM Customer who		solar will no longer be a feasible investment.
produces excess.	2)	Mentioned PG&E in California and state law passed that all new homes be equipped with solar and they
		do not require battery storage and that the utility agency provides the energy storage.
	3)	Suggested that GPA explore other solutions where GPA provides the solar batteries to flatten the load.
		He gives a theoretical example of having the power system run its baseload units all day even at off peak
		or low demand times to continually charge batteries and use batteries during peak times.
	4)	He is okay with paying the \$15/month fee or even doubling it. He is okay adjusting the price of solar
		from \$0.24 to \$0.10.
Brook Powers	1)	Wanted information on what percentage of storage is required per production of solar?
Chief Engineer of Adventist	2)	What inverter technology will GPA be requiring to stabilize the frequency?
World Radio (AWR), Interested in	3)	Is there any option where customer takes on the cost using batteries during peak times and gets
installing solar technology on		additional compensation during those times? He is talking about Time-Of-Use modeling (TOU).
facilities.		
Paulette Coulter	1)	Wants to know what protections would GPA provide for customers who provide their own PV and
Customer who owns a 9 year old		battery storage systems?
system with a battery backup	2)	What support or information will GPA provide to assist customers with the technical aspects and
system.		requirements of PV and energy storage.
Moneka De Oro	1)	Concerned about the utilities impacts towards climate change and de-incentivizing renewables.
"Policy and Curriculum Fellow"	2)	Requesting GPA and CCU to be more aggressive towards renewables.
Micronesia Climate Change	3)	Against the justification of the cost of the \$640M new plant versus supporting of costs towards
Alliance		renewable energy.
Henry Simpson	1)	Feels solar customers will be an asset to GPA.
Solar customer for 6 years and	2)	Recommends having solar distributed and not clustered throughout the island.
has an EV	3)	Suggests a phased in type of approach where customer gets 5 years to amortize their investment in their
		system then chose to do a battery or avoided fuel cost vs. upfront requirements.
	4)	Suggest for GPA to work with nonprofits to provide and advocate solar power with a long term 15 year
	4.)	deal at full retail rate, so he can get investors to invest in his race track for solar panels.
Rob Frohne	1)	Requesting more information for studies and specs on our requirements for inverters and other
Adventist World Radio (AWR)	۵,	technologies.
	2)	Looking to work with GPA for ways AWR can connect to the grid with renewables and inverters and
		other requirements.
	3)	Doing a feasibility study for their company solar PV system.

Testimonies – Jan 9th Stakeholder's Outreach Meeting (Cont'd)

Speaker	Discussion Summary
Jeff Voacolo COO of MRE	Agrees with the issue on "Over-build" of PV systems. He uses New Jersey as a recommendation of how GPA should proceed to handle excess payments of NEM customers who over-build their PV systems.
	Worried that resolution 2020-01 "de-incentivize" any business, home, or government entity from installing solar and feels that it will be counter-productive towards GPA's 50% renewable portfolio goal and other renewable aspects.
	3) Concerned about it hindering solar in the schools.
	4) Believes the widespread dysfunction caused by NEM customers on the GPA grid is true for the Dandan solar farm due to its concentration of solar arrays.
	5) Concerned how the 25MW of Solar is having such a large impact on our grid and saying our Grid might be what is the issue instead of NEM customers.
	6) Mentioned they have inverts that meet California rule 21 and the IEEE 1547-2018 requirements. States that the resolution is lacking requirements or parameters for frequency control and storage.
	7) Feels there are disconnects between GPA and the Solar Industry and mentions FW Star Frequency ramp down rates.
	8) Wants the industry and the utility to work together and provides three recommendations:
	a) Acquire a 3 rd party independent engineering study be conducted on the grid to propose transformation grid changes and a root cause analysis for the issues and fit the support of PV.
	b) GPA work with the industry to establish
	timelines for introductions of PV and NEM. c) Battery rebate program should be established.

Previous Testimony of MRE

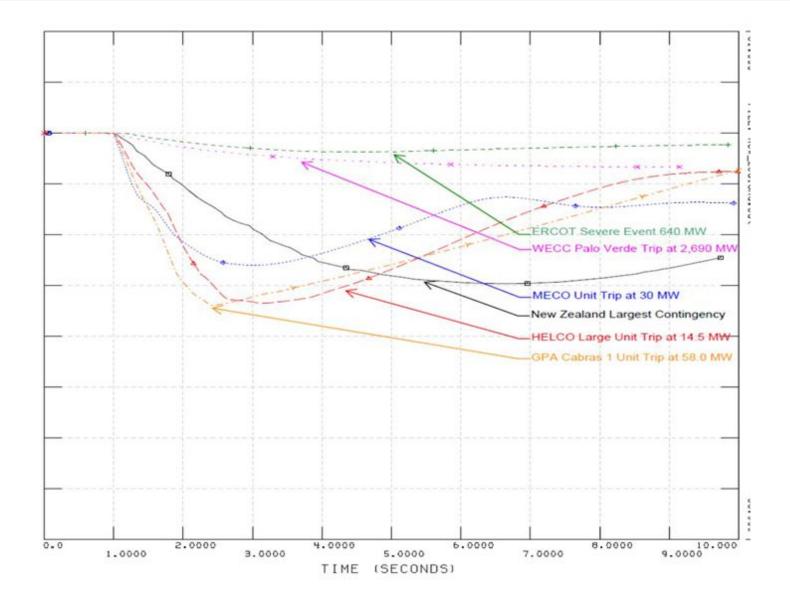
Date	Legislative Hearing	Witness	Summary of Testimony/Information
10/10/ 2019	Round Table Hearing with Industry Professionals about the type of renewable energy available on Guam	Jeffrey Voacolo, Chief Operations Officer Micronesia Renewable Energy, Inc. (MRE)	 Information provided on Battery Storage, MRE has been installing batteries for 2 years. In the last 2-3 years technology has come so far. Tesla & LG CAM Batteries, 2 batteries needed for average home (around 13.5 kWh for Tesla & 10 kWh for LG CAM) to fully power it through the night. At wholesale level, cost is estimated around \$5K to \$6K per battery with 10-year warranty. Two batteries in a solar is cheaper than the utilities right now. Utilities scale batteries been experiencing explosion, ongoing issue.
10/14/2019	Written Testimony on Bill 80-35, AN ACT TO AMEND § 8311 OF ARTICLE 3, CHAPTER 8, TITLE 12, GUAM CODE ANNOTATED, RELATIVE TO RAISING THE RENEWABLE PORTFOLIO STANDARDS OF THE GUAM POWER AUTHORITY	Jeffrey Voacolo, Chief Operations Officer Micronesia Renewable Energy, Inc. (MRE)	 Testimony provided regarding Sustainability as one of the three main parameters to reaching the bill's goal of reaching 50% renewable by 2015. Advocating for greater Distributed Energy (DG) solar utilization on Guam and in favor to add a component of DG onto Bill 80-35. In 2017, MRE invited CPS Energy's Executive team to Guam. CPS Energy is the nation's largest municipal/publicly owned energy company. They met with GPA's Executive team & CCU members and spoke about Distributed Energy and Solar Farms. There model is using existing commercial buildings and residential customers adding solar energy and now energy storage at the point of consumptions make more sense.
10/14/2019	Written Testimony on Bill 80-35, AN ACT TO AMEND § 8311 OF ARTICLE 3, CHAPTER 8, TITLE 12, GUAM CODE ANNOTATED, RELATIVE TO RAISING THE RENEWABLE PORTFOLIO STANDARDS OF THE GUAM POWER AUTHORITY	Joe Rosario, Business Dev Director Micronesia Renewable Energy, Inc. (MRE)	 Testimony provided advocating for greater DG solar utilization on Guam He stated to imagine "40MW's of distributed generation developed by a local company in the solar industry and constructed by local companies in the solar industry. I can imagine a KWH rate of 13 cents (with storage)."

GPA Supplemental Data





Shows GPA System Most Affected by Loss of Generation







Comparison of Island Communities

	Guam	Oahu	Maui	Hawaii	Kauai
Land Area (sq mi) (includes lakes and rivers)	210	598	772	4,028	552
Population	167,930	953,207	144,444	200,983	66,921
Peak System Demand (kW)	256,000	1,206,000	202,000	192,000	78,000
Electric Customers	51,400	304,948	71,352	85,925	37,705
NEM Customers	2,068		71,000		4,300
NEM kW	23,702	524,000	112,000	95,000	31,300
EV Count	20	7,989	1,136	562	316
Type Utility (IOU, Public, COOP)	Public	IOU	IOU	IOU	СООР
Annual Revenue	\$378,300,000	\$1,801,439,279	\$368,184,936	\$374,734,337	\$162,659,638
Residential Average Rate (\$/kWh) Oct 2018	\$ 0.249	\$ 0.310	\$ 0.340	\$ 0.370	\$ 0.370
Latitude/Longitude	13.4443° N 144.7937° E	21.4389° N 158.0001° W	20.7984° N 156.3319° W	19.5429° N 155.6659° W	22.0964° N 159.5261° W
Income per capita	\$ 16,549	\$ 32,194	\$ 30,599	\$ 25,827	\$ 28,791
	T	T			
Average kW/Customer	5.0	4.0	2.8	2.2	2.1
Average kW/Person	1.5	1.3	1.4	1.0	1.2
Average NEM kW/NEM Customer	11.5		10.3		7.3
Average kWh Usage	940	493	533	471	503
Average Monthly Bill	\$234	\$153	\$181	\$174	\$186





ESS Cost Sharing Analysis:

Frequency Control Energy Storage Syste	m:		
Benefits:		Non-NEM	NEM/Non-NEM
Location:		Talofofo GlidePath	Hagatna NEM / System
Battery KW Size	40,000	16,000	24,000
Investment	\$35,000,000	\$14,000,000.00	\$21,000,000.00
Annual Debt Service 5%, 20 years	\$2,006,065	\$802,426.00	\$1,203,639.00
Annual O&M	\$300,000	\$120,000.00	\$180,000.00
Total Annual Cost	\$2,306,065	\$922,426.00	\$1,383,639.00
Total NEM Customers - Dec, 2019			2,068
Total NEM KW			23,702
Annual Cost NEM/Non-NEM			\$1,383,639
NEM 50% Share			\$691,820
Cost/NEM Customer/Month			\$27.88
NEM Annual Energy			37,373,314
\$/Kwh ESS for NEM Customers			\$0.019
Cost/KW/Month			\$2.43
Average NEM KW			11.46
\$/Month/NEM Avg. KW			\$27.88






Guam Department of Education

Energy Assessment/Audit

Energy Conservation

Energy Efficiency

Preventative Maintenance



RECOMMENDED ENERGY CONSERVATION MEASURES

- Programmable thermostats
- LED fixtures & lamps
- Solar hot water heaters
- Heat recovery/ desuperheater systems



\$41,499,900 Investment



\$/kWh

\$4,261,531 **Annual Savings**

GDOE DATA (FY2019)

Annual Energy Usage **80% SOLAR PV REQUIREMENTS** 43,411,121 Annual kW Demand 68.260 kWh Required 34,728,896 **Annual Cost Capacity Factor** \$ 13,049,536.84 \$ 0.301 \$/kWh kW Required **GDOE Load Factor**

7.3%

80% ANNUAL ENERGY \$

Rate

18.0% **LEAC** \$ 0.154 \$ 5,348,250 \$ 0.147 \$5,091,379 22,025 Base





\$/year

GDOE Savings is a Ratepayer Subsidy!

GDOE SOLAR PV COST ESTIMATION

	WITHOUT ESS (per kWh)	WITH FREQUENCY ESS (per kWh)	
Installation \$/Watt	\$ 3.00	\$ 4.50	
Total Watts	22,024,922	22,024,922	RESULT
Annual kWh	34,728,896	34,728,896	CDA Custom
Investment Required	\$ 66,074,765 \$99,112,147		GPA System
Life (years)	20	20	Cost Avoided
Interest Rate	5.0%	5.0%	ĆE 004 370
Debt Service	\$ 5,302,029	\$ 7,953,043	\$5,091,379
O&M @ 5% DS	\$ 265,101	\$ 397,652	Burden Shifted
Annual Cost	\$ 5,567,130	\$8,350,695	to Non-NEM
Cost/kWh	\$ 0.160	\$ 0.240	Customers
FY2020 without Solar PV	\$ 0.285	\$ 0.285	
Solar PV \$/kWh	\$ 0.160	\$ 0.160	
ESS \$/kWh	\$ -	\$ 0.080	
Savings \$/kWh	\$ 0.124	\$ 0.044	
Cost Reduction	\$ 4,316,837	\$ 1,538,525	







GUAM POWER AUTHORITY ATURIDÅT ILEKTRESEDÅT GUAHAN P.O. BOX 2977, HÅGATÑA, GUAM 96932-2977

Issues for Decision

Resol	lution	Nο	20	20-	02.
ILCOU	uuuun	110.	20	20-	02.

Relative to: Authorizing the Management of Guam Power Authority to Solicit Bids (IFB) for the Supply of Diesel Fuel Oil No. 2 to the TENJO VISTA Power Plant.

What is the project's objective? Is it necessary and urgent?

The fuel supply contract is necessary to provide uninterrupted supply of fuel for TENJO VISTA Power Plant.

Where is the location?

TENJO VISTA Power Plant.

How much will it cost?

The 3-year contract is estimated to exceed \$1.5M requiring prior approval from the PUC.

When will it be completed?

The contract is planned for an initial period of two years to commence on or about June 01, 2020 and to expire on May 31, 2023, with the option to extend for two (2) additional one-year terms.

What is its funding source?

Fuel revenue funds

The RFP/BID responses:

The IFB solicitation will commence after CCU & PUC approval.



1

2930

CONSOLIDATED COMMISSION ON UTILITIES

RESOLUTION NO. 2020-02

Guam Power Authority | Guam Waterworks Authority P.O. Box 2977 Hagatna, Guam 96932 | (671)649-3002 | guamccu.org

2 3 4 5	AUTHORIZING THE MANAGEMENT OF THE GUAM POWER AUTHORITY TO PETITION THE PUBLIC UTILITIES COMMISSION FOR THE PROCUREMENT OF A CONTRACTOR FOR THE SUPPLY OF DIESEL FUEL OIL NO.2 FOR THE TENJO VISTA POWER PLANT
6	WHEREAS, GPA intends to issue an Invitation for Bid (IFB) for the procurement of a contractor
7	for the Supply of Diesel Fuel Oil No.2 for the TENJO VISTA Power Plant; and
8	WHEREAS, the contract for the Supply of Diesel Fuel Oil No.2 for the TENJO VISTA Power
9	Plant shall be for a base period of three (3) years, to commence on or about June 01, 2020 through
10	May 31, 2023, with two (2) additional one-year extension options; and
11 12	WHEREAS, the draft bid solicitation documents for the procurement of a new Diesel Fuel Oil No.2 supply contract is hereby attached as Exhibit A; and
13 14	WHEREAS, the total cost for the new contract is anticipated to exceed \$1.5M requiring GPA to seek authorization for this procurement from the PUC; and
15 16	WHEREAS , GPA is requesting the approval of the CCU to petition the PUC for the issuance of an Invitation for Bid for the Supply of Diesel Fuel Oil No.2 for the TENJO VISTA Power Plant.
17 18	NOW THEREFORE, BE IT RESOLVED , by the Consolidated Commission on Utilities, subject to the review and approval of the Public Utilities Commission, as follows:
19 20 21 22	 GPA's request to solicit competitive bids for the Supply of Diesel Fuel Oil No.2 Supply for the TENJO VISTA Power Plant through a Multi-Step Bid process is reasonable, prudent and beneficial to its customers.
23 24	2. GPA is authorized to petition the Public Utilities Commission for approval to issue bids to
2526	procure a Contractor for the Supply of Diesel Fuel Oil No.2 for the TENJO VISTA Power Plant
27	RESOLVED , that the Chairman of the Commission certifies and the Secretary of the Commission
28	attests the adoption of this Resolution.

31	DULY AND REGULARLY ADOPTED AND APPROVED THIS 28 th DAY OF JANUARY 2020.			
32				
	Certified by:	Attested by:		
	JOSEPH T. DUENAS	MICHAEL T. LIMTIACO		
	Chairperson	Secretary		
	Consolidated Commission on Utilities	Consolidated Commission on Utilities		
33				
34				
35	SECRETAL	RY'S CERTIFICATE		
36				
37	I, Michael T. Limtiaco, Secretary for the	Consolidated Commission on Utilities (CCU), as		
38	evidenced by my signature above do certify as f	ollows: The foregoing is a full, true, and accurate		
39	copy of the resolution duly adopted at a regular	meeting of the members of Guam Consolidated		
40	Commission on Utilities, duly and legally held at	a place properly noticed and advertised at which		
41	meeting a quorum was present and the membe	rs who were present voted as follows:		
42				
43	Ayes:			
44				
45	Nays:			
46				
47	Absent:			
48				
49	Abstain:			

Invitation For Multi-Step Bid

No. GPA- -20

SUPPLY OF DIESEL FUEL OIL NO.2 TENJO VISTA POWER PLANT



Volume II

CONTRACT

(CONTRACTOR)

TABLE OF CONTENTS

Section	Description	Page
SECTION 1. D	EFINITIONS	7
	UEL OIL TO BE SUPPLIED	
SECTION 3. C	ONTRACT TERM	9
SECTION 4. C	ONTRACT PRICE	9
SECTION 5. IN	NVOICE PRICE DETERMINATION	10
SECTION 7. T	ERMS OF PAYMENT	11
SECTION 8. P.	AYMENT OF TAXES AND OTHER GOVERNMENT CHARGES	12
SECTION 9. W	ARRANTY AND CLAIMS	12
SECTION 10.	PRODUCT AND QUALITY	13
SECTION 11.	QUANTITY AND QUALITY ASSURANCE	13
SECTION 12.	QUANTITY DETERMNATION	15
SECTION 13.	SECURITY OF SUPPLY	15
SECTION 14.	GOVERNMENT LAWS AND REGULATIONS	16
SECTION 15.	PERMITS AND RESPONSIBILITIES	17
SECTION 16.	FORCE MAJEURE	17
SECTION 17.	NOTICE TO OTHER PARTY	18
SECTION 18.	PAYMENT REQUIRED	19
SECTION 19.	PRORATION OR EQUITABLE ALLOATION	19
SECTION 20.	RESUMPTION OF PERFORMANCE	19
SECTION 21.	GOVERNING LAW AND DISPUTES	19
SECTION 22.	CONTRACTOR'S INSURANCE	20
SECTION 23.	INDEMNITY	24
SECTION 24.	TRANSPORTATION	24
SECTION 25.	FAILURE TO SUPPLY	24
SECTION 26.	FAILUE TO PAY	25
SECTION 27.	FAILURE TO COMPLY WITH LAWS	25
SECTION 28.	PENALTY CLAUSES	26
SECTION 29.	DEFAULT	28
SECTION 30.	ATTORNEYS FEES	28
SECTION 31.	TERMINATION FOR CONVENIENCE	28
SECTION 32.	REMEDIES CUMMULATIVE	30
SECTION 33.	COVENANT AGAINST CONTIGENT FEES	31
SECTION 34.	NOTICE	31
SECTION 35.	INTEREST OF OTHER PARTIES	32
SECTION 36.	ASSIGNMENT	32

SECTION 37.	TIME	32
SECTION 38.	AMENDMENT AND WAIVER	32
SECTION 39.	DESCRIPTIVE HEADINGS	33
SECTION 40.	RELATIONSHIP OF PARTIES	33
SECTION 41.	NUMBER AND GENDER	33
SECTION 42.	SUCCESSORS IN INTEREST	33
SECTION 43.	PARTIAL INVALIDITY	33
SECTION 44.	EQUAL OPPORTUNITY CLAUSE	34
SECTION 45.	PROHIBITION AGAINST GRATUITIES, KICKBACKS, AND FAVORS TO THE	
TERRIT	TORY	34
SECTION 46.	RESTRICTION AGAINST CONTRACTOR EMPLOYING CONVICTED SEX	
OFFEN	DERS FROM WORKING AT GOVERNMENT OF GUAM VENUES	34
SECTION 47.	CONTRACT BINDING EFFECT	35
SCHEDULE A:	PRODUCT QUALITY SPECIFICATION	42

CONTRACT

(CONTRACTOR)

GUAM POWER AUTHORITY

2020

IFB No. GPA- -20

SUPPLY OF DIESEL FUEL OIL NO.2 TENJO VISTA POWER PLANT

FORMAL CONTRACT

This Agreement and Formal Contract ("Contract"), is made and entered into on the day of
, 2020 by and between:
, hereinafter
referred to as CONTRACTOR, duly organized, licensed, registered and qualified to do business in
Guam with its principal address at
<i>;</i>
- And -
GUAM POWER AUTHORITY , hereinafter referred to as the "Authority" or "GPA", a Public
Corporation with its office located at the Gloria Nelson Public Service Complex, Fadian, Mangilao
Guam;
RECITALS
WHEREAS, GPA desires to maintain uninterrupted supply of Diesel Fuel Oil No.2 to the TENJO VISTA
Power Plant; and

Page 5 of 42

WHEREAS, GPA seeks to procure a new Diesel Fuel Oil No.2 Supply Contractor; and

WHEREAS, the Consolidated Commission on Utilities has determined that the (CONTRACTOR) is a preferred option for **GPA** to supply the Diesel Fuel Oil No.2 requirements for the Authority;

WHEREAS, the Guam Public Utilities Commission has ordered **GPA** to proceed with the procurement of a CONTRACTOR for the Supply of Diesel Fuel Oil No.2 to the **TENJO VISTA** Power Plant;

WHEREAS, **GPA** has issued an Invitation For a Multi-Step Bid under IFB GPA- -20 for the Supply of Diesel Fuel Oil No.2 for the **TENJO VISTA** Power Plant; and

WHEREAS, CONTRACTOR submitted a bid in response to the Invitation for Bid for the Supply of Diesel Fuel Oil No.2;

WHEREAS, **GPA**, upon evaluation of the submitted bid proposals, determined that **CONTRACTOR** is the lowest responsive and responsible bidder; and

WHEREAS, the Guam Consolidated Commission on Utilities (CCU) and the Guam Public Utilities Commission (PUC) has determined that the **CONTRACTOR** is the preferred option for **GPA** to supply the Fuel oil requirements for the Authority.

NOW, THEREFORE, in consideration of the above premises and the mutual promises set forth herein and the terms and conditions hereinafter set forth and for other good and valuable consideration, receipt of which is hereby acknowledged; **CONTRACTOR** and **GPA** hereby agree as follows:

SECTION 1. DEFINITIONS

"Fuel oil" means a liquid hydrocarbon product satisfying the specifications in

Schedule A

"\$" shall refer to currency in U.S. dollars.

"ASTM" shall mean the American Society for Testing and Materials.

"API" shall mean the American Petroleum Institute.

"Gallon" shall mean a U.S. standard gallon of 231 cubic inches at sixty degrees

Fahrenheit.

"Barrel" shall mean a volume equivalent to 42 U.S. gallons.

"Contract" shall mean the Diesel Fuel Oil No.2 Supply Contract executed as a result of this

IFB.

"Contract Agreement (Agreement)" shall mean the written agreement between GPA and CONTRACTOR covering the Supply of Diesel Fuel Oil No.2 any other Contract Documents either attached to the Agreement or made a part thereof by reference therein.

"Contract Documents" shall mean the Contract Agreement, Bonds (where required), these

General Conditions, any Supplementary Conditions, the Specifications, and any
other documents specifically identified in the Contract Agreement, together
with all Modifications issued after execution of the Contract Agreement.

"Contracting Officer" shall mean the General Manager of the Guam Power Authority and shall include his authorized representatives.

"CONTRACTOR" shall mean the party or parties who or which shall have duly entered into a contract with the Guam Power Authority to perform the work herein contemplated or his or their authorized assignee.

"Day"

shall mean a calendar day of twenty-four (24) hours measured from midnight to the next midnight.

"Delivery Time" shall mean the total number of days or the dates stated in the Agreement for furnishing the product.

"General Manager" shall mean the General Manager is the Chief Executive Officer of the Guam Power Authority. The office and title of General Manager shall apply to any person acting in a regular or in an acting capacity as the Chief Executive Officer of the Guam Power Authority.

"Notice"

shall mean and include all written notice demands, instructions, claims, approvals and disapprovals required to obtain compliance with contract requirements. Any written notice by either party to the contract shall be sufficiently given if delivered to or at the last known business address of the person, firm, or corporation constituting the other party to the contract, or to his, their, or its duly authorized agent, representative, or officers, or when enclosed in a postage prepaid envelope addressed to such last known business address and deposited in a United States mail box. The CONTRACTOR must provide and maintain a post office address within Guam and file the same with the Contracting Officer.

"Procurement Officer" shall mean the General Manager of the Guam Power Authority or the General Manager's designee.

"PURCHASER" shall mean the Guam Power Authority with whom CONTRACTOR has entered into the Contract Agreement.

"Seller" shall mean the CONTRACTOR.

"Territory" shall mean the Territory of Guam.

"OPA'90" shall mean the Oil Pollution Act of 1990 by the U.S. Congress.

"Platt's Asia-Pacific/ Arab Gulf Marketscan" shall mean the reference source document for the fuel Contract pricing.

"Receiving facility" shall mean the TENJO VISTA Power Plant.

SECTION 2. FUEL OIL TO BE SUPPLIED

CONTRACTOR agrees to furnish and **GPA** agrees to accept and pay for all of **GPA**'s diesel fuel oil requirements for the **TENJO VISTA** Power Plant for the term of the Contract. The estimated annual consumption is approximately 2,000,000 to 3,000,000 gallons.

Fuel Oil to be supplied to **GPA** shall conform to the product quality requirements specified in **Schedule A** and shall come from reputable sources not sanctioned by the United States government.

Fuel Oil must be delivered from the **CONTRACTOR's** Guam storage facility to the GPA plant site covered in this Contract. The **CONTRACTOR** shall be available to deliver the Fuel Oil to the point of delivery as designated by **GPA** within twelve (12) hours of receiving a request. **CONTRACTOR** must be available to receive and accept delivery requests daily, including weekends and holidays.

The **CONTRACTOR** shall provide transfer pumps and/or whatever else may be necessary to deliver Fuel Oil to **GPA** plant storage tanks to the height of 45 feet. Fuel Oil deliveries shall be on an "on call" basis. **CONTRACTOR** must closely coordinate with the plants and shall exercise its best efforts to deliver Fuel Oil to **GPA** to meet operational requirements regardless of the estimates provided by **GPA**.

CONTRACTOR must also be able to provide sufficient fleet to deliver the quantities as required by GPA.

SECTION 3. CONTRACT TERM

The Contract Term shall be for THREE (3) years and shall commence on or about June 01, 2020. GPA has the option to extend the contract for TWO (2) years renewable annually with mutual consent of parties.

SECTION 4. CONTRACT PRICE

The CONTRACT PRICE in U.S. dollars per Gallon (\$/gal) for all Fuel Oil delivered to GPA shall be

Page 9 of 42

CCU Regular Meeting January 28, 2020 - GPA

inclusive of all costs and liabilities required to fulfill the contract.

The CONTRACT PRICE is the sum of the REFERENCE PRICE plus the FIXED SERVICE FEE.

The CONTRACT PRICE shall increase or decrease on a cent-for-cent basis with the REFERENCE PRICE.

The **REFERENCE PRICE** for the Fuel Oil supplied and delivered by CONTRACTOR from the **CONTRACTOR**'s Guam storage facility into the GPA's designated plant site location shall be the mean average of the previous month's daily Mid-of-Platts (MOPS) price postings. MOPS is the average of high and low price assessments reported in the Platt's Asia-Pacific/Arab Gulf Marketscan FOB

Singapore Price Assessment for Gasoil 10 ppm.

The **FIXED SERVICE FEE** for all Fuel Oil supplied and delivered by **CONTRACTOR** to the **TENJO VISTA**

Power Plant hereto shall be as follows:

		THREE (3) YEAR	TWO (2) YEAR			
CONTRACT		BASE PERIOD	EXTENSION OPTION			
CONTRACT FIXED SERVICE FEE	1 st year	2 nd year	3 rd year	1st yr Extn	2 nd yr Extn	
FIXED SERVICE FEE	\$/gal	\$/gal	\$/gal	\$/gal	\$/gal	
	(in 3 decimals)	(in 3 decimals)	(in 3 decimals)	(in 3 decimals)	(in 3 decimals)	
SITE LOCATION:						
TENJO VISTA						
POWER PLANT						

SECTION 5. INVOICE PRICE DETERMINATION

Sample Delivery Month: January 2020

(1) Sample Calculation of REFERENCE PRICE:

REFERENCE PRICE= Average of Previous Month's Daily MOPS

Previous Month: December 2019

Average of the Daily MOPS for December 2019: \$79.206 per Barrel

Average Price: \$1.886 per Gallon (rounded to three decimal places)

REFERENCE PRICE for January 2020: \$1.886 per Gallon

(2) Sample FIXED SERVICE FEE:

PAGE 10 OF 42

FIXED SERVICE FEE= \$0.200 per Gallon (sample price)

(3) CONTRACT PRICE

CONTRACT PRICE = Reference Price + Fixed Service Fee

CONTRACT PRICE = (\$1.886 + \$0.200) per gallon

CONTRACT PRICE = \$2.086 per gallon

This is the **CONTRACT PRICE** for fuel supplied and delivered by **CONTRACTOR** to GPA for the sample month.

For invoice calculation purposes, quantity shall be reported in barrels and gallons at standard sixty degrees Fahrenheit (60°F) as declared in the Bill of Lading.

SECTION 6. TITLE, CUSTODY AND RISK OF LOSS

Title and custody to the Fuel Oil supplied by **CONTRACTOR** and delivered to the **GPA** plants thereof shall pass from the **CONTRACTOR** to **GPA** when:

a. The Fuel Oil has passed the GPA pipeline flange at the GPA plant storage tanks connecting the **CONTRACTOR**'s hose if delivered by tanker truck.

b. The Fuel Oil has passed the **GPA** meter flange or pipeline flange at the **GPA** plant storage tanks connecting the **CONTRACTOR**'s pipeline flange if delivered by pipeline.

All risk of loss, cost and liabilities prior to the time of passage of title of the fuel oil shall be on the **CONTRACTOR**.

SECTION 7. TERMS OF PAYMENT

Invoices for Fuel Oil delivered pursuant to quantity (Fuel Oil receipts) and quality prescribed under the terms of this contract shall be submitted no more frequently than weekly, based on the number of Gallons of Fuel Oil delivered to **GPA** during the preceding period. The invoices must be supported by Fuel Oil receipts or receiving tickets including a receipt acknowledgement from a **GPA** representative. The payment terms are 30 days (net) beginning on the date the invoice is received by the **GPA** accounts payable section. All payments shall be based on the delivered quantity,

PAGE 11 OF 42

corrected to volume (net) at 60 °F.

SECTION 8. PAYMENT OF TAXES AND OTHER GOVERNMENT CHARGES

All fuels under the terms of this Contract are exempt from the Government of Guam Liquid Fuel Tax and the Government of Guam Gross Receipts Tax as provided by 12 G.C.A., Section 8115.

In the event that any cargoes shall be liable to the payment of Import Duty, such Import Duty shall be to the CONTRACTOR's account.

CONTRACTOR shall be responsible for filing appropriate tax returns or other filings and requesting rebates, credits, drawbacks or exemptions.

CONTRACTOR shall be solely responsible for filings and payment of income tax or taxes measured on net income.

CONTRACTOR shall be solely responsible for filings and payment of income tax or taxes measured on net income.

SECTION 9. WARRANTY AND CLAIMS

CONTRACTOR warrants that it has the facilities and resources sufficient to meet CONTRACTOR's obligations under this Contract. Cost for the use of such resources shall be borne by the CONTRACTOR.

CONTRACTOR agrees, represents and warrants as follows:

a. Ability to Supply.

CONTRACTOR warrants that the fuel oil shall meet the specification prescribed herein under Schedule A, and other pertinent sections. If the fuel oil fails to meet the specifications herein, CONTRACTOR shall be liable for any direct damages resulting therefrom.

b. Ability to Deliver to the GPA Plants

CONTRACTOR shall own, lease, sub-lease, or have the right to use tanker trucks, storage tanks, loading racks and gantries and other facilities sufficient to meet CONTRACTOR's obligations for delivering the fuel oil to the GPA plants under this Contract.

PAGE 12 OF 42

CONTRACTOR shall be solely responsible for any damages caused by the CONTRACTOR or its agents during the process of oil shipment and delivery.

Claims against the CONTRACTOR for direct costs incurred on account of their non-performance or negligent actions shall be given in writing together with all supporting documents, invoices and correspondence by GPA within thirty days (30) from date of delivery of fuel oil as specified in Section 4.

SECTION 10. PRODUCT AND QUALITY

The fuel oil delivered hereunder shall have the physical and chemical characteristics as described in **Schedule A**.

The Authority reserves the right to require the supplier to add and to conduct additional tests as may be required.

SECTION 11. QUANTITY AND QUALITY ASSURANCE

a. Delivery by Tanker Truck.

CONTRACTOR, at its sole expense, shall utilize its terminal truck loading rack and metering system to determine the quantity of Diesel Fuel Oil No.2 delivered by tanker truck to GPA. Quantity of product delivered by CONTRACTOR at CONTRACTOR's nominated tanker truck(s) to the GPA plants shall be determined at the time of each delivery by CONTRACTOR, converted in each instance to volume at 60 degrees Fahrenheit by the automated rack control system and shall be the basis for the Bill of Lading (BOL).

Contractor at it sole expense, shall provide a pump and unload the product from the tanker truck into the GPA fuel receiving facility.

CONTRACTOR shall have such meters calibrated no less than annually and shall furnish GPA a copy of the certificate of newly calibrated meter(s) within 10 days after the calibration date.

PAGE 13 OF 42

In the event of a dispute over the accuracy of the CONTRACTOR's meters, an independent third party mutually agreeable to both parties will be brought in to perform a recalibration. In the event of a miscalibration, the costs shall be borne by the CONTRACTOR. Any loss incurred by GPA as a result of miscalibration of meters shall be negotiated and returned to the AUTHORITY.

CONTRACTOR is required to install security seals on valves and compartments of the delivery tanker trucks after Fuel Oil loading is completed. Seals shall remain intact upon inspection by the GPA receiving facility. Seal numbers shall be recorded in the delivery receipt and initialed by an authorized terminal representative. GPA reserves the right to reject deliveries with tampered or missing seals.

b. Delivery By Pipeline Transfer

Quantity of product delivered by the **CONTRACTOR** by pipeline transfer to **GPA** shall be determined utilizing the meter installed at the pipeline into the **GPA** plant storage tank.

- i. In the event that a meter is not installed or is defective, quantity of the product delivered by the **CONTRACTOR** shall be determined by the **CONTRACTOR** meter. **CONTRACTOR** shall have such meters calibrated no less than annually and shall furnish **GPA** a copy of the certificate of newly calibrated meter(s) within 10 days after the calibration date. In the event of a dispute over the accuracy of the meter, an independent third party mutually agreeable to both parties will be brought in to perform a recalibration. In the event of a miscalibration, the costs shall be borne by the **CONTRACTOR**. Any loss incurred by **GPA** as a result of miscalibration of meters shall be negotiated and returned to **GPA**.
- ii. In the event that the CONTRACTOR meter is defective or is not installed, quantity of the product delivered by the CONTRACTOR shall be determined by an Independent Third Party Inspector by gauging the receiving tanks before and after delivery. Cost shall be borne by the CONTRACTOR.

Quantity shall be corrected to the volume at sixty degrees Fahrenheit. Conversion shall be made in accordance with the ASTM-IP Petroleum Measurement Tables (IP-200), Table 6B (latest edition).

PAGE 14 OF 42

Appropriate Certificate of Quality (COQ) reports shall also accompany each delivery and must be presented to the **GPA** receiving facility. Quality must conform with the requirements specified in **Schedule A** as a condition for acceptance of delivery.

In the event of a dispute over the quality of Fuel Oil received by **GPA**, an inspection of Fuel Oil will be conducted by an appointed third party inspector mutually acceptable to **GPA** and the **CONTRACTOR**.

CONTRACTOR shall provide a comprehensive summary of the Fuel Oil delivery reports. **CONTRACTOR** shall tailor its reports to **GPA's** needs. **CONTRACTOR** shall submit copy(ies) of all Certificates of Quality (COQ) for the delivery month. Reports shall be submitted to the **GPA** weekly and monthly, within five (5) working days after each report month. **CONTRACTOR** shall also submit other reports and/or documentations that is relevant to the contract as may be required by the Authority.

SECTION 12. QUANTITY DETERMNATION

GPA reserves the right to require the intervention of a third party independent inspector for quantity determination. Such inspector shall be mutually acceptable to **GPA** and the **CONTRACTOR**. Cost shall be borne by the **CONTRACTOR**. All quantities shall be corrected to volume at sixty degrees Fahrenheit (60 °F) in accordance with the ASTM-IP Petroleum Measurement Table, Table 6B, the latest edition published shall be applicable.

Quantity certification prepared by independent inspector shall be final and binding upon both parties. Inspection report shall be submitted by **CONTRACTOR** to **GPA** no later than two (2) calendar days after completion of inspection and shall provide **GPA** unrestricted access to records or reports as may be required.

In the event of the variances between the B/L quantity and the discharge port (shore tanks) receipts, The AUTHORITY shall pay (absorb) a quantity shortfall up to ONE-FOURTH PERCENT (0.25 %) of the barrel established quantity; shortages beyond the 0.25% shall be covered by the CONTRACTOR.

SECTION 13. SECURITY OF SUPPLY

CONTRACTOR reserves the right to supply fuel oil meeting **GPA** quality requirements specified in Schedule A and may come from any sources not sanctioned by the United States government. In the

Page 15 of 42

event that supplies are taken from such other places, then the price to Guam will remain the same as established in <u>Section 4</u> above.

CONTRACTOR is required to maintain a minimum of thirty (30) days inventory at the **CONTRACTOR**'s storage facility.

For security of supply in the event of unexpected, unplanned or forced baseload outages, severe typhoon or other calamities. **CONTRACTOR** shall prioritize delivery to the **GPA** plants and guarantee uninterrupted supply and delivery of Fuel Oil during the recovery period. **CONTRACTOR** must also be able to provide sufficient fleet to deliver the quantities as may be required by **GPA**.

CONTRACTOR must submit weekly and monthly fuel inventory and delivery report to GPA.

GPA reserves the right to audit the **CONTRACTOR** for safety fuel inventory stock compliance. Such audit shall be in accordance with generally accepted accounting practices.

SECTION 14. GOVERNMENT LAWS AND REGULATIONS

(a) If at any time during the term of the Contract the Government of the United States or the Territory of Guam enacts laws or issues regulations which would prevent GPA from burning the type of fuel oil to be supplied hereunder, GPA shall use its best efforts to obtain an exemption. In the event GPA cannot obtain an exemption from such laws and regulations, CONTRACTOR shall use his best efforts to furnish GPA substitute fuel oil which complies with such governmental laws and regulations at the same price set out herein, or if unreasonable, at a price to be renegotiated by the parties. If the substitute fuel oil causes an increase or decrease in CONTRACTOR 's cost of performance of the Contract, an equitable adjustment shall be made and the Contract modified in writing accordingly. Any claim of CONTRACTOR for adjustment under this section must be asserted in writing within thirty (30) days from date of receipt by CONTRACTOR of the notification of substitute fuel oil in compliance with Government laws, rules and regulations. Failure to agree to any adjustment shall be a dispute concerning a question of fact within the meaning of the clause of this Contract entitled "Governing Law and Disputes" (Section 21). However, nothing in this clause shall excuse the CONTRACTOR from proceeding with the Contract fuel oil specifications as changed in order to comply with Government laws, rules and regulations. Only in the event that the parties

PAGE 16 OF 42

cannot mutually agree upon the price at which **CONTRACTOR** is to furnish such substitute fuel oil, and **CONTRACTOR** refuses to provide such substitute fuel oil at the Contract price set out herein shall **GPA** then have the option of purchasing from other sources fuel oil at a lower price than that offered by **CONTRACTOR** in such negotiations which complies with such laws and regulations, but in any event, the **CONTRACTOR** shall have no recourse, other than those specified herein.

(b) **CONTRACTOR** shall at all times comply with all applicable laws and regulations of the Territory of Guam and the Federal Government and their respective agencies.

SECTION 15. PERMITS AND RESPONSIBILITIES

The **CONTRACTOR** shall, without additional expense to **GPA**, be responsible for obtaining any necessary licenses and permits, and for complying with any applicable Federal and Territorial laws, codes and regulations necessary for performance of the Contract by **CONTRACTOR**.

SECTION 16. FORCE MAJEURE

No failure or omission by either party to carry out or to observe any of the terms, provisions or conditions of the Contract shall, except in relation to obligations to make payments under the Contract, give rise to any claim by one party against the party in question or be deemed to be a breach of the Contract if such failure or omission arises from any cause reasonably beyond the control of the party, including but without prejudice to the generality of the foregoing:

- (a) <u>War, etc.</u> War, hostilities, acts of public enemy or belligerents, sabotage, blockade, revolution, insurrection, riot or disorder;
- (b) Restraints. Arrest or restraint of princes, rulers or peoples;
- (c) Confiscation. Expropriation, requisition, confiscation or nationalization;
- (d) <u>Rationing</u>. Embargoes, export or import restrictions or rationing or allocation, whether imposed by law, decree or regulation or by voluntary cooperation of industry at the insistence or request of any governmental authority or person purporting to act therefore;

PAGE 17 OF 42

- (e) <u>Regulations</u>. Interference by restriction or onerous regulations imposed by civil or military authorities, whether legal or de facto and whether purporting to act under some constitution, decree, law or otherwise;
- (f) Acts of God. Acts of God, fire, frost or ice, earthquake, storm, lightning, tide, tidal wave, or peril of the sea, accident of navigation or breakdown or injury of vessels;
- (g) <u>Loss for Tankers</u>. Loss of tanker tonnage due to sinking by belligerents or to governmental taking whether or not by formal requisition;
- (h) Accidents. Accidents to or adjuncts of shipping navigation;
- (i) <u>Strikes</u>. Epidemics, quarantine, strikes or combination of workmen, lockouts, or other labor disturbances;
- (j) <u>Explosions</u>. Explosion, accidents by fire or otherwise to wells, pipes, storage facilities, refineries, installations, machinery;
- (k) <u>Taking by Government</u>. Unavailability of fuel because of the election of the government of the country of its origin to take royalty product in kind;
- (I) Other Events. Any event, matter or thing wherever occurring and whether or not of the same class or kind as those set forth, which shall not be reasonably within the control and without the fault or negligence of the party affected thereby.

No failure or omissions to carry out or to observe any of the terms, provisions or conditions of the Contract shall give rise to any claim by one party against the other, or be deemed to be a breach of the Contract from the time of and to the extent occasioned by the Force Majeure, not from the date of notice of the Force Majeure is received.

SECTION 17. NOTICE TO OTHER PARTY

Either party whose obligations may be affected by any of the forces or causes set out in <u>Section 16</u>, supra, shall promptly notify the other party in writing, giving full particulars thereof as soon as possible after the occurrence of such force or cause. Such party shall exercise due diligence

to remove such cause with all reasonable dispatch and to resume performance at the earliest practicable time.

SECTION 18. PAYMENT REQUIRED

Notwithstanding the provisions of <u>Section 16</u>, supra, **GPA** shall not be relieved of any obligation to make payments for any fuel delivered to Guam dock/**GPA** tanks hereunder; however, during the force majeure condition the obligation shall be suspended, except for fuel oil deliveries made prior to the force majeure condition.

SECTION 19. PRORATION OR EQUITABLE ALLOATION

If any of the events enumerated in <u>Section 16</u>, supra, have occurred, **CONTRACTOR** shall prorate or otherwise allocate in a fair and equitable manner among its customers, including **GPA**, the supplies of fuel oil **CONTRACTOR** has available for delivery at the time of the occurrence or for the duration of such event taking into account **GPA**'s unique situation as Guam's total dependence on fuel oil. **CONTRACTOR** shall also seek an alternative source of fuel oil to fulfill its contractual obligations.

SECTION 20. RESUMPTION OF PERFORMANCE

If **CONTRACTOR** is prevented from delivering or **GPA** is prevented from receiving all or any fuel to be sold under the Contract for the reasons which fall within the provisions of <u>Section 16</u>, supra, then the party so prevented shall, as to the remainder of the fuel not affected thereby, promptly resume performance of the Contract. No curtailment or suspension of deliveries or payment under the causes listed in <u>Section 16</u>, supra, shall operate to extend the term of or terminate the Contract unless the occurrence of force majeure will materially impair, for an indefinite period of time, the parties' ability to perform the Contract.

SECTION 21. GOVERNING LAW AND DISPUTES

This CONTRACT shall in all respects be governed by the Laws of Guam. The provisions of the United Nations Convention on Contracts for the International Sale of Goods are expressly excluded.

Page 19 of 42

This CONTRACT shall not be construed to confer any benefit on any person not being a party to this Contract not shall it provide any rights to such person to enforce any of its provisions. The provisions of the English Contracts (Rights of Third Parties) Act 1999 are expressly excluded.

In the event of any controversies, dispute or difference of any nature (a "Dispute") between the parties arising from or in connection with this Contract, either party may give notice to the other in writing of the existence of such dispute specifying its nature and the points at issue. If the dispute shall not have been amicably resolved within thirty (30) days from the date of the said notice, then the same shall be exclusively and definitely resolved through final and binding arbitration in Guam, by the AMERICAN ARBITRATION ASSOCIATION ('AAA'), in accordance with the rules of arbitration of such institution in effect as of the date the existence of the controversy is notified by one of the parties. The arbitration shall be conducted by three arbitrators, unless all parties to the dispute agree to a sole arbitrator within thirty (30) days after the filing of the arbitration. Each party to the dispute shall appoint one arbitrator within thirty (30) days of the filing of the arbitration, and the two arbitrators so appointed shall select the presiding arbitrator within thirty (30) days after the latter of the two arbitrators have been appointed by the parties to the dispute. If a party to the dispute fails to appoint its party-appointed arbitrators or if the two party-appointed arbitrators cannot reach an agreement on the presiding arbitrator within the applicable time period, then LCIA shall appoint the remainder of the three arbitrators. The arbitration proceedings shall be conducted in English and the arbitrator(s) shall be fluent in the English language. The award of the arbitral tribunal shall be final and binding. Judgment on the award of the arbitral tribunal may be entered and enforced in any court having jurisdiction thereof. The cost of the arbitration proceedings, including attorneys' fees, shall be borne in the manner determined by the arbitral tribunal. Any right to appeal or challenge any arbitral decision or award is hereby waived. The parties may seek a preliminary injunction or other preliminary judicial relief, if in its judgment such action is necessary to avoid irreparable damage. It is expressly agreed that indirect, special, punitive and consequential damages shall not be awarded.

SECTION 22. CONTRACTOR'S INSURANCE

CONTRACTOR shall not commence work under this Contract until he has obtained all insurance required under this section and such insurance has been approved by **GPA**, nor shall the

CCU Regular Meeting January 28, 2020 - GPA

CONTRACTOR allow any Subcontractor to commence work on his subcontract until all similar

insurance required of the Subcontractor has been so obtained and approved.

The **CONTRACTOR** shall provide a copy of their Insurance Policy to **GPA** within the period prescribed

by GPA. All updates or revisions after contract commencement shall also be forwarded to GPA.

Failure on the part of the CONTRACTOR to provide the required documents and/or to enter into a

contract with GPA shall be sufficient grounds for the annulment of the award. GPA may determine

the bidder to be non-responsive to the bid, and may proceed with sending a Notice of Intent to

Award to the next most qualified BIDDER.

A. WORKMEN'S STATUTORY COMPENSATION INSURANCE AND EMPLOYER'S LIABILITY

INSURANCE: The CONTRACTOR shall take out and maintain during the life of this Contract the

applicable statutory Workmen's Compensation Insurance with an insurance company authorized

to write such insurance and in the applicable State or Territory including the Territory of Guam

covering all his employees, and in the case of any work sublet, the **CONTRACTOR** shall require the

Subcontractor similarly to provide statutory Workmen's Compensation Insurance for the latter's

employees. The **CONTRACTOR** shall secure and maintain, during the life of this Contract,

Employer's Liability Insurance with a limit of \$1,000,000 with an insurance company authorized to

write such insurance in all states or territories including the Territory of Guam where the Contractor

will have employees located in the performance of this Contract. **CONTRACTOR** shall provide a

Waiver of Subrogation in favor of **GPA** via endorsement to the Workers Compensation policy. This

coverage shall be on a primary and non-contributory basis.

B. COMMERCIAL GENERAL LIABILTY:

1. The CONTRACTOR shall maintain, during the life of this Contract, such Commercial General

Liability as shall protect him against claims for damages resulting from (a) bodily injury, including

wrongful death, and (b) property damage, which may arise from operations under this Contract

whether such operations be by himself or by any Subcontractor or anyone directly or indirectly

employed by either of them. The minimum acceptable limits of liability to be provided Liability

Insurance shall be as follows:

Bodily Injury Limits: \$ 1,000,000 Each Person

Property Damage Limits:

\$ 1,000,000 Each Occurrence

PAGE 21 OF 42

403

\$ 2,000,000 Aggregate

2. The Commercial General Liability required by the preceding Subparagraph 1 shall include the

following extensions of coverage:

i.The property damage coverage shall include a Broad Form Property Damage Endorsement.

ii. Contractual Liability coverage shall be included.

iii.Protective Liability coverage shall be included to protect the **CONTRACTOR** against claims

arising out of operations performed by his Subcontractors.

iv. Products Liability and/or Completed Operations coverage shall be included.

v.**GPA** shall be an additional insured on the Commercial General Liability policy.

vi. This coverage shall be on a primary and non-contributory basis.

vii. **CONTRACTOR** shall grant Waiver of Subrogation in favor of **GPA**.

C. AUTOMOBILE LIABILITY INSURANCE:

The **CONTRACTOR** shall take out and maintain during the life of the Contract, such Automobile Liability insurance as shall protect him against claims for damages resulting from (a) bodily injury, including wrongful death, and (b) property damage, which may arise from the operations of any owned, hired or non-owned automobiles used by or for him in any capacity in connection with the carrying out of this Contract. **GPA** shall be an additional insured on Auto Liability policy. **CONTRACTOR** will grant Waiver of Subrogation in favor of **GPA**. The minimum acceptable limits

of liability to be provided by such Automobile Liability Insurance shall be as follows:

Bodily Injury Limits: \$ 1,000,000 Each Person

\$ 1,000,000 Each Occurrence

Property Damage Limits: \$ 1,000,000 Each occurrence

This coverage shall be on a primary and non-contributory basis.

D. POLLUTION LIABILITY INSURANCE:

The **CONTRACTOR** shall take out and maintain during the life of the Contract, Pollution Liability Insurance with minimum limits of \$5,000,000 that provides coverage for third party bodily injury, third party property damage, and clean-up cost whether ordered by a government entity or not ordered by a government entity. Grant waiver of subrogation in favor of **GPA**. **GPA** is to be an additional insured.

PAGE 22 OF 42

This coverage shall be on a primary and non-contributory basis.

E. EXCESS LIABILITY

Excess Liability with limits of \$5,000,000 over the General Liability, Auto Liability, and workers compensation policies. **GPA** shall be named as an additional insured. **CONTRACTOR** shall grant Waiver of Subrogation in favor of **GPA**. This coverage shall be on a primary and non-contributory basis.

Cancellation Clause:

All policies above shall contain the following Cancellation clause:

The insurance company shall notify in writing the Guam Power Authority (insured) a minimum of 60 days prior to any material changes or cancellation of coverage.

F. CERTIFICATE OF INSURANCE:

The **CONTRACTOR** shall furnish **GPA** with two (2) copies of a Certificate of Insurance evidencing policies required in Paragraphs A, B, C, D, and E above. Such certificates shall specifically indicate that the Commercial General Liability Insurance includes all extensions of coverage required in Paragraph B., Subparagraph 2. above. Such certificate shall specifically state that the insurance company or companies issuing such insurance policies shall give **GPA** at least sixty (60) days written notice in the event of cancellation of or material change in any of the policies. If coverage on said certificate(s) is shown to expire prior to completion of all terms of this Contract, the **CONTRACTOR** shall furnish a Certificates of Insurance evidencing renewal of such coverage to **GPA**. The Certificates of Insurance shall clearly show this Contract number.

The **CONTRACTOR** shall provide a copy of their Insurance Policy to **GPA** as part of the bid requirements. All updates or revisions after contract commencement shall also be forwarded to **GPA**.

G. SUBCONTRACTOR'S INSURANCE:

The **CONTRACTOR** shall require each of his Subcontractors to take out and maintain during the life of his Subcontract, the same insurance coverage required of the **CONTRACTOR** under Paragraphs A, B, C, D, and E above, including the extensions of coverage required under Paragraph B., Subparagraph 2, above. Each Subcontractor shall furnish to the **CONTRACTOR** two (2) copies of a Certificate of Insurance and such certificate shall contain the same information

required in Paragraph B. above. The **CONTRACTOR** shall furnish one (1) copy of the certificate to **GPA**.

H. INSURANCE COMPANY AND AGENT:

All insurance policies herein required of the **CONTRACTOR** shall be written by a company duly authorized to do business in the Territory of Guam and where supply under this Contract is being performed and be executed by some agent thereof duly licensed as an agent in said State or Territory.

SECTION 23. INDEMNITY

CONTRACTOR shall indemnify and hold **GPA** harmless from all damages to persons or property or to receiving facilities and delivery facilities, regardless of ownership, including the cost of enforcement of the indemnity, actually and proximately caused by **CONTRACTOR** or its agents in making deliveries hereunder. **CONTRACTOR** shall be responsible for cleaning up any oil spillage caused by it or its agent or **CONTRACTOR**s during the process of oil delivery. **CONTRACTOR** shall carry at all times appropriate levels of insurance as determined by **GPA** to cover any such damage. The **CONTRACTOR** shall ensure that any vessel owned or chartered by the Contractor for deliveries under this agreement shall meet the requirements of the U.S. Oil Pollution Act of 1990 (OPA 90).

SECTION 24. TRANSPORTATION

CONTRACTOR shall arrange for the transportation of the Fuel Oil to the **GPA** storage facilities. All risk of loss, cost and liabilities prior to the time of passage of title of the Fuel Oil shall be on the **CONTRACTOR**.

CONTRACTOR 's and **GPA**'s rights and duties under <u>Section 24</u> and <u>Section 25</u> do not supersede or control the provisions of <u>Section 16</u> Force Majeure.

SECTION 25. FAILURE TO SUPPLY

If the CONTRACTOR refuses or fails to perform any of the provisions of this Contract with such diligence as will ensure the timely delivery of fuel oil supply or commits any other substantial breach or non-performance of this Contract, CONTRACTOR must provide GPA at least five (5) days prior

PAGE 24 OF 42

notice of its inability to supply and/or deliver fuel to GPA. GPA reserves the right to procure fuel oil supply from another source immediately upon issuance of such notification or whenever it deems appropriate for a period to be determined solely by GPA. If the cost of fuel supply and/or delivery during such period shall exceed the Contract price as provided in Section 4, the CONTRACTOR shall reimburse GPA for the difference and other damages, which may be taken from the Performance Bond or applied as a deduction to payments due from current and future invoices.

If not cured within THIRTY (30) days of the date of notification, GPA may terminate the Contract in whole or such part of the Contract as to which there has been a delay or a failure to properly perform. In the event of termination in whole or in part, GPA reserves the right to procure fuel oil supply from another source.

SECTION 26. FAILUE TO PAY

Failure to pay an invoice and any late penalties, if any, within a period of THIRTY (30) days from the due date of such invoice, shall be a default and should such a default not be cured within THIRTY (30) days of default, **CONTRACTOR** may, at its option, do either of the following:

- (a) Terminate the Contract forthwith or forthwith suspend delivery under the contract until further notice, on notifying **GPA** orally or by notice in writing; or
- (b) Continue to supply fuel oil and bring suit in the Superior Court of Guam for amounts past due and as they become due.

SECTION 27. FAILURE TO COMPLY WITH LAWS

In the event the **CONTRACTOR** or any person or entity identified as principals in the offer submitted in connection with the bid shall be found by any court or administrative agency having jurisdiction over the subject matter of the violation, to have violated any law, rule or regulation in connection with **CONTRACTOR** 's performance of the obligations under the Contract in any manner whatsoever directly or indirectly which violation shall constitute a breach of the peace, or an act involving moral turpitude or otherwise constitute endangerment of the health, safety and welfare of the citizens of the Territory of Guam, **GPA** may at its sole discretion terminate this Contract upon THRITY (30) days written notice.

Page 25 of 42

SECTION 28. PENALTY CLAUSES

(a) Quality Outside Contractual Specifications

In the event that any fuel, according to the analysis results has one or more quality characteristics outside the contractual specifications set in Schedule A, then in addition to any other rights or remedies available to the GPA under this contract a penalty will be imposed according to the following:

- (1) If the bottom sediment and water exceeds the specification limit, then a price reduction shall be made for all water and non-petroleum sediment in excess of maximums specified in Schedule A multiplied by the Bill of Lading Quantity.
- (2) If the heating value is less than the specification limit, then there will be a price reduction calculated as the ratio of the Out-of-Specification heating value and the Guaranteed Heating Value specified in Schedule A, multiplied by the Bill of Lading Quantity. If any other quality parameter (besides the ones stated in) exceeds the specifications' limits, then a penalty will be agreed between GPA and CONTRACTOR.

It is expressly agreed that the present penalty clauses shall be imposed regardless of whether damages were or not suffered by the GPA due to the delay in delivering the fuel and fuel quality outside contractual specifications, and that the GPA reserves the right to claim cumulatively both the amount of the penalty clauses and indemnification for every direct damage suffered by him due to CONTRACTOR non-contractual actions or omissions.

If during the period of this contract the GPA is forced to purchase fuel oil in order to maintain the GPA's Power Stations on full commercial load as a result of failure on the part of the CONTRACTOR to supply and/or deliver fuel oil in accordance with the terms of this contract (save for events of Force Majeure) any additional cost borne by the GPA over and above the price provided for in this Contract, CONTRACTOR will be liable to refund GPA either by payment of the CONTRACTOR or by way of reduction from GPA debts to the CONTRACTOR or deduction from the CONTRACTOR's Good Performance Bond of the Contract, or partially from both.

GPA reserves the right to retain the amount of the penalty clauses from his debts to the

Page 26 of 42

CONTRACTOR or from the Good Performance Bond of the Contract, or partially from both.

(b) Quality Outside Contractual Specifications

In the event that any fuel, according to the analysis results has one or more quality characteristics outside the contractual specifications set in <u>Schedule A</u>, then in addition to any other rights or remedies available to the **GPA** under this contract a penalty will be imposed according to the following:

- (1) If the bottom sediment and water exceed the specification limit, then a price reduction shall be made for all water and non-petroleum sediment in excess of maximums specified in Schedule A multiplied by the Bill of Lading Quantity.
- (2) If the heating value is less than the specification limit, then there will be a price reduction calculated as the ratio of the Out-of- Specification heating value <u>and</u> the Guaranteed Heating Value specified in <u>Schedule A</u>, multiplied by the Bill of Lading Quantity.

If any other quality parameter (besides the ones stated in) exceeds the specifications' limits, then a penalty will be agreed between **GPA** and **CONTRACTOR**.

It is expressly agreed that the present penalty clauses shall be imposed regardless of whether damages were or not suffered by the GPA due to the delay in delivering the fuel and fuel quality outside contractual specifications, and that the GPA reserves the right to claim cumulatively both the amount of the penalty clauses and indemnification for every direct damage suffered by him due to CONTRACTOR non-contractual actions or omissions. If during the period of this contract the GPA is forced to purchase fuel oil in order to maintain the GPA's Power Stations on full commercial load as a result of failure on the part of the CONTRACTOR to supply and/or deliver fuel oil in accordance with the terms of this contract (save for events of Force Majeure) any additional cost borne by the GPA over and above the price provided for in this Contract, CONTRACTOR will be liable to refund GPA either by payment of the CONTRACTOR or by way of reduction from GPA debts to the CONTRACTOR or deduction from the CONTRACTOR's Good Performance Bond of the Contract, or partially from both.

GPA reserves the right to retain the amount of the penalty clauses from his debts to the **CONTRACTOR** or from the Good Performance Bond of the Contract, or partially from both.

PAGE 27 OF 42

SECTION 29. DEFAULT

If the PARTY refuses or fails to perform any of their obligations under this agreement, non-breaching PARTY shall notify the PARTY either by e-mail or in writing within thirty (30) days of the breach. If the PARTY does not remedy the breach within thirty (30) days after the date of notification, non-breaching PARTY may by giving notice to the other PARTY terminate the Agreement in whole or suspend taking of delivery under the Contract.

In the event of partial termination or suspension under this provision, **GPA** reserves the right to procure fuel supply from another source upon notification to CONTRACTOR either by e-mail or in writing. Fuel to be procured shall be at the prevailing market price at the time of partial termination or suspension.

The CONTRACTOR shall be liable for the difference between the contract price and the prevailing market price at the time of termination.

SECTION 30. ATTORNEYS FEES

Should a default by either party result in litigation, the successful party shall be entitled to recover its reasonable attorney's fees from the defaulting party.

SECTION 31. TERMINATION FOR CONVENIENCE

(a) **Termination**.

The delivery of fuel oil supply under this Contract may be terminated by **GPA** in accordance with this clause in whole, or from time to time in part.

Any such termination shall be effected by delivery to the **CONTRACTOR** of a written Notice of Termination specifying the extent to which supply of fuel oil under the Contract is terminated.

In the case of termination of this Contract, **GPA** shall reimburse the CONTRACTOR of all the expenses related to the period of the Performance Bond that were not used.

(b) **CONTRACTOR's Obligations.**

Page 28 of 42

The **CONTRACTOR** shall incur no further obligations in connection with the terminated fuel oil supply delivery and on the date set in the Notice of Termination the **CONTRACTOR** will stop delivery of fuel oil to the extent specified. The **CONTRACTOR** shall also terminate outstanding orders and Contracts, if any, as they relate to the terminated Contract for fuel oil supply. The **CONTRACTOR** shall settle the liabilities and claims arising out of the termination of orders and Contracts, if any, connected with the terminated fuel oil supply delivery. **GPA** may direct the **CONTRACTOR** to assign the Contractor's right, title and interest under the terminated orders or Contracts to **GPA**. The **CONTRACTOR** must still deliver fuel oil supply not terminated by the Notice of Termination and may incur obligations as are necessary to do so.

(c) Right to Supplies.

GPA may require the **CONTRACTOR** to transfer title of fuel oil cargo in transit to Guam at the time of receipt by Contractor of **GPA**'s Notice of Termination.

(d) Compensation.

- (1) The **CONTRACTOR** shall submit a termination claim specifying the amounts due because of the termination for convenience. If the **CONTRACTOR** fails to file a termination claim within ONE (1) year from effective date of termination, **GPA** may pay the **CONTRACTOR**, if at all, an amount set in accordance with subparagraph (3) of this paragraph.
- (2) GPA and the CONTRACTOR may agree to a settlement provided the CONTRACTOR has filed a termination claim supported by cost or pricing data to the extent required by Section 3-403 (Cost or Pricing Data) of the Guam Procurement Regulations and that the settlement does not exceed the total Contract price plus settlement costs reduced by payments previously made by GPA, the proceeds of any sales of supplies and manufacturing materials under the Guam Uniform Commercial Code, and the Contract price of the fuel supply not terminated.
- (3) Absent complete agreement under subparagraph (1) of this paragraph, **GPA** may pay the **CONTRACTOR** the following amounts, provided payments agreed to under subparagraph (2) shall not duplicate payments under this subparagraph:

Page 29 of 42

- (i) Fuel oil Contract prices for supplies or services accepted under the Contract by **GPA**;
- (ii) Costs incurred in preparing to perform and performing the terminated portion of the delivery of fuel oil plus a fair and reasonable profit on such portion of the delivery (such profit shall not include anticipatory profit or consequential damages) less amounts paid or to be paid for accepted fuel oil supplies or services; provided, however, that if it appears that the **CONTRACTOR** would have sustained a loss if the entire Contract would have been completed, no profit shall be allowed or included and the amount of compensation shall be reduced to reflect the anticipated rate of loss;
- (iii) Costs of settling and paying claims arising out of the termination of Contracts or orders pursuant to paragraph (2) of this clause. These costs must not include costs paid in accordance with subparagraph (3)(ii) of this paragraph;
- (iv) The reasonable settlement costs of the **CONTRACTOR** including accounting, legal, clerical, and other expenses reasonably necessary for the preparation of settlement claims and supporting data with respect to the terminated portion of the Contract for the termination and settlement of Contracts thereunder, together with reasonable storage, transportation, and other costs incurred in connection with the protection or disposition of property allocable to the terminated portion of this Contract. The total sum to be paid the **CONTRACTOR** under this subparagraph shall not exceed the total Contract price plus the reasonable settlement costs of the **CONTRACTOR** reduced by the amount of payments otherwise made, the proceeds of any sales of supplies and manufacturing materials under the Uniform Commercial Code.

SECTION 32. REMEDIES CUMMULATIVE

Each and all remedies available to a party in the event of the other party's failure to comply timely with any or all the terms and conditions of the Contract may be exercised independently or in combination (such rights being nonexclusive one with the other). The remedies set forth in the Contract are in addition to, and not in lieu of, all of the remedies available at law or in equity.

Page 30 of 42

SECTION 33. COVENANT AGAINST CONTIGENT FEES

The CONTRACTOR warrants no person or selling agency has been employed or retained to solicit or

secure the Contract upon agreement or understanding for a commission, percentage, brokerage, or

contingent fee, excepting bona fide employees or bona fide established commercial or selling agency

maintained by the **CONTRACTOR** for the purpose of securing business. For breach or violation of this

warranty, GPA shall have the right to annul the Contract without liability or, in its discretion, to

deduct from the Contract price or consideration, or otherwise recover, the full amount of such

commission, percentage, brokerage, or contingent fee.

SECTION 34. NOTICE

Except as otherwise expressly specified herein, any notice to be given hereunder by either party to

the other shall be deemed sufficiently given if in writing and enclosed in an envelope properly

stamped and addressed to the party at the address set forth in this section, and deposited in the

United States mail. Either party may change its address by giving FIFTEEN (15) days prior written

notice to the other party. Such address until further notice shall be:

GPA: General Manager

Guam Power Authority

Post Office Box 2977

Hagatna, Guam 96932-2977

TELEFAX: (671) 648-9225

CONTRACTOR:

PAGE 31 OF 42

SECTION 35. INTEREST OF OTHER PARTIES

CONTRACTOR warrants that no member of the governing body of **GPA**, and no other officer, employee, or agent of **GPA** who exercises any functions or responsibilities in connection with the work to which the Contract pertains, and no employee, agent or member of the Guam Legislature or other public official of the Government of Guam, has or shall have any personal economic or financial interest, direct or indirect, in the Contract.

SECTION 36. ASSIGNMENT

CONTRACTOR declares that the only persons or parties interested in the Contract as principals are named herein and that the Contract is made without participation by or benefit to any other person, firm or corporation, except as specified herein.

CONTRACTOR agrees that it will not assign to nor permit Contract participation in whole or in part by any other person, firm or corporation not specified as a principal without the prior written consent of **GPA**. If such assignment is permitted, **CONTRACTOR** will guarantee the performance of all terms and obligations of the Contract, and such assignment shall not alter **CONTRACTOR**'s obligations hereunder. No assignee of **CONTRACTOR** shall have the right to assign the Contract without **GPA**'s consent which may be given or refused at **GPA**'s absolute discretion.

SECTION 37. TIME

Time is of the essence in the Contract and in every part hereof.

SECTION 38. AMENDMENT AND WAIVER

Neither the Contract nor any provision hereof may be changed, waived, altered, amended, discharged or terminated orally, but only by an instrument in writing signed by the party against whom enforcement of the change, waiver, alteration, amendment, discharge or termination is sought. For purposes of this Contract, the signature of the Chairman or his designee, of the Consolidated Commission on Utilities is required to bind the **AUTHORITY**.

PAGE 32 OF 42

Failure by either party to object to any failure of performance by the other party of any provision of the Contract shall not constitute a waiver of, or estoppel against, the right of such party to require such performance by the other. Nor shall any such failure to object constitute a waiver or estoppel with respect to any succeeding failure of performance.

SECTION 39. DESCRIPTIVE HEADINGS

The descriptive headings of the several Sections and Subsections in this Invitation are inserted for convenience only and shall not be deemed to affect the meaning or construction of any provision hereof.

SECTION 40. RELATIONSHIP OF PARTIES

Nothing contained in the Contract shall be deemed or construed by the parties or by any third person to create the relationship of principal and agent or of partnership or of joint venture or of any association between **CONTRACTOR** and **GPA**, and no provisions contained in the Contract nor any acts of the parties shall be deemed to create any relationship between **GPA** and **CONTRACTOR**, other than the relationship of buyer and seller.

SECTION 41. NUMBER AND GENDER

In the Contract the masculine gender includes the feminine and neuter, the singular number includes the plural, and the word "person" includes corporation, partnership, firm or association wherever the context so requires.

SECTION 42. SUCCESSORS IN INTEREST

Each and all of the covenants, conditions, and restrictions in the Contract shall inure to the benefit of and shall be binding upon the permitted assignees and successors in interest of either party.

SECTION 43. PARTIAL INVALIDITY

Should any part of the Contract for any reason be declared to be invalid, such decision shall not affect the validity of any remaining portion thereof, which remaining portion shall remain in force

Page 33 of 42

and effect as if the Contract had been executed with the invalid portion thereof eliminated, and it is hereby declared the intention of the parties that they would have executed the remaining portion of the Contract without including any such part, parts, or portions which may, for any reason, be hereafter declared invalid.

SECTION 44. EQUAL OPPORTUNITY CLAUSE

During the performance of the Contract the **CONTRACTOR** agrees as follows:

(a) The **CONTRACTOR** will not discriminate against any employee or applicant for employment because of race, color, religion, sex, political opinion or affiliation, or national origin. The **CONTRACTOR** will take affirmative action to ensure that applicants are employed, and that employees are treated during employment, without regard to their race, color, religion, sex, political opinion or affiliation, or national origin. Such action shall include, but not be limited to, the following: employment, upgrading, demoting, or transfer; recruitment or recruitment advertising; layoff or termination; rates of pay or other forms of compensation; and selection for training, including apprenticeship. The **CONTRACTOR** agrees to post in conspicuous places, available to employees and applicants for employment, notices to be provided by the **GPA** setting forth the provisions of this equal opportunity clause.

(b) The **CONTRACTOR** will, in all solicitations or advertisements for employees placed by or on behalf of the **CONTRACTOR**, state that all qualified applicants will receive consideration for employment without regard to race, color, religion, sex, political opinion or affiliation, or national origin.

SECTION 45. PROHIBITION AGAINST GRATUITIES, KICKBACKS, AND FAVORS TO THE TERRITORY

GCA 5 §5630(c) prohibits the CONSULTANT against gratuities, kickbacks, and favors to the Territory.

SECTION 46. RESTRICTION AGAINST CONTRACTOR EMPLOYING CONVICTED SEX OFFENDERS FROM WORKING AT GOVERNMENT OF GUAM VENUES

GCA 5 §5253(b) restricts the CONTRACTOR against employing convicted sex offenders from working at Government of Guam venues. It states:

(b) All contracts for services to agencies listed herein shall include the following provisions: (1) warranties that no person providing services

PAGE 34 OF 42

on behalf of the CONTRACTOR has been convicted of a sex offense under the provisions of Chapter 25 of Title 9 GCA or an offense as defined in Article 2 of Chapter 28, Title 9 GCA, or an offense in another jurisdiction with, at a minimum, the same elements as such offenses, or who is listed on the Sex Offender Registry; and (2) that if any person providing services on behalf of the CONTRACTOR is convicted of a sex offense under the provisions of Chapter 25 of Title 9 GCA or an offense as defined in Article 2 of Chapter 28, Title 9 GCA or an offense in another jurisdiction with, at a minimum, the same elements as such offenses, or who is listed on the Sex Offender Registry, that such person will be immediately removed from working at said agency and that the administrator of said agency be informed of such within twenty-four (24) hours of such conviction.

SECTION 47. CONTRACT BINDING EFFECT

All EXHIBITS attached hereto are incorporated herein by reference in its entirety.

This Contract is binding upon the **CONTRACTOR** only if **CONTRACTOR** has been awarded the Contract in response to the **IFB-GPA-** -20. This Contract is subject to the approval of **GPA** and the Public Utilities Commission and it shall not be binding on part of **GPA** until such approval is made as evidenced by the signatories below.

John M. Benavente, P.E.	DATE
General Manager	

PAGE 35 OF 42

(Company Name and Seal)	
	DATE
APPROVED AS TO FORM:	
Graham Botha, General Counsel	DATE
GUAM POWER AUTHORITY	

PERFORMANCE AND PAYMENT BONDS

KNOW ALL MEN BY THESE PRESENTS that
(Name of CONTRACTOR)
herein after called the CONTRACTOR and
(Name of Surety)
a corporation duly organized under the laws of the State of
(hereafter referred to as: "Surety") authorized to transact business in Guam as Surety, are held and
firmly bound unto the Guam Power Authority, as obligee, for use and benefit of claimants as herein below defined, in the amount of
Dollars (US\$) for the payment whereof
the CONTRACTOR and Surety bind themselves, their heirs, executors, administrators, successors and
assigns, jointly and severally, firmly by these presents.
WHEREAS, the CONTRACTOR has by written agreement dated, 20, entered
into a Contract with the Guam Power Authority for the Supply of Diesel Fuel Oil No.2 in accordance
with the Specifications prepared by the Guam Power Authority, which Contract is by reference made
a part hereof, and is hereafter referred to as the Contract.

PAGE 37 OF 42

NOW, THEREFORE, THE CONDITION OF THIS OBLIGATION is such that, if the CONTRACTOR shall promptly and faithfully perform said Contract, and shall promptly make payment to all claimants as hereinafter defined for all labor and material used or reasonably required for use in the performance of the Contract, then this obligation shall be void; otherwise it shall remain in full force and effect, subject, however, to the following conditions:

- A. The Surety hereby waives notice of any alteration or extension of the time made by the Guam

 Power Authority provided the same is within the scope of the Contract.
- B. Whenever CONTRACTOR shall be and is declared to be in default under the Contract by the Guam Power Authority, and the Guam Power Authority has performed its Contract obligations, the Surety may promptly remedy the default or shall promptly:
 - 1. Complete the Contract in accordance with its terms and conditions; or
 - Obtain a bid or bids for completing the Contract in accordance with its terms and conditions, and upon determination by the Guam Power Authority and the Surety of the lowest responsive, responsible bidder, arrange for a Contract between such bidder and the Authority, and make available as work progresses (even though there should be a default or a succession of defaults under the Contract or Contracts of completion arranged under this paragraph) sufficient funds to pay the cost of completion less than balance of the Contract price, but not exceeding, including other costs and damages for which the Surety may be liable hereunder, the amount set forth in the first paragraph hereof. The term "balance of the contract price", as used in this paragraph shall mean the total amount payable by the Guam Power

Authority to CONTRACTOR under the Contract and any amendments thereto, less the amount properly paid by the Guam Power Authority to CONTRACTOR. No right of action shall accrue on this bond to or for the use of any person or corporation other than the Guam Power Authority or successors of the Authority.

- C. A claimant is defined as one having a direct contract with the CONTRACTOR, or with a sub-CONTRACTOR of the CONTRACTOR for labor, material, or both, used or reasonably required for use in the performance of the Contract labor and material being construed to include that part of water, gas, power, light, heat, oil, gasoline, telephone service or rental of equipment directly applicable to the Contract.
- D. The above-named CONTRACTOR and Surety hereby jointly and severally agree with the Guam Power Authority that every claimant as herein defined, who has not been paid in full before the expiration of a period of ninety (90) calendar days after the date on which the last of such claimant's work or labor was done or performed, or materials were furnished by such claimant, may sue on this bond for use of such claimant, prosecute the suit to final judgment for such sum or sums as may be justly due claimant, and have execution thereon. The Guam Power Authority shall not be liable for the payment of any costs or expenses of any such suit.
- E. No suit or action shall be commenced hereunder by a claimant:
 - Unless claimant, other than one having a direct contract with the CONTRACTOR,
 shall have given written notice to any two of the following:
 - The CONTRACTOR, the Guam Power Authority, or the Surety above named, within ninety (90) calendar days after such claimant did or performed that last of the work

or labor, or furnished the last of the materials for which said claim is made, stating with substantial accuracy the amount claimed and the name of the party to whom the materials were furnished, or for whom the work or labor was done or performed. Such notice shall be personally served by mailing the same by registered mail or certified mail, postage prepaid, in an envelope addressed to the CONTRACTOR at any place the principal maintains an office or conducts its business.

- After the expiration of one (1) year following the date on which the last of the labor
 was performed or material was supplied by the party bringing suit.
- 3. Other than in a court of competent jurisdiction in and for Guam.
- F. The amount of the payment bond shall be reduced by and to the extent of any payment or payments made in good faith hereunder, inclusive of the payment by Surety of mechanics' liens, which may be filed of record against said improvement, whether or not claim for the amount of such lien be presented under and against this bond.

SIGNED AND SEALED THIS	day of 20
IN THE PRESENCE OF:	
	(Note: If the Principles are Partners, each
	must execute the Bond)
(WITNESS)	(CONTRACTOR) (SEAL)

PAGE 40 OF 42

(TITLE)	
(MAJOR OFFICER OF SURETY)	(MAJOR OFFICER OF SURETY)
(TITLE)	(TITLE)

SCHEDULE A: PRODUCT QUALITY SPECIFICATION

DIESEL FUEL Oil No. 2

Property	ASTM Test Method ^B	Alternate Method ASTM	Unit of Measure	Lin	nits
Flash Point	D93		°C	60	Min
Water & Sediment	D2709		% vol	0.05	Max
Distillation Temp, °C				282	Min
90%, recovered	D86		°C	360	Max
Kinematic Viscosity	D-445		mm ² at 40°C	1.9	Min
				4.1	Max
Total Aromatic Hydrocarbons	IP 391		% mass	15	Min
				35	Max
Polycyclic Aromatic Hydrocarbons	IP 391		% mass	11	Max
Ash	D482		% mass	0.01	Max
Sulfur	D5453	D-7039	ppm (μg/g)	14	Max
Sulfur Mercaptan	D3227		ppm (μg/g)	3	Max
Copper Strip Corrosion Rating					
(3hrs min at 50°C)	D130			No.1	Max
Cetane Index	D 613	D976-80		46	Min
		D 4737			
Micro Carbon Residue	D524	D4530			
on 10% distillation residue		D6371	% mass	0.20	Max
Lubricity, HFRR @ 60°C	D6079		Micron	400	Max
Conductivity	D2624	D4308	pS/m	100	Min
				600	Max
Density @ 15°C	D1298	D4052	Kg/m ³	820	Min
				850	Max
Gravity, API @ 60°F	D1295	D4052		35	Min
				41	Max
Color	D1500		ASTM	2.0	Max
Hydrogen Sulfide in Liquid	IP 570A		Mg/kg	2.0	Max
Strong Acid No.	D974		mg KOH/g	N	IL
Total Acid No.	D974		mg KOH/g	0.20	Max
Stability (Oxidation), 16Hrs	D2274		mg/L	25	Max
Appearance @ ambient temp	Visual			Rep	ort
Haze Rating	D4176		Haze Rating	1	Max
Particulate Matter	D6217		mg/L	10	Max
Filter Blocking Tendency (FBT)	D2068	IP 387		1.35	Max
Fatty Acid Methyl Ester (FAME)	D 7371-14	EN 14078	% vol	0.1	Max
Guaranteed Heating Value (HHV)	D240		MMBTU/bbl	5.70	Min
Static Dissipation Additives (Stadis 450)	Declared		Mg/L	Rep	ort
Lubricity Additive	Declared		Mg/kg	Rep	ort

The Authority may require the supplier to conduct additional test as necessary for plant's performance/efficiency evaluation.

Exhibit B- Historical Consumption

Tenjo Vista	(Actual)	(Actual)	(Actual)	(Actual)
Terijo vista	FY 2016	FY 2017	FY 2018	FY 2019
Gallons	3,474,324	3,328,458	2,990,526	2,086,644

Range						
Min	Max					
2,000,000	3,000,000					



Issues for Decision

Resolution No. 2020-03:

Relative to Authorizing the Management of Guam Power Authority for the second (2nd) and third (3rd) year extension the Contract for the Management, Operation and Maintenance of GPA's Fuel Bulk Storage Facility with IP&E.

What is the project's objective? Is it necessary and urgent?

The first (1st) year extension of the contract with IP&E for the Management, Operation, and Maintenance of the GPA Fuel Bulk Storage Facility under GPA-014-17 is set to expire on September 30, 2020. This contract includes up to three optional one-year extensions.

The objective is to continue and exercise the second (2nd) and third (3rd) year extension of the contract to ensure uninterrupted, reliable operation of the facility for the supply of fuel to the GPA plants.

Where is the location?

GPA Bulk Fuel Storage Facility.

How much will it cost?

The second (2nd) year contract extension is estimated to cost about \$885,108.88 and the third (3rd) year contract extension is estimated to cost about \$911,662.13 for the required services under the contract (Exhibit A).

When will it be completed?

The contract extension shall be for a period of two (2) consecutive years, commencing in October 1, 2020 and will expire in September 30, 2022.

What is its funding source?

The contract fees for the Management, Operation, and Maintenance of the facility will be funded under the fuel budget. Other services will be funded through O&M, and some through CIP if it involves procurement of equipment, construction, modification and others.

The RFP/BID responses:

IP&E Guam LLC has been awarded the contract through a multi-step IFB process.



30

30, 2022.

CONSOLIDATED COMMISSION ON UTILITIES

Guam Power Authority | Guam Waterworks Authority P.O. Box 2977 Hagatna, Guam 96932 | (671)649-3002 | guamccu.org

1 **RESOLUTION NO. 2020-03** 2 **AUTHORIZING THE MANAGEMENT OF THE GUAM POWER AUTHORITY TO PETITION THE PUBLIC UTILITIES** 3 COMMISSION FOR THE EXTENSION OF THE EXISTING CONTRACT FOR THE MANAGEMENT, OPERATION AND 4 MAINTENANCE OF THE GUAM POWER AUTHORITY'S FUEL BULK STORAGE FACILITY 5 WITH ISLA PETROLEUM & ENERGY, LLC. (IP&E) 6 7 WHEREAS, the first (1st) year extension of the contract with IP&E for the Management, Operation, and Maintenance of the GPA Fuel Bulk Storage Facility under GPA-014-17 will expire on September 30, 2020; 8 9 WHEREAS, the contract does include up to three optional one-year extensions; and 10 WHEREAS, it would be in GPA's best interest to have a continuity of this contract to avoid complications 11 that could occur as GPA converts the facility to ULSD for use with the new power plant and for compliance 12 with USEPA requirements; and 13 WHEREAS, GPA negotiated and mutually agreed for the remaining 2 years extension of the existing 14 contract with IP&E commencing in October 1, 2020; and 15 WHEREAS, the total requirement for the second (2nd) year contract extension is estimated to cost 16 \$885,108.88 and the total requirement for the third (3rd) year contract extension is estimated to cost 17 \$911,662.13 (Exhibit A); and 18 WHEREAS, GPA has determined that the 3% annual increase in the contract fee is reasonable; and 19 WHEREAS, the aggregate total cost for the 2-Year base period thru the 3-Year extension period of the contract is about \$4,300,400.01; and 20 21 WHEREAS, GPA is requesting for the approval of the second (2nd) and third (3rd) year extension of the 22 contract with IP&E. 23 24 NOW THEREFORE, BE IT RESOLVED, by the Consolidated Commission on Utilities, subject to the review and approval of the Guam Public Utilities Commission, as follows: 25 26 1. The Guam Power Authority is hereby authorized to execute an agreement with IP&E for the second 27 (2^{nd}) and third (3^{rd}) year extension of the contract for the Management, Operation, and Maintenance 28 of the GPA Fuel Bulk Storage Facility commencing in October 01, 2020 and terminating in September 29

31				
32	2. The General Manage	er of the Guam Power	Authority is hereby authorized an increase	in obligating
33	authority to the ann	ual value of the contra	act over \$750,000.00 and execute such agre	eements and
34	documents necessar	y for a contract extens	ion with IP&E.	
35				
36 37	RESOLVED , that the Ch		nission certifies and the Secretary of the	
38 39	DULY AND REGULARI	Y ADOPTED AND AP	PROVED THIS 28 th DAY OF JANUARY 20	20.
40	Certified by:		Attested by:	
	JOSEPH T. DUENAS Chairperson		MICHAEL T. LIMTIACO Secretary	
41	Consolidated Commission on	Utilities	Consolidated Commission on Uti	lities
42				
43		SECRETARY'S	CERTIFICATE	
44				
45	I, Michael T. Limtiaco,	Secretary for the Cor	nsolidated Commission on Utilities (CCU)), as
46	evidenced by my signature ab	ove do certify as follo	ows: The foregoing is a full, true, and a	ccurate
47	copy of the resolution duly ad	opted at a regular m	eeting of the members of Guam Consoli	dated
48	Commission on Utilities, duly	and legally held at a	place properly noticed and advertised at	which
49	meeting a quorum was preser	nt and the members	who were present voted as follows:	
50				
51	Ayes:			
52				
53	Nays:			
54				
55	Absent:			
56				
57	Abstain:			



CONSOLIDATED COMMISSION ON UTILITIES

Guam Power Authority | Guam Waterworks Authority P.O. Box 2977 Hagatna, Guam 96932 | (671)649-3002 | guamccu.org

EXHIBIT A

GPA-014-17: GPA BULK FUEL FARM MANAGEMENT, OPERATION, AND MAINTENANCE CONTRACT

IP &E Contract Price	2 YEAR BASE PERIOD (MANDATORY)			3-YEAR EXTENSION OPTION						+	2 YEAR BASE 3 YEAR EXTENSION OPTION		
	1st Year	2nd Year	Total		1st Yr Extn		2nd Yr Extn		3rd Yr Extn		Total		Over-all
	Oct2017-Sep2018	Oct2018-Sep2019		_	ct2019-Sep2020	O	ct2020-Sep2021	Oc	t2021-Sep2022			L	
Item 1	\$ 516,560.00	\$ 532,056.80	\$ 1,048,616.80	\$	548,018.50	\$	564,459.06	\$	581,392.83	\$:	1,693,870.39	Ŀ	\$ 2,742,487.19
Item 2	\$ 144,540.00	\$ 148,876.20	\$ 293,416.20	\$	153,342.49	\$	157,942.76	\$	162,681.04	\$	473,966.29	Ŀ	\$ 767,382.49
Item 3	\$ 35,000.00	\$ 36,050.00	\$ 71,050.00	\$	37,131.50	\$	38,245.45	\$	39,392.81	\$	114,769.76		\$ 185,819.76
Item 4	\$ 20,400.00	\$ 21,012.00	\$ 41,412.00	\$	21,642.36	\$	22,291.63	\$	22,960.38	\$	66,894.37	:	\$ 108,306.37
Item 5	\$ 2,500.00	\$ 2,575.00	\$ 5,075.00	\$	2,652.25	\$	2,731.82	\$	2,813.77	\$	8,197.84	_ [:	3 13,272.84
Item 6	\$ 91,000.00	\$ 93,730.00	\$ 184,730.00	\$	96,541.90	\$	99,438.16	\$	102,421.30	\$	298,401.36	_ [:	\$ 483,131.36
TOTAL (Items 1 thru 6)	\$ 810,000.00	\$ 834,300.00	\$ 1,644,300.00	\$	859,329.00	\$	885,108.88	\$	911,662.13	\$	2,656,100.01		\$ 4,300,400.01
Variance vs. Previous year	•	3%			3%		3%		3%		_		
Contract Status	Completed	Completed			In Progress		For Approval		For Approval				

\$ 2,503,629.00 \$ 3,388,737.88 \$ 4,300,400.01 Aggregate Total Cost \$ 810,000.00 \$ 1,644,300.00

Legend: Bid Price Proposal Parameters for Mandatory Items

Remarks	:

Item 1	Management and Administration Fees (Include all expenses for staffing, office maintenance,	Fixed Cost
rteiii 1	expenses for utilities and communications, management fees and administration fees)	
Item 2	Security Contractor	Fixed Cost
Item 3	Spill Response Company Membership Fees	Fixed Cost
Item 4	Insurance Fees (Volume I - 5.41A)	Fixed Cost
Item 5	Inventory - Environmental / Oil Spill Equipment	Fixed Cost
	*Oil Spill Response & Environmental Compliance (OPA 90, SPCC and FRP, etc.)	
Item 6	Operation and Maintenance Budget	Reimbursible Cost



Issues for Decision

Resolution No. 2020-04

Relative to Recognizing and Congratulating GPA's Recent Professional Engineers (PE); and Un Dångkulu Na Si Yu'os Ma'åse' to the Professional Engineers (PE) Who Continue to Mentor and Guide Other Prospective Engineers to Attain Professional Licensure

What is the project's objective and is it necessary and urgent?

GPA requires highly skilled professionals especially in the area of Engineering. GPA Engineers provide professional and technical engineering expertise in planning, designing and managing projects required for the upgrade and maintenance of transmission and distribution lines, substation and generation facilities and for renewable energy production. Engineers communicate effectively, oversee special projects, develop economical solutions to technical problems and improve the reliability of electricity and power grids.

GPA currently has a total of 45 Engineers throughout the organization performing electrical, civil, mechanical, and environmental/regulatory work. Of the 45 Engineers in GPA, 14 Engineers are licensed Professional Engineer (PE). According to the National Society of Professional Engineers, a Professional Engineer is an individual, who has fulfilled education and experience requirements and passed a rigorous exam that, under State licensure laws, permits them to offer engineering services directly to the public.

A Professional Engineer (PE) license matters if you work in the electric power and renewable energy industry. Only a licensed Professional Engineer, may prepare, sign, seal and submit engineering plans and drawings to any public authority for approval, or to seal engineering work for public and private clients. The National Society of Professional Engineers best summarizes the power of the PE designation stating: "Licensure is the mark of a professional. It's a standard recognized by employers and their clients, by governments and by the public as an assurance of dedication, skill and quality." It tells the public that you have mastered the critical elements of your profession.

Within the last 5 years, 3 GPA Engineer employees have achieved the distinct designation of Professional Engineer (P.E.), they include Mr. Louis C. Camacho, P.E., Engineer III with the Distribution Section of Engineering, Mrs. Kristy C. Cuenca, Engineer III with the Substation/Transmission section of Engineering, and Special Projects Engineer, Mrs. Paz A. Tison with SPORD.

There is an additional team of 11 other current professional engineers on staff at GPA who continue to mentor and guide other prospective engineers to attain professional licensure. All of GPA's professional engineers' level of expertise contribute to the progress GPA has made and will continue to make to provide outstanding energy solutions to benefit our ratepayers and island community.

The number of GPA professional engineers is the largest concentration within the Government of Guam and is comparable with the concentration of registered professional engineers employed by the federal government and engineering firms on Guam.



CONSOLIDATED COMMISSION ON UTILITIES

Guam Power Authority | Guam Waterworks Authority P.O. Box 2977 Hagatna, Guam 96932 | (671)649-3002 | guamccu.org

RESOLUTION NO. 2020-04

Recognizing and Congratulating GPA's Recent Professional Engineers (PE); and
Un Dångkulu Na Si Yu'os Ma'åse' to the Professional Engineers (PE) Who Continue to Mentor and Guide
Other Prospective Engineers to Attain Professional Licensure

WHEREAS, GPA requires highly skilled professionals especially in the area of Engineering. GPA Engineers provide professional and technical engineering expertise in planning, designing and managing projects required for the upgrade and maintenance of transmission and distribution lines, substation and generation facilities and for renewable energy production. Engineers communicate effectively, oversee special projects, develop economical solutions to technical problems and improve the reliability of electricity and power grids; and

WHEREAS, GPA currently has a total of **45** Engineers throughout the organization performing electrical, civil, mechanical, and environmental/regulatory work; and

WHEREAS, of the 45 Engineers in GPA, 14 Engineers are licensed Professional Engineer (PE). According to the National Society of Professional Engineers, a Professional Engineer is an individual, who has fulfilled education and experience requirements and passed a rigorous exam that, under State licensure laws, permits them to offer engineering services directly to the public; and

WHEREAS, a Professional Engineer (PE) license matters if you work in the electric power and renewable energy industry; and

whereas, only a licensed Professional Engineer, may prepare, sign, seal and submit engineering plans and drawings to any public authority for approval, or to seal engineering work for public and private clients; and whereas, the National Society of Professional Engineers best summarizes the power of the PE

designation stating: "Licensure is the mark of a professional. It's a standard recognized by employers and their clients, by governments and by the public as an assurance of dedication, skill and quality." It tells the public that you have mastered the critical elements of your profession; and

WHEREAS, more and more with each passing day, government agencies, educational institutions and private industries are requiring that they hire and contract only with licensed professional engineers; and

WHEREAS, within the last 5 years, 3 GPA Engineer employees have achieved the distinct designation of Professional Engineer (P.E.), they include Mr. Louis C. Camacho, P.E., Engineer III with the Distribution Section of Engineering, Mrs. Kristy C. Cuenca, Engineer III with the Substation/Transmission section of Engineering, and Special Projects Engineer, Mrs. Paz A. Tison with SPORD; and

34	WHEREAS, there is an additional to	eam of 11 other current professional engineers on staff at GPA who				
35	continue to mentor and guide other prospective engineers to attain professional licensure; and					
36	WHEREAS, all of GPA's professional engineers' level of expertise contribute to the progress GPA has					
37	made and will continue to make to provid	made and will continue to make to provide outstanding energy solutions to benefit our ratepayers and islan				
38	community; and					
39	WHEREAS, the number of GPA	professional engineers is the largest concentration within the				
40	Government of Guam and is comparable with the concentration of registered professional engineers employ					
41	by the federal government and engineering	g firms on Guam.				
42						
43						
44 45 46	NOW, THEREFORE BE IT RESOLVED BY THE	ECCU, AS THE GOVERNING BODY OF GPA, AS FOLLOWS:				
47	1. Recognizes and extends a sincere	CONGRATULATIONS to the most recent Engineers at GPA, Mr. Louis				
48	C. Camacho, P.E., Engineer III, Mrs. Kristy C. Cuenca, P.E., Engineer III and Mrs. Paz A. Tison, P.E.					
49	Special Projects Engineer for beco	ming a licensed Professional Engineer (PE).				
50						
51	2. Recognizes and extends Un Dångk	ulu Na Si Yu'os Ma'åse' to the licensed Professional Engineers (PE) of				
52	GPA (list attached) who continue to mentor and guide other prospective Engineers to attain Profession					
53	Licensure in service to the people of	of Guam.				
54						
55	RESOLVED, that the Chairman of the	he Commission certifies and the Secretary of the Commission attests				
56	the adoption of this Resolution.					
57						
58	DULY and REGULARY ADOPTED ar	nd APPROVED THIS 28 TH DAY OF JANUARY, 2020.				
59						
60	Certified by:	Attested by:				
61						
62						
63						
64	JOSEPH T. DUENAS	MICHAEL T. LIMTIACO				
65	Chairperson	Secretary				
66	Consolidated Commission on Utilities	Consolidated Commission on Utilities				
67						

69				
70	I, Michael T. Limtiaco, Secretary for the Consolidated Commission on Utilities (CCU), as evidenced by my			
71	signature above do certify as follows:			
72	The foregoing is a full, true, and accurate copy of the resolution duly adopted at a regular meeting of the			
73	members of Guam Consolidated Commission on Utilities, duly and legally held at a place properly noticed and			
74	advertised at which meeting a quorum was present and the members who were present voted as follows:			
75				
76	Ayes:			
77	News			
78 79	Nays:			
80	Absent:			
81 82	Abstain:			
83	Austain.			
84				
85				
86				
87				
88				
89				
90				
91				
92				
93				
94				
95				
96				
97				
98				
99				
100				
101				
102				
103				
104				
105				

106		
107		
108 109		
10)	[] TA 4 (MO 1/MO 1/MO 1/MO 1/MO 1/MO 1/MO 1/MO 1/	
110		